

ADJUSTED ESTIMATES OF CAPITAL EXPENDITURE 2015



ADJUSTED ESTIMATES OF CAPITAL EXPENDITURE



i



PR365/2015

ISBN: 978-0-621-44135-2

Title of Publication : Adjusted Estimates of Capital Expenditure 2015 - Gauteng Provincial Government

TABLE OF CONTENTS

Executive Summary	V
VOTE 4: HEALTH	1
VOTE 5: EDUCATION	29
VOTE 6: SOCIAL DEVELOPMENT	71
VOTE 8: HUMAN SETTLEMENT	87
VOTE 9: ROADS AND TRANSPORT	133
VOTE 11: AGRICULTURE AND RURAL DEVELOPMENT	155
VOTE 12: SPORT, RECREATION, ARTS AND CULTURE	165
VOTE 15: INFRASTRUCTURE DEVELOPMENT	175

Adjusted Estimates of Capital Expenditure

EXECUTIVE SUMMARY

The province assessed the 2015/16 infrastructure portfolios after the second quarter of the financial year to determine whether or not the projects will be deliver as planned by the end of financial year. The province realigned the allocations of projects with the estimated level of performance at financial year-end. Reprioritisation within the projects and portfolios have been effected.

Table 1: Summary of Infrastructure Adjustment by Vote

R′ 000	Main	Adjusted	D	I
K 000	Appropriation	Budget	Decrease	Increase
Health	1,395,720	1,905,399		509,679
Education	2,606,399	2,173,470	(432,929)	
Social Development	160,250	160,250	-	
Human Settlement	5,370,034	5,365,301	(4,733)	
Roads & Transport	2,028,675	2,028,675	-	
Agriculture and Rural Dev.	18,512	18,512	-	
Sport, Recreation, Arts & Culture	245,830	224,883	(20,947)	
Infrastructure Development	253,291	264,407		11,116
Total	12,078,711	12,140,897	(458,609)	520,795

Table 1 above shows that the provincial main appropriation has been slightly adjusted upward by R62.185 million from R12.079 billion to R12.141 billion in the 2015 budget adjustment process. Adjusting the appropriation for the infrastructure has been necessitated by upward adjustments to accommodate roll-overs and changes that have happen since the current budget was tabled to the Legislature at the beginning of the year including movements between voted funds. The Gauteng provincial government fiscal position on infrastructure remains stable and continues to be guided by the principles of responsible fiscal management. The details of adjustments are stated below:

Health: The allocation increases from R1.395 billion to R1.905 billion to enable the payment of unplanned or emergency maintenance works due to the dilapidated state of the existing health facilities in the province. The increased spending rate of emergency maintenance works has constrained the implementation of planned or preventative maintenance.

Education: The allocation decreases from R2.606 billion to R2.173 billion due to delays within the construction of new schools programme, mainly from the long turn-around time on the approval of land and site accessibility on dilapidated mobile schools that are being replaced with brick and mortar building. The plan was to deliver eighteen new schools within a period of eight months.

Human Settlement: The decrease from R5.370 billion to R5.365 billion includes the downward adjustment on the Syferfontein mixed housing development project due delays in getting pre-planning approvals (e.g. land ownership, Environmental Impact Assessment, etc.) for the project.

Sports, Arts, Culture and Recreation: The allocation decreases from R245.830 million to R224.883 million mainly because of delays experienced during the construction phase of the Provincial Archives project.

Infrastructure Development: The allocation increases from R253.291 million to R264.407 million to accommodate the emergency maintenance needs within the Gauteng Provincial Government (GPG) Precinct. GPG Precinct has been characterised by numerous emergency breakdowns due to the inadequate preventative maintenance over the previous financial years.

Adjusted Estimates of Capital Expenditure

VOTE 4

DEPARTMENT OF HEALTH

Infrastructure to be appropriated by Vote

Responsible MEC Administering department

Accounting officer

R1 905 399 000

MEC for Health Department of Health Head of Department

Table 1: Summary of Infrastructure Allocation

	2015/16 Financial year						
Category	Main Appropriation	Adjusted Appropriation	Decrease	Increase			
	R′000	R′000	R′000	R′000			
Maintenance and Repairs	778,147	1,297,242		508,095			
New or Replaced Infrastructure Asset	354,528	290,053	(55,059)	1,584			
Renovations & Rehabilitation	77,282	86,228		8,946			
Upgrade and Additions	185,763	231,876		46,113			
Total	1,395,720	1,905,399	(55,059)	564,738			

1. STRATEGIC OVERVIEW OF INFRASTRUCTURE PROGRAMME

The purpose of this programme of the Gauteng Department of Health (GDOH) is to facilitate the delivery of quality services to the citizens of Gauteng by constructing new service platforms, upgrading and improving the standard of existing facilities, and ensuring optimum and effective utilization of healthcare related facilities. The department also undertakes life cycle management of immovable assets through maintenance of all facilities.

Legislative mandate

The infrastructure delivery programme complies with the requirements laid down in the Public Finance Management Act, No. 1 of 1999 (PFMA) and the Division of Revenue Act (DORA). Further legislation that is specifically applicable to the delivery and maintenance of health infrastructure includes the following:

- Architectural Profession Act 44 of 2000
- Built Environment Profession Act 43 of 2000
- Children's Act, No. 38 of 2005
- Construction Industry Development Board Act 38 of 2000
- Criminal Procedures Act, No. 51 of 1977
- Engineering Profession Act 46 of 2000
- · Government Immovable Asset Management Act, No. 19 of 2009, referred to as GIAMA
- Intergovernmental Relations Framework Act, No. 13 of 2005
- Landscape Architect Profession Act 45 of 2000
- National Building Regulations Standards Act 45 of 1994
- Non-Profit Organisations Act 71 of 1997
- · Occupational Health and Safety Act, No. 85 of 1993
- Probation Service Act, No. 116 of 1991
- Public Service Act, No. 111 of 1994
- Prevention and Treatment of Drug Dependency Act, No. 20 of 1992
- Project and Construction Management Act 48 of 2000
- Property Valuers profession Act 47 of 2000
- Quantity Surveyors Profession Act 43 of 2000
- Skills Development Act 97 of 1998

2. REVIEW OF THE 2015/16 FINANCIAL YEAR

2.1 Success Highlights

In the 2015/16 financial year, successes included:

- Renovation of Mamelodi Blood Bank,
- · Completion of a new perimeter fence around the moth-balled Khayalami Hospital,
- Consultants were appointed for new Lehae Clinic, Dr George Mukhari Hospital new helipad and oncology, new JD Dumani CHC, new Boitumelo Clinic, Khutsong South Clinic, Esangweni CHC and Diepkloof CHC,
- Final works completion was reached for new Bheki Mlangeni Hospital,
- Additional oxygen and vacuum pump points in Neo-natal and maternity wards at CHBH, Carletonville Hospital,
- Pretoria West Chiller upgrade.
- · Retro fitting of energy saving light fittings at health facilities,
- · Replacement of light bulbs to energy efficient lighting at some Facilities to reduce consumption
- The e-maintenance system to log calls and terms contracts in place for 3 years
- In 2015/16, the department was allocated R2 million for EPWP. A total of 128 beneficiaries were employed by GDOH and they were involved in the cleaning of buildings. Stipend paid to beneficiaries was increased from R70 per day in 2014/15 to R120 per day in 2015/16.
- 59 new generators were commissioned at various Health Facilities (clinics, CHC's, Laundries, and Hospitals) to ensure that all facilities are able to operate efficiently during load shedding. The remainder will be complete by the end of the FY.
- Dual fired boilers are being installed and commissioned at Hospitals and connection to gas supply is underway in order to ensure we comply in terms of green technology

2.2 Mid-Year performance of the portfolio

In 2015,16 financial year, a budget of R1.3 billion was allocated to address the health infrastructure needs. Of the allocated budget, R778 million was allocated for maintenance repairs, R354 million for new infrastructure, R185 million for upgrade and additions and R77 million for renovation and rehabilitation. The budget for maintenance has been udjusted upwards to R 1.3 billion this is mainly because of the funding pressure on unplanned maintenance.

Overview per Development Corridor

In the 2015/16 financial year, GDOH requires an additional R510 million to provide functional, useful and well maintained facilities in support of the delivery of health services in Gauteng. The increase is mostly necessitated by a renewed focus on the maintenance of Emergency Medical Services and Forensic Pathology Services facilities. Table 4 below summarises the main and adjusted appropriation per development corridor. The upwards and downwards adjustment per corridor is explained in section 2.3 below.

Table 4: Budget per Development Corridor

	2015/16 Financial year						
Development Corridor	Main Appropriation Adjusted Appropriation		Decrease	Increase			
	R′000	R′000	R′000	R′000			
Central Development	265,573	577,330		311,757			
Eastern Development	264,484	344,882		80,398			
Northern Development	328,464	346,259		17,795			
Southern Development	61,984	127,618		65,634			
Western Development	164,124	209,693		45,569			
Across Various Corridors	311,091	299,617	(11,474)				
Total	1,395,720	1,905,399	(11,474)	521,153			

2.3 Performance per corridor

Central Development Corridor:

In 2015/16 financial year, a budget of R265, million was allocated towards the central development corridor, this has been adjusted upwards to R577 million. The biggest contributor towards this increase is the completion of doctors and nurses residences at Charlotte Maxeke Johannesburg Academic Hospital, Critical repairs at Chris Hani Baragwanath Hospital and maintenance activities.

Table 5: Central Development Corridor

Category	Main Appropriation	Adjusted Appropriation	Decrease	Increase
	R′000	R′000	R′000	R′000
Maintenance and Repairs	135,446	383,006		247,560
New or Replaced Infrastructure Asset	53,529	57 421		3,892
Renovations & Rehabilitation	14,488	33,729		19,241
Upgrade and Additions	62,110	103,174		41,064
Total	265,573	577,330	0	311,757

Eastern Development Corridor:

In 2015/16 financial year, a budget of R264 million was allocated towards the eastern development corridor; this has been adjusted upwards to R345 million. The updwards adjustment is because of the additional maintenance requirement at various hospitals which includes Edenvale, far East Rand, Tembisa and Tambo memorial hospital.

Table 6: Eastern Development Corridor

		2015/16 Financial year					
Category	Main Appropriation	Adjusted Appropriation	Decrease	Increase			
	R′000	R′000	R′000	R′000			
Maintenance and Repairs	71,272	151,723		80,451			
New or Replaced Infrastructure Asset	182,900	171,900	(11,000)				
Renovations & Rehabilitation	4,400	13,800		9,400			
Upgrade and Additions	5,912	7,459		1,547			
Total	264,484	344,882	(11,000)	91,398			

Northern Development Corridor:

In the 2015/16 financial year, a budget of R328 million was allocated towards the northern development corridor, this has been adjusted upwards to R346 million. The upwards adjustment is mainly because of additional maintenance requirement at Jubilee, Kalafong and Steve Biko hospitals.

Table 7: Northern Development Corridor

		2015/16 Financial year							
Category	Main Appropriation	Main Appropriation Adjusted Appropriation		Increase					
	R′000	R′000	R′000	R′000					
Maintenance and Repairs	182,315	263,265		80,950					
New or Replaced Infrastructure Asset	55,042	29,875	(25,167)						
Renovations & Rehabilitation	48,093	33,375	(14,718)						
Upgrade and Additions	43,014	19,744	(23,270)						
Total	328,464	346,259	(63,155)	80,950					

Projects Spanning Across Various Corridor:

In the 2015/16 financial year, a budget of R311 million was allocated towards projects spanning across various development corridors, this has been adjusted downwards to R210 million because of the delays experienced in the rehabilitation of nurses residences.

Table 8: Projects Spanning Across Various Development Corridor

	2015/16 Financial year					
Category	Main Appropriation	Adjusted Appropriation	Decrease	Increase		
	R′000	R′000	R′000	R′000		
Maintenance and Repairs	279,386	293,760		14,374		
New or Replaced Infrastructure Asset	20,657	4,657	(16,000)			
Renovations & Rehabilitation	7,848	1,000	(6,848)			
Upgrade and Additions	3,200	200	(3,000)			
Total	311,091	299,617	(25,848)	14,374		

Western Development Corridor:

In the 2015/16 financial year, a budget of R164 million was allocated towards the western development corridor; this has been adjusted upwards to R210 million. The upwards adjustment is mainly because of the addional funding required for the implementation of Dr Yusuf Dadoo Hospital, Sterkfontein Hospital and the district clinics.

Table 9: Western Development Corridor

	2015/16 Financial year					
Category	Main Appropriation	Adjusted Appropriation	Decrease	Increase		
	R′000	R′000	R′000	R′000		
Maintenance and Repairs	91,480	163,354		71,874		
New or Replaced Infrastructure Asset	26,900	20,500	(6,400)			
Renovations & Rehabilitation	1,205	0	(1,205)			
Upgrade and Additions	44,539	25,839	(18,700)			
Total	164,124	209,693	(26,305)	71,874		

Southern Development Corridor:

In 2015/16 financial year, a budget of R62 million was allocated towards the southern development corridor, this has been adjusted upwards to R128 million. The upwards adjustment is mainly because of the upgrade at Sebokeng Hospital and maintenance activities.

Table 10: Southern Development Corridor

		2015/16 Financial year					
Category	Main Appropriation	Adjusted Appropriation	Decrease	Increase			
	R′000	R′000	R′000	R′000			
Maintenance and Repairs	28,248	42,134		13,886			
New or Replaced Infrastructure Asset	5,500	5,700		200			
Renovations & Rehabilitation	1,248	4,324		3,076			
Upgrade and Additions	26,988	75,460		48,472			
Total	61,984	127,618	0	65,634			

PICTURES
Sebokeng Hospital Main Entrance



Bona Lesedi Nursing College being upgraded



Thelle Mogwerane Staff Residences



No.	Project Classification	Project Name	Project	GIS	GIS	Project	Implementing
			Desription/ type	Co-ordinates	Co-ordinates	Status	Department/
1 No.	 w or Replaced Infrastructure Asset		of structure	(Latitude)	(Longitude)		Agent
1. Nev 4	New or Replaced Infrastructure Asset	Bertha Gxowa Hospital - new 300 bed	New 300 bed hospital	-26.221	28.164		Infrastructure
7	New or Replaced Illinasiroctore Asser	bolina oxowa nospilali new ooo bea	New ooo bea nospilal	20.221	20.104		Development
8	New or Replaced Infrastructure Asset	Management of the Grant	Management of the	-26.205	28.038		Infrastructure
	, , , , , , , , , , , , , , , , , , , ,		grant				Development
4833	New or Replaced Infrastructure Asset	Capacity Building	Capacity Building	To be identified	To be identified	To be identified	Infrastructure
							Development
9	New or Replaced Infrastructure Asset	Natalspruit Hospital - 760 BED	New 760 bed hospital	-26.356	28.224		Infrastructure
							Development
9	New or Replaced Infrastructure Asset	Natalspruit Hospital - 760 BED	New 760 bed hospital	-26.356	28.224		Infrastructure
				0.4054			Development
10	New or Replaced Infrastructure Asset	Natalspruit Hospital - Equipment	Hospital equipment	-26.356	28.224		Infrastructure
10	New or Replaced Infrastructure Asset	Natalanuit Hamital Fauinment	Hespital equipment	-26.356	28.224		Development Infrastructure
10	New of Replaced Hillastructure Asser	Natalspruit Hospital - Equipment	Hospital equipment	-20.330	20.224		Development
11	New or Replaced Infrastructure Asset	Zola Hospital (in Jabulani)	Hospital	-26.248	27.857		Infrastructure
	Now of Replaced Illinosification Asset	Zola Hospital (III Jabolalii)	Поэрна	20.210	27.037		Development
11	New or Replaced Infrastructure Asset	Zola Hospital (in Jabulani)	Hospital	-26.248	27.857		Infrastructure
	'						Development
227	New or Replaced Infrastructure Asset	Boikutsong CDC	CDC	-25.523	28.101		Infrastructure
							Development
229	New or Replaced Infrastructure Asset	Randgate Clinic	Construction of clinic	To be identified	To be identified		Infrastructure
							Development
429	New or Replaced Infrastructure Asset	Natalspruit Hospital - Staff residences	Construction of staff	-26.356	28.224		Infrastructure
400		D . 500 H	residences	0/ 1/5	00.400		Development
433	New or Replaced Infrastructure Asset	Daveyton FPS Mortuary - new build	New mortuary	-26.145	28.422		Infrastructure Development
444	New or Replaced Infrastructure Asset	Johannesburg FPS Mortuary	New mortuary	-26.206	28.041		Infrastructure
777	New of Replaced Illitasifociole Asset	Johannesburg 11 5 Mortuary	New mondary	20.200	20.041		Development
445	New or Replaced Infrastructure Asset	Bronkhorstspruit FPS Mortuary	New mortuary	-25.809	28.745		Infrastructure
	'	,	,				Development
503	New or Replaced Infrastructure Asset	Finetown Clinic - new build	New build	-26.416	27.865		Infrastructure
							Development
557	New or Replaced Infrastructure Asset	Soshanguve Block JJ Clinic (NHI) P2	New clinic	-25.523	28.101		Infrastructure
							Development
687	New or Replaced Infrastructure Asset	Medical Supply Depot - New	New medical supply	-26.186	28.019		Infrastructure
710	N D I III	C . (C: (V . D	depot	07.005	00.040		Development
719	New or Replaced Infrastructure Asset	Securing of Sites for Various Projects	Securing of sites	-26.205	28.040		Infrastructure Development
739	New or Replaced Infrastructure Asset	Natalspruit Hospital - OD and QA	Hospital OD and QA	-26.356	28.224		Infrastructure
707	New of Replaced Illitasifociole Asset	Naturspron Hospital Ob and QA	Hospital OD and QA	20.000	20.224		Development
741	New or Replaced Infrastructure Asset	New Kekana Gardens Clinic (NHI) P2	New clinic	-25.412	28.267		Infrastructure
	, , , , , , , , , , , , , , , , , , , ,						Development
742	New or Replaced Infrastructure Asset	New Inner City CHC (NHI) P1	New clinic	-25.755	28.209		Infrastructure
							Development
746	New or Replaced Infrastructure Asset	New Kanana Clinic (NHI) P1	New clinic	-25.412	28.267		Infrastructure
							Development
747	New or Replaced Infrastructure Asset	New Dewagendrift Clinic (NHI) P2	New clinic	-25.671	28.524		Infrastructure
750	N D L LICE	N D I I W d St to	N P	05 770	00.054		Development
750	New or Replaced Infrastructure Asset	New Bophelong (Northern District 3)	New clinic	-25.772	28.054		Infrastructure
021	Now or Poplaced Infrastructure A+	Clinic (NHI) P3	OD and OA	24 240	27 057		Development
821	New or Replaced Infrastructure Asset	New Zola / Jabulani Hospital - OD and QA	OD and QA	-26.248	27.857		Infrastructure Development
412	New or Replaced Infrastructure Asset	Jubilee Hospital - Revitalization	Revitilization of the	-25.376	28.255		Infrastructure
114	Them of Replaced Illitustraciate Asset	Joonioo Hoophul Rovilulizulloll	hospital	23.070	20.233		Development
413	New or Replaced Infrastructure Asset	Dr Yusuf Dadoo Hospital - Revitalization	Revitilization of the	-26.100	27.784		Infrastructure
			hospital				Development

Total Projects Cost	Project Start date	Projected	Development	Source of Funding (Equitable	Budget	2015/16 Financial Year		
		Completion date	Corridor	Share/Grant)	Programme number	Main Apprpriation	Adjusted Appropriation	
489,000	9/1/2007	7/31/2011	Eastern	Health Facility Revitalisation Grant	Programme 8	9,519	9,519	
20,000	N/A	N/A	Central	Health Facility Revitalisation Grant	Programme 8	6,565	6,565	
	N/A	N/A	Central	Health Facility Revitalisation Grant	Programme 8		1,584	
1,706,060	11/1/2006	6/20/2014	Eastern	Health Facility Revitalisation Grant	Programme 8	27,792	27,792	
1,706,060	11/1/2006	6/20/2014	Eastern	Equitable Shares	Programme 8	-	10,000	
196,000	4/1/2012	3/31/2015	Eastern	Health Facility Revitalisation Grant	Programme 8	10,000	10,000	
196,000	4/1/2012	3/31/2015	Eastern	Equitable Shares	Programme 8		1,000	
794,942	3/20/2009	10/25/2013	Central	Health Facility Revitalisation Grant	Programme 8	20,089	20,089	
794,942	3/20/2009	10/25/2013	Central	Equitable Shares	Programme 8	-	8,000	
52,495	N/A	N/A	Central	Equitable Shares	Programme 8	2,000	4,260	
29,512	N/A	N/A	Western	Health Facility Revitalisation Grant	Programme 8	25,000	10,000	
266,000	N/A	N/A	Eastern	Health Facility Revitalisation Grant	Programme 8	120,000	120,000	
89,656	N/A	N/A	Eastern	Equitable Shares	Programme 8	20,318	318	
100,000	N/A	N/A	Central	Equitable Shares	Programme 8	5,000	11,948	
47,716	N/A	N/A	Northern	Equitable Shares	Programme 8	1,000	5,140	
28,000	N/A	N/A	Central	Health Facility Revitalisation Grant	Programme 8	5,104	2,104	
28,000	N/A	N/A	Northern	Equitable Shares	Programme 8	3,800	100	
361,000	N/A	N/A	Central	Equitable Shares	Programme 8	500	500	
2,000	N/A	N/A	Gauteng	Equitable Shares	Programme 8	657	657	
7,149	N/A	N/A	Eastern	Health Facility Revitalisation Grant	Programme 8	1,371	1,371	
43,286	N/A	N/A	Northern	Equitable Shares	Programme 8	14,542	4,542	
41,000	N/A	N/A	Northern	Equitable Shares	Programme 8	1,000	50	
41,142	N/A	N/A	Northern	Equitable Shares	Programme 8	5,000	9,900	
41,142	N/A	N/A	Northern	Equitable Shares	Programme 8	14,500	4,500	
28,000	N/A	N/A	Northern	Equitable Shares	Programme 8	3,000	3,000	
9,436	N/A	N/A	Central	Health Facility Revitalisation Grant	Programme 8	1,371	1,371	
	N/A	N/A	Northern	Health Facility Revitalisation Grant	Programme 8	1,000	1,000	
	N/A	N/A	Western	Health Facility Revitalisation Grant	Programme 8	1,000	1,000	

No.	Project Classification Project Name		Project	GIS	GIS	Project	Implementing
110.	1 Toject Clussification	1 Toject Rume	Desription/ type	Co-ordinates	Co-ordinates	Status	Department/
			of structure	(Latitude)	(Longitude)		Agent
413	New or Replaced Infrastructure Asset	Dr Yusuf Dadoo Hospital - Revitalization	Revitilization of the	-26.100	27.784		Infrastructure
		·	hospital				Development
414	New or Replaced Infrastructure Asset	Tambo Hospital - Revitalization	Revitilization of the	-26.219	28.245		Infrastructure
			hospital				Development
415	New or Replaced Infrastructure Asset	Kalafong Hospital - Revitalization	Revitilization of the	-25.763	28.090		Infrastructure
			hospital				Development
416	New or Replaced Infrastructure Asset	Sebokeng Hospital - Revitalization	Revitilization of the	-26.607	27.847		Infrastructure
			hospital				Development
4699	New or Replaced Infrastructure Asset	Nizamiye (Midrand) Clinic	Clinic	-26.015	28.129		Infrastructure
							Development
4709	New or Replaced Infrastructure Asset	Westrand Gen & Water Tank	Gen & Water Tank	To be identified	To be identified	To be identified	Infrastructure
							Development
4711	New or Replaced Infrastructure Asset	Pretoria West Hospital - Lifts	Lifts replacement	-25.737	28.140		Infrastructure
4710		111 1 111 5 116	lof. I .	0/105	07.000		Development
4712	New or Replaced Infrastructure Asset	Helen Joseph Hospital - Lifts	Lifts replacement	-26.185	27.989		Infrastructure
4718	Now or Donlard Infrastructure Accet	l lehae clinic	Clinic	-26.353	27.887		Development Infrastructure
4/10	New or Replaced Infrastructure Asset	lende clinic	Clinic	-20.333	27.007		Development
4723	New or Replaced Infrastructure Asset	Kalafong hospital	Hospital	-25.763	28.090		Infrastructure
47 23	New of Replaced Illitusfiocidie Asset	Kulurony nospilui	Hospilai	-23.703	20.070		Development
4725	New or Replaced Infrastructure Asset	Dr Yusuf Dadoo hospital	Hospital	-26.100	27.784		Infrastructure
7/ 23	New of Replaced Illitus fociore Asset	Di Tosoi Dudoo Hospitul	Позрни	20.100	27.704		Development
4727	New or Replaced Infrastructure Asset	Jubilee Gateway Clinic	Clinic	-25.376	28.255		Infrastructure
17 27	now of Replaced Illiability is a resident of the second of	Jobiles editively clinic	Cinic	23.070	20.233		Development
4729	New or Replaced Infrastructure Asset	Edenvale: 2 new wards, new linen bank,	2 new wards, new linen	-26.130	28.129		Infrastructure
	· · · · · · · · · · · · · · · · · · ·	upgrade CCTV system	bank, upgrade CCTV				Development
		10	system				
4730	New or Replaced Infrastructure Asset	Lebone college: Health council upgrades	Health council upgrades	-25.740	28.203		Infrastructure
	,						Development
4731	New or Replaced Infrastructure Asset	Ann Latsky: New admin building,	New admin buidling,	-26.187	27.989		Infrastructure
		parking area	parking area				Development
4732	New or Replaced Infrastructure Asset	Carltonville hospital: Renovations	Renovations	-26.347	27.394		Infrastructure
							Development
4733	New or Replaced Infrastructure Asset	South rand: CCTV cameras	CCTV cameras	-26.253	28.062		Infrastructure
							Development
4735	New or Replaced Infrastructure Asset	Dr George Mukhari: Helipad, new	Helipad, new oncology	-25.618	28.011		Infrastructure
		oncology					Development
4736	New or Replaced Infrastructure Asset	Pretoria West hospital: Hall and archives	Hall and archives	-25.737	28.140		Infrastructure
4707				0/155	00.007		Development
4737	New or Replaced Infrastructure Asset	Louis Botha hospitaal: repair and	Repair and renovate (-26.155	28.086		Infrastructure
4700	N 5 1 11 C A .	renovate (Orchard Clinic)	Orchard Clinic)	05.7/0	00.170	F 440	Development
4738	New or Replaced Infrastructure Asset	weskoppies hospital: Stormwater drainage, repairs and renovations	Stormwater drainage,	-25.763	28.163	Feasibility	Infrastructure Development
4738	New or Replaced Infrastructure Asset	Zola clinic: replace prefab with structure	repairs and renovations Replace prefeb with	-26.244	27.831	Construction	Infrastructure
47 30	New of Replaced Illitusfiocide Asset	Zoid clinic, replace pretab with structure	structure	-20.244	27.001	1% - 25%	Development
4739	New or Replaced Infrastructure Asset	Chiawello clinic: replace prefab with	Replace prefeb with	-26.280	27.868	1/0-23/0	Infrastructure
4707	now of Replaced Illitusification Asset	structure	structure	20.200	27.000		Development
4740	New or Replaced Infrastructure Asset	Johannesburg Health District ; Stretford	Stredford medico legal	-26.459	27.860		Infrastructure
17 10	now of Replaced Illiability of 15501	medico legal	Shouldra modico logal	20.137	27.000		Development
4741	New or Replaced Infrastructure Asset	Dunswart laundry	Laundry	-26.205	28.281		Infrastructure
							Development
4742	New or Replaced Infrastructure Asset	Tambo memorial small works-electrical,	Electrical, Mechanical	-26.219	28.245		Infrastructure
=	,	mechanical, building	and Building small				Development
			works				.
4751	New or Replaced Infrastructure Asset	Diepsloot CHC	СНС	-25.940	28.013		Infrastructure
							Development
4752	New or Replaced Infrastructure Asset	Braamfisherville CHC	СНС	-26.194	27.857		Infrastructure
							Development

Total Projects Cost	Project Start date	Projected	Development	Source of Funding (Equitable	Budget	2015/16 Financial Year	
		Completion	Corridor	Share/Grant)	Programme	Main	Adjusted
		date	ļ.,,	5 . 11 01	number	Apprpriation	Appropriation
	N/A	N/A	Western	Equitable Shares	Programme 8	-	9,000
	N/A	N/A	Eastern	Health Facility Revitalisation Grant	Programme 8	1,000	100
	N/A	N/A	Northern	Health Facility Revitalisation Grant	Programme 8	1,000	100
	N/A	N/A	Southern	Health Facility Revitalisation Grant	Programme 8	1,000	100
	N/A	N/A	Central	Equitable Shares	Programme 8	1,200	100
	N/A	N/A	Gauteng	Equitable Shares	Programme 8	20,000	4,000
	N/A	N/A	Northern	Equitable Shares	Programme 8	6,000	-
	N/A	N/A	Central	Equitable Shares	Programme 8	8,000	-
	N/A	N/A	Central	Equitable Shares	Programme 8	200	100
1,000	N/A	N/A	Northern	Equitable Shares	Programme 8	-	
1,000	N/A	N/A	Western	Equitable Shares	Programme 8	-	
	N/A	N/A	Northern	Equitable Shares	Programme 8	-	143
	N/A	N/A	Eastern	Equitable Shares	Programme 8	1,000	1,000
	N/A	N/A	Northern	Equitable Shares	Programme 8	1,000	1,000
	N/A	N/A	Central	Equitable Shares	Programme 8	1,000	-
	N/A	N/A	Western	Equitable Shares	Programme 8	100	100
	N/A	N/A	Central	Equitable Shares	Programme 8	1,000	-
	N/A	N/A	Northern	Equitable Shares	Programme 8	1,000	100
	N/A	N/A	Northern	Equitable Shares	Programme 8	1,000	100
	N/A	N/A	Central	Equitable Shares	Programme 8	100	-
	N/A	N/A	Northern	Equitable Shares	Programme 8	1,000	100
	N/A	N/A	Central	Equitable Shares	Programme 8	100	100
	N/A	N/A	Central	Equitable Shares	Programme 8	100	100
	N/A	N/A	Central	Equitable Shares	Programme 8	100	-
	N/A	N/A	Eastern	Equitable Shares	Programme 8	100	-
	N/A	N/A	Eastern	Equitable Shares	Programme 8	100	100
	N/A	N/A	Central	Equitable Shares	Programme 8	200	100
	N/A	N/A	Central	Equitable Shares	Programme 8	200	100

No.	Project Classification	Project Name	Project	GIS	GIS	Project	Implementing
			Desription/ type	Co-ordinates	Co-ordinates	Status	Department/
			of structure	(Latitude)	(Longitude)		Agent
4753	New or Replaced Infrastructure Asset	Randfontein (Mohlakeng) CHC	СНС	-26.222	27.694		Infrastructure
			ah.	00	07.500		Development
4754	New or Replaced Infrastructure Asset	Kokosi Clinic	Clinic	-26.491	27.502		Infrastructure
4755	No. of Deleville Control of Acces	M Town Coult End Chair	Cit :	07.001	07.010		Development
4755	New or Replaced Infrastructure Asset	Khutsong South Ext2 Clinic	Clinic	-26.331	27.318		Infrastructure Development
4756	New or Replaced Infrastructure Asset	Mayibuye clinic	Clinic	-26.110	28.084		Infrastructure
47 30	New of Replaced Illitustroctore Asset	Mayiboye cillic	Cillic	20.110	20.004		Development
4757	New or Replaced Infrastructure Asset	Greenspark Clinic	Clinic	-26.496	27.513		Infrastructure
							Development
4758	New or Replaced Infrastructure Asset	New Daveyton Hospital	New Hospital	-26.145	28.422		Infrastructure
		, ,					Development
4759	New or Replaced Infrastructure Asset	Esangweni CHC	СНС	-26.022	28.201		Infrastructure
							Development
4760	New or Replaced Infrastructure Asset	Kwa-Thema CHC	CHC	-26.294	28.391		Infrastructure
							Development
4761	New or Replaced Infrastructure Asset	Daveyton main clinic	Clinic	-26.159	28.404		Infrastructure
							Development
4762	New or Replaced Infrastructure Asset	J Dumani CHC	CHC	-26.108	28.332		Infrastructure
47/0	M D. J H. C. L L. A L	DI III. AA CUC	Ch.:	0/ 100	00.404		Development
4763	New or Replaced Infrastructure Asset	Phillip Moyo CHC	Clinic	-26.120	28.484		Infrastructure Development
4764	New or Replaced Infrastructure Asset	North Mead clinic	CHC	-26.160	28.313		Infrastructure
47 04	New of Replaced Hillustracione Asset	Notiff Meda cillic	CIIC	-20.100	20.313		Development
4765	New or Replaced Infrastructure Asset	Eldorado CHC	Clinic	-26.297	27.908		Infrastructure
17 03	Trow or replaced illinasirectore risser	Eldorddo Circ	Cilific	20.277	27.700		Development
4766	New or Replaced Infrastructure Asset	Orang Farm Ext7 clinic	Clinc	-26.489	27.869		Infrastructure
	'						Development
4768	New or Replaced Infrastructure Asset	Wildebeesfontein (Orange Farm) clinic	Clinic	-26.459	27.860	Construction	Infrastructure
						1% - 25%	Development
4770	New or Replaced Infrastructure Asset	New Magagula clinic	Clinic	-26.426	28.193		Infrastructure
							Development
4771	New or Replaced Infrastructure Asset	Sebokeng Zone 17 clinic	Clinic	-26.577	27.841		Infrastructure
							Development
4772	New or Replaced Infrastructure Asset	Evaton West clinic	Clinic	-26.519	27.822		Infrastructure
4770	No. of Delevill Control of Asset	not be refere	Cit :	07.700	07 770		Development Infrastructure
4773	New or Replaced Infrastructure Asset	Bophelong Ext clinic	Clinic	-26.693	27.778		Development
4774	New or Replaced Infrastructure Asset	 Vischkuil Clinic	Clinic	-26.285	28.589	Construction	Infrastructure
7//7	New of Replaced Illitusifociole Asset	VISCINOII CIIIIC	Cillic	20.203	20.307	1% - 25%	Development
4795	New or Replaced Infrastructure Asset	Boitumelo clinic	Clinic	-26.562	27.822	170 2370	Infrastructure
							Development
4796	New or Replaced Infrastructure Asset	Heidelberg hospital	Hospital	-26.504	28.351		Infrastructure
							Development
4798	New or Replaced Infrastructure Asset	Acquisition of hospital in Bronkhorstspruit	New Hospital	-25.808	28.708		Infrastructure
		area					Development
	or New or Replaced Infrastructure	Asset					
	grading and Additions	L			I	1	T
18	Upgrading and Additions	Chris Hani Baragwanath Hospital -	Additional oxygen and	-26.262	27.941		Infrastructure
07	III le LA Libe	Additional oxygen and vacuum points	vacuum points	0/170	07.005		Development
26	Upgrading and Additions	Leratong Hospital - Additional oxygen	Additional oxygen and	-26.172	27.805		Infrastructure
QΠ	Upgrading and Additions	and vacuum points Pholosong Hospital - Additional oxygen	vacuum points Additional oxygen and	-26.339	28.377		Development Infrastructure
30	opyruuing unu Auumons	and vacuum pump points	vacuum pump points	20.007	20.0//		Development
38	Upgrading and Additions	Tembisa Hospital - Blood Bank	Blood bank upgrade	-25.966	28.233		Infrastructure
UU	Oppouring and Additions	Tombou noophul Dioou Dulk	2,000 paris obdiane	23.700	20.200		Development
43	Upgrading and Additions	Discoverers CHC Conversion to District	Conversion to District	-26.167	27.894		Infrastructure
-	10 0	Hospital	Hpospital				Development
				•			

Total Projects Cost	Project Start date	Projected	Development	Source of Funding (Equitable	Budget	2015/16 Fina	
		Completion date	Corridor	Share/Grant)	Programme number	Main Apprpriation	Adjusted Appropriation
	N/A	N/A	Western	Equitable Shares	Programme 8	200	100
	N/A	N/A	Western	Equitable Shares	Programme 8	200	100
	N/A	N/A	Western	Equitable Shares	Programme 8	200	100
	N/A	N/A	Central	Equitable Shares	Programme 8	200	100
	N/A	N/A	Western	Equitable Shares	Programme 8	200	100
	N/A	N/A	Eastern	Equitable Shares	Programme 8	1,000	1,000
	N/A	N/A	Eastern	Equitable Shares	Programme 8	100	100
	N/A	N/A	Eastern	Equitable Shares	Programme 8	100	100
	N/A	N/A	Eastern	Equitable Shares	Programme 8	100	100
	N/A	N/A	Eastern	Equitable Shares	Programme 8	100	100
	N/A	N/A	Eastern	Equitable Shares	Programme 8	100	100
	N/A	N/A	Eastern	Equitable Shares	Programme 8	100	100
	N/A	N/A	Central	Equitable Shares	Programme 8	100	100
	N/A	N/A	Central	Equitable Shares	Programme 8	200	100
	N/A	N/A	Central	Equitable Shares	Programme 8	200	100
	N/A	N/A	Eastern	Equitable Shares	Programme 8	100	100
	N/A	N/A	Southern	Equitable Shares	Programme 8	200	100
	N/A	N/A	Southern	Equitable Shares	Programme 8	200	100
	N/A	N/A	Southern	Equitable Shares	Programme 8	200	100
	N/A	N/A	Southern	Equitable Shares	Programme 8	200	100
	N/A	N/A	Southern	Equitable Shares	Programme 8	1,500	5,000
	N/A	N/A	Southern	Equitable Shares	Programme 8	2,200	200
	N/A	N/A	Northern	Equitable Shares	Programme 8	200	100
						354,528	301,053
2,899	3/28/2014	12/31/2014	Central	Health Facility Revitalisation Grant	Programme 8	190	190
2,262	10/30/2012	11/30/2014	Western	Equitable Shares	Programme 8	500	100
1,537	10/22/2012	2/4/2015	Eastern	Equitable Shares	Programme 8	432	100
1,834	9/12/2013	10/31/2014	Eastern	Equitable Shares	Programme 8	918	918
300,000	N/A	N/A	Central	Equitable Shares	Programme 8	2,800	10,177

No.	Project Classification	Project Name	Project	GIS	GIS	Project	Implementing
	Tropus diagonitation	Trojoti italiio	Desription/ type	Co-ordinates	Co-ordinates	Status	Department/
			of structure	(Latitude)	(Longitude)		Agent
49	Upgrading and Additions	Lenasia South CHC Conversion to District	Conversion to District	-26.378	27.847		Infrastructure
	10 0	Hospital	Hpospital				Development
51	Upgrading and Additions	Pretoria West Hospital - Upgrading of	Upgrading of Chiller	-25.737	28.140		Infrastructure
		Chiller Plant	Plant				Development
53	Upgrading and Additions	Carletonville Hospital - Additional oxygen	Additional oxygen and	-26.347	27.394		Infrastructure
		and vacuum points	vacuum points				Development
56	Upgrading and Additions	Sebokeng Hospital - completion of	completion of works	-26.668	27.848		Infrastructure
		works only	only				Development
56	Upgrading and Additions	Sebokeng Hospital - completion of	completion of works	-26.668	27.848		Infrastructure
		works only	only				Development
4820	Upgrading and Additions	Steve Biko Academy Hospital - widening	widening of the access	-25.729	28.203	Feasibility	Infrastructure
		of the access road	road				Development
58	Upgrading and Additions	Steve Biko Academic Hospital - Oncology	Oncology - Renovations	-25.729	28.203		Infrastructure
		- Renovations		0,100	07.070		Development
71	Upgrading and Additions	Rahima Moosa Mother and Child	Additional oxygen and	-26.189	27.973		Infrastructure
		Hospital - Additional oxygen and vacuum	vacuum points				Development
74	Upgrading and Additions	points S G Lourens Nursing College	Upgrading of the	-25.737	28.198		Infrastructure
/4	Opyruunig unu Auumons	3 o coolens moising conege	college	-23./3/	20.170		Development
75	Upgrading and Additions	Sterkfontein Hospital - Psychiatric -	Upgrading of Ward 16	-26.057	27.748		Infrastructure
13	opgrading and Additions	Upgrading of Ward 16	opgiduling of Ward 10	20.037	27.740		Development
222	Upgrading and Additions	Sizwe Hospital - NEW MDR/XDR-TB	New MDR/ XDR-TB	-26.138	28.125		Infrastructure
LLL	opgrading and Additions	wards	wards	20.100	20.123		Development
224	Upgrading and Additions	Northern Rehabilitation Centre -	Renovations and	-26.036	28.254		Infrastructure
	opgrading and radinons	Renovations and upgrading of facility	upgrading of facility	20.000	20.23		Development
230	Upgrading and Additions	Weskoppies Hospital - Street Lighting	Street Lighting	-26.257	27.828		Infrastructure
							Development
248	Upgrading and Additions	Bonalesedi Nursing College	Upgrading of the	-26.174	27.804		Infrastructure
			college				Development
249	Upgrading and Additions	Garankuwa Nursing College	Upgrading of the	-25.588	28.007		Infrastructure
			college				Development
421	Upgrading and Additions	Kagiso CHC - Conversion of SAPS	Conversion of SAPS	-26.163	27.787		Infrastructure
		Building	building				Development
427	Upgrading and Additions	Sebokeng Hospital - upgrades to staff	Upgrades to staff	-26.607	27.847		Infrastructure
		residences	residences				Development
451	Upgrading and Additions	Far East Rand Hospital - Upgrade Wards	Upgrade Wards 4 & 8	-26.236	28.405		Infrastructure
		4 & 8					Development
458	Upgrading and Additions	Khayalami Hospital - Complete	Complete refurbishment	-26.060	28.232		Infrastructure
505	II le LAThe	Refurbishment (in Kempton Park)	(in Kempton Park)	05 (00	00.500		Development
535	Upgrading and Additions	Refilwe Clinic - extension to CHC	Clinic extension to CHC	-25.688	28.539		Infrastructure
E9/	Unavading and Additions	(NHI) P1 K. T. Motubatse Clinic extension to CHC	(NHI) P1 Clinic extension to CHC	-25.517	28.088		Development Infrastructure
536	Upgrading and Additions	(NHI) P1	(NHI) P1	-25.517	20.000		Development
584	Upgrading and Additions	Mandisa Shiceka Clinic - Convert to CDC	Convert to CDC	-25.409	28.282		Infrastructure
J04	opgrading and Additions	(NHI) P3	(NHI) P3	23.407	20.202		Development
586	Upgrading and Additions	Lillian Ngoyi - Construct new District	Construction of new	-26.260	27.943		Infrastructure
300	opgrading and Additions	Hospital	District Hospital	20.200	27.710		Development
586	Upgrading and Additions	Lillian Ngoyi - Construct new District	Construction of new	-26.260	27.943		Infrastructure
		Hospital	District Hospital				Development
683	Upgrading and Additions	Rayton Clinic - Additional Consulting	Additional Consulting	-25.739	28.532		Infrastructure
		Rooms (NHI) P3	Rooms (NHI) P3				Development
686	Upgrading and Additions	Ekangala - Additional Consulting Rooms	Additional Consulting	-25.679	28.736		Infrastructure
		(NHI) P3	Rooms (NHI) P3				Development
692	Upgrading and Additions	Temba CHC - Extensions (NHI) P1	Extensions (NHI) P1	-25.377	28.279		Infrastructure
							Development
717	Upgrading and Additions	Lebone College of Emergency Care-	Conversion of old	-25.740	28.203		Infrastructure
		Conversion of old maternity hospital into	maternity hospital into				Development
		an EMS training Facility	an EMS training Facility				

Total Projects Cost	Project Start date	Projected	Development	Source of Funding (Equitable	Budget	2015/16 Finar	icial Year
		Completion	Corridor	Share/Grant)	Programme	Main	Adjusted
110,000	N/A	date N/A	Central	Equitable Shares	number Programme 8	Apprpriation 6,000	Appropriation 2,500
6,931	10/12/2012	11/30/2014	Northern	Equitable Shares	Programme 8	406	406
2,388	10/30/2012	7/31/2014	Western	Equitable Shares	Programme 8	1,018	118
120,382	11/11/2013	12/12/2015	Southern	Health Facility Revitalisation Grant	Programme 8	26,260	26,260
120,382	11/11/2013	12/12/2015	Southern	Equitable Shares	Programme 8	-	49,000
	N/A	N/A	Northern	Equitable Shares	Programme 8	1,000	-
81,604			Northern	Equitable Shares	Programme 8	337	-
1,619	10/10/2012	3/31/2013	Central	Equitable Shares	Programme 8	600	-
81,604	N/A	N/A	Northern	Equitable Shares	Programme 8	6,000	-
18,180	1/17/2014	6/30/2015	Western	Equitable Shares	Programme 8	3,631	6,131
50,335	2/28/2008	8/22/2014	Central	Health Facility Revitalisation Grant	Programme 8	1,200	887
75,122	N/A	N/A	Northern	Equitable Shares	Programme 8	5,000	1,500
11,034	6/28/2013	11/30/2014	Northern	Health Facility Revitalisation Grant	Programme 8	725	725
39,198	9/4/2014	3/11/2015	Western	Equitable Shares	Programme 8	39,390	19,390
64,000	N/A	N/A	Northern	Equitable Shares	Programme 8	5,000	5,000
40,000	N/A	N/A	Central	Equitable Shares	Programme 8	500	100
10,000	4/12/2013	11/28/2014	Southern	Health Facility Revitalisation Grant	Programme 8	328	-
31,625	4/22/2013	5/8/2015	Eastern	Equitable Shares	Programme 8	2,077	4,356
401,000	N/A	N/A	Eastern	Health Facility Revitalisation Grant	Programme 8	1,000	1,000
46,958	N/A	N/A	Northern	Equitable Shares	Programme 8	5,500	100
15,396	N/A	N/A	Northern	Equitable Shares	Programme 8	5,500	100
23,749	N/A	N/A	Northern	Equitable Shares	Programme 8	3,000	3,000
400,100	N/A	N/A	Central	Health Facility Revitalisation Grant	Programme 8	1,000	1,000
400,100	N/A	N/A	Central	Equitable Shares	Programme 8	-	15,000
2,500	N/A	N/A	Northern	Equitable Shares	Programme 8	-	245
40,466	N/A	N/A	Northern	Equitable Shares	Programme 8	2,052	100
75,425	N/A	N/A	Northern	Equitable Shares	Programme 8	2,500	4,900
22,300	11/23/2007	3/31/2015	Northern	Equitable Shares	Programme 8	499	323

No.	Project Classification	Project Name	Project	GIS	GIS	Project	Implementing
			Desription/ type	Co-ordinates	Co-ordinates	Status	Department/
			of structure	(Latitude)	(Longitude)		Agent
721	Upgrading and Additions	Bertha Gxowa Hospital - Additional Works	Additional Works	-26.220	28.164		Infrastructure Development
729	Upgrading and Additions	Special Projects Directorate - Capital	Special projects- Capital	-26.205	28.040		Infrastructure Development
737	Upgrading and Additions	Magagula Heights Clinic Park-homes	Parkhomes	-26.424	28.191		Infrastructure
744	Upgrading and Additions	New Eersterus Clinic extension (NHI) P2	Clinic extension	-25.717	28.308		Development Infrastructure
797	Upgrading and Additions	Pretoria North Clinic - Additional	(NHI) P2 Additional consulting	-25.667	28.169		Development Infrastructure
4836	Upgrading and Additions	consulting rooms (NHI) P3 Tshepiso Clinic - Upgrade	rooms (NHI) P3 Upgrading of the clinic	-26.671	27.869	Feasibility	Development Infrastructure
4747	Upgrading and Additions	Mamelodi Hospital - Blood Bank	Blood bank upgrade	-25.698	28.144		Development Infrastructure
4767	Upgrading and Additions	Hillbrow District Hospital	Upgrading of the	-26.194	28.046		Development Infrastructure
		Moroka Clinic	hospital	-26.263	27.874		Development Infrastructure
4769	Upgrading and Additions		Upgrading of the clinic				Development
4775	Upgrading and Additions	Heldenkuhn Clinic	Upgrading of the clinic	-26.529	27.837		Infrastructure Development
4776	Upgrading and Additions	Usizolwethu clinic	Upgrading of the clinic	-26.683	28.206	Feasibility	Infrastructure Development
4799	Upgrading and Additions	Diepkloof FPS	Upgrading of the mortuary	-26.242	27.948		Infrastructure Development
4800	Upgrading and Additions	New natalspruit hospital	Upgrading of the hospital	-26.356	28.224		Infrastructure Development
4818	Upgrading and Additions	Edenvale Hospital - Upgrade	Upgrading of the	-26.130	28.129	To be identified	Infrastructure Development
4819	Upgrading and Additions	Leratong Nurses Res - Upgrade	Upgrading of nurses residence	-26.172	27.805	To be identified	Infrastructure Development
4801	Upgrading and Additions	Diverse security installations	Diverse security instalations	-26.204	28.047		Infrastructure Development
4802	Upgrading and Additions	Odi Hospital	Upgrading of the hospital	-25.518	28.023		Infrastructure Development
63	Upgrading and Additions	Charlotte Maxeke oxygen and vacuum points	Oxygen and vacuum points	-26.175	28.046		Infrastructure Development
426	Upgrading and Additions	Charlotte Maxeke Nurses and doctors residence block A, D & E	Nurses and Doctors residence(Block A, D& E	-26.175	28.046		Infrastructure Development
426	Upgrading and Additions	Charlotte Maxeke Nurses and doctors residence block A, D & E	Nurses and Doctors residence(Block A, D&D& E	-26.175	28.046		Infrastructure Development
4834	Upgrading and Additions	Pretoria West Hospital - Pshychiatric Ward	Psychiatric Ward	-25.737	28.140	To be identified	Infrastructure Development
4835	Upgrading and Additions	Pretoria West Hospital - New Access Ramp	New Access Ramp	-25.737	28.140	To be identified	Infrastructure Development
Total f	or Upgrading and Additions						
	urbishment and Rehabilitation						
23	Refurbishment and Rehabilitation	Helen Joseph Hospital - Renovations to Psychiatric ward	Renovation of Psychiatric wards	-26.185	27.989		Infrastructure Development
35	Refurbishment and Rehabilitation	Northern District Hospital - External wet	External wet services	To be identified	To be identified		Infrastructure Development
48	Refurbishment and Rehabilitation	Kopanong Hospital - Renovations to accommodate TB beds	Renovations to accommodate TB beds	-26.637	27.933		Infrastructure Development
48	Refurbishment and Rehabilitation	Kopanong Hospital - Renovations to accommodate TB beds	Renovations to accommodate TB beds	-26.637	27.933		Infrastructure Development

Total Projects Cost	Project Start date	Projected Development Source of Funding (Equitable Budget 2015/16 Financia					
		Completion date	Corridor	Share/Grant)	Programme number	Main Apprpriation	Adjusted Appropriation
10,000	N/A	N/A	Eastern	Equitable Shares	Programme 8	328	328
6,500	2/14/2014	5/31/2014	Gauteng	Equitable Shares	Programme 8	3,000	
1,000	N/A	N/A	Eastern	Equitable Shares	Programme 8	657	657
6,500	N/A	N/A	Northern	Equitable Shares	Programme 8	2,495	2,495
12,680	N/A	N/A	Northern	Equitable Shares	Programme 8	1,500	250
	N/A	N/A		Equitable Shares	Programme 8		100
	N/A	N/A	Northern	Equitable Shares	Programme 8	1,000	100
	N/A	N/A	Central	Equitable Shares	Programme 8	120	120
	N/A	N/A	Central	Equitable Shares	Programme 8	200	100
	N/A	N/A	Southern	Equitable Shares	Programme 8	200	50
	N/A	N/A	Southern	Equitable Shares	Programme 8	200	50
	N/A	N/A	Central	Equitable Shares	Programme 8	500	100
	N/A	N/A	Eastern	Equitable Shares	Programme 8	500	
	N/A	N/A	Eastern	Equitable Shares	Programme 8		100
	N/A	N/A	Western	Equitable Shares	Programme 8		100
	N/A	N/A	Gauteng	Equitable Shares	Programme 8	200	200
	N/A	N/A	Northern	Equitable Shares	Programme 8	500	480
			Central	Equitable Shares	Programme 8		3,000
156,000			Central	Health Facility Revitalisation Grant	Programme 8	49,000	68,416
			Central	Equitable Shares	Programme 8		1,584
			Northern	Equitable Shares	Programme 8		10
			Northern	Equitable Shares	Programme 8		10
						185,763	231,876
20,794	10/16/2012	3/27/2015	Central	Equitable Shares	Programme 8	3,020	6,020
21,000	N/A	N/A	Northern	Equitable Shares	Programme 8	4,727	8,454
15,112	5/2/2012	11/30/2014	Southern	Health Facility Revitalisation Grant	Programme 8	600	600
15,112	5/2/2012	11/30/2014	Southern	Equitable Shares	Programme 8	_	490

	T	T	T	T	T	1	T
No.	Project Classification	Project Name	Project	GIS	GIS	Project	Implementing
			Desription/ type	Co-ordinates	Co-ordinates	Status	Department/
			of structure	(Latitude)	(Longitude)		Agent
64	Refurbishment and Rehabilitation	Charlotte Maxeke Johannesburg	Refurbishment of	-26.175	28.046		Infrastructure
		Academic Hospital: Refurb to Psychiatric Unit	Psychiatric Unit				Development
251	Refurbishment and Rehabilitation	Tembisa Hospital - Renovations to	Renovation of	-25.966	28.233		Infrastructure
		Psychiatric wards	Psychiatric wards				Development
251	Refurbishment and Rehabilitation	Tembisa Hospital - Renovations to	Renovation of	-25.966	28.233		Infrastructure
		Psychiatric wards	Psychiatric wards				Development
253	Refurbishment and Rehabilitation	Chris Hani Baragwanath Hospital -	Renovation of	-26.262	27.941		Infrastructure
		Renovations to Psychiatric wards	Psychiatric wards				Development
425	Refurbishment and Rehabilitation Helen Joseph Hospital - upgrading and		upgrading and	-26.185	27.989		Infrastructure
		renovation of nursing residence	renovation of nursing residence				Development
428	Refurbishment and Rehabilitation	Chris Hani Baragwanath - Emergency	Emergency	-26.262	27.941		Infrastructure
420	Refurbishment		refurbishment	-20.202	27.741		Development
464	Refurbishment and Rehabilitation	Sterkfontein Hospital - Sewer reticulation	Sewer reticulation	-26.072	27.762		Infrastructure
тот	Koloibisiinioili uliu koliubiiliulioil	Sicikioniciii nospiiai Sowoi iciicolalloli	Jower rencolation	20.072	27.702		Development
499	Refurbishment and Rehabilitation	Charlotte Maxeke - electrical	 Electrical refurbishment	-26.176	28.046		Infrastructure
7//	Kelolbishirieth and Kehabilitation	refurbishment	LIGHT CONTROL	20.170	20.040		Development
513	Refurbishment and Rehabilitation	Karel Schoeman Building Refurbishment	Building refurbishment	-25.751	28.188		Infrastructure
310	Kelolbishirieth and Kehabilitation	(NHI) P1	Dollaling Totolbishintoni	25.751	20.100		Development
720	Refurbishment and Rehabilitation	Northern District Hospital - Refurbishment	Refurbishment Contracts	To be identified	To be identified	To be identified	Infrastructure
720	Reformstilletti atta kettamittatioti	Contracts 4A onwards	4A onwards	TO DE IUCITITICA	IO DE IUGITITICA	IO DE IUGITITICA	Development
722	Refurbishment and Rehabilitation	South Rand Hospital - Conversion and	Conversion and	-26.253	28.062		Infrastructure
1 L L	Kelolbishirieth and Kehabilitation	renovation of old compound/pharmacy	renovation of old	20.230	20.002		Development
		Tonovarion or old compound/ priarriacy	compound/pharmacy				Bovolopinom
723	Refurbishment and Rehabilitation	Heidelberg Hospital - Renovation to	Renovation to	-26.504	28.351		Infrastructure
720	Notorbiolinioni una nonabilitationi	Maternity, OPD & Casualty and new	Maternity, OPD &	20.301	20.031		Development
		helipad	Casualty and new				Bovolopinom
			helipad				
813	Refurbishment and Rehabilitation	Weskoppies Hospital Refurbishment of	Refurbishment of	-25.763	28.163	Design	Infrastructure
		Heritage Buildings	Heritage Buildings			1	Development
817	Refurbishment and Rehabilitation	Parkhomes	Parkhomes	-26.205	28.040		Infrastructure
							Development
820	Refurbishment and Rehabilitation	Nurses Residences - Refurbishment 1. Dr	Refurbishment of nurses	-26.205	28.040		Infrastructure
		George Mukhari 2. CHB 3. Helen Joseph	residence				Development
		4.Jubilee					
3300	Refurbishment and Rehabilitation	Dark City CHC Additions and	Additions and	-25.679	28.736		Infrastructure
		Rehabilitation (NHI) P1	Rehabilitation (NHI) P1				Development
3322	Refurbishment and Rehabilitation	Stanza Bopape Clinic Additions &	Additions &	-25.713	28.375		Infrastructure
		Rehabilitation (NHI) P2	Rehabilitation (NHI) P2				Development
3340	Refurbishment and Rehabilitation	Dilopye Clinic Additions & Rehabilitation	Additions &	-25.383	28.197		Infrastructure
		(NHI) P2	Rehabilitation (NHI) P2				Development
3342	Refurbishment and Rehabilitation	Kekanastad Clinic Rehabilitation (NHI)	Rehabilitation (NHI) P2	-25.412	28.267		Infrastructure
		P2					Development
3343	Refurbishment and Rehabilitation	Ramotse Clinic Additions & Rehabilitation	Additions &	-25.391	28.301		Infrastructure
		(NHI) P3	Rehabilitation (NHI) P3				Development
3344	Refurbishment and Rehabilitation	Refentse Clinic Additions & Rehabilitation	Additions and	-25.387	28.161		Infrastructure
		(NHI) P1	Rehabilitation (NHI) P1				Development
3361	Refurbishment and Rehabilitation	Kgabo CHC Additions & Rehabilitation	Additions &	-25.470	28.059		Infrastructure
		(NHI) P2	Rehabilitation (NHI) P2				Development
3363	Refurbishment and Rehabilitation	Phedisong 4 CHC Additions &	Additions &	-25.5	28.08		Infrastructure
		Rehabilitation (NHI) P2	Rehabilitation (NHI) P2				Development
3373	Refurbishment and Rehabilitation	FSM (Ga-Rankuwa) Cluster Clinics and	Minor works	-25.588	28.007		Infrastructure
		CHCs: Minor Works					Development
4702	Refurbishment and Rehabilitation	Soshanguve District Hospital	Rehabilitation,	-25.523	28.101		Infrastructure
			Renovations and				Development
			Refurbishments of				
			the clinic				

Total Projects Cost	Project Start date	Projected	Development	Source of Funding (Equitable	Budget	2015/16 Financial Year		
-		Completion	Corridor	Share/Grant)	Programme	Main	Adjusted	
11,616	9/9/2013	10/31/2014	Central	Equitable Shares	number Programme 8	Apprpriation 1,000	Appropriation 3,000	
,	,,,,,,,,,,,,,,,,,,,,,,,,,,,,,,,,,,,,,,,	10,01,201	Commu	240.0200 S.I.O.O	. rogrammo o	.,,555	0,000	
9,997	4/8/2014	31 Decebmer 2014	Eastern	Health Facility Revitalisation Grant	Programme 8	800	1,289	
9,997	4/8/2014	31 Decebmer 2014	Eastern	Equitable Shares	Programme 8	-	111	
10,934	N/A	N/A	Central	Equitable Shares	Programme 8	1,000	3,000	
10,540	5/31/2012	12/31/2012	Central	Health Facility Revitalisation Grant	Programme 8	568	568	
170,000	N/A	N/A	Central	Equitable Shares	Programme 8	1,000	13,441	
7,698	6/1/2008	3/31/2015	Western	Equitable Shares	Programme 8	1,205		
65,000	N/A	N/A	Central	Equitable Shares	Programme 8	200	5,400	
161,817	N/A	N/A	Northern	Equitable Shares	Programme 8	13,652	6,321	
51,000	N/A	N/A	Northern	Equitable Shares	Programme 8	2,000	4,800	
23,800	N/A	N/A	Central	Equitable Shares	Programme 8	2,000	1,000	
40,000	N/A	N/A	Southern	Equitable Shares	Programme 8	500	100	
12/ 000	N/A	N/A	Northern	Equitable Shares	Programme 8	2.500		
126,000						2,500	1,000	
	N/A	N/A	Gauteng	Equitable Shares	Programme 8	1,000	1,000	
	4/1/2013	3/31/2014	Gauteng	Equitable Shares	Programme 8	6,848	•	
51,576	N/A	N/A	Northern	Equitable Shares	Programme 8	3,000	3,000	
16,506	N/A	N/A	Northern	Equitable Shares	Programme 8	4,000	100	
36,912	N/A	N/A	Northern	Equitable Shares	Programme 8	1,500	3,500	
28,866	N/A	N/A	Northern	Equitable Shares	Programme 8	6,500	4,500	
2,898	N/A	N/A	Northern	Equitable Shares	Programme 8	1,264	100	
6,200	N/A	N/A	Northern	Equitable Shares	Programme 8	2,500	1,000	
21,814	N/A	N/A	Northern	Equitable Shares	Programme 8	2,100	100	
8,895	N/A	N/A	Northern	Equitable Shares	Programme 8	1,500	1,500	
	N/A	N/A	Northern	Equitable Shares	Programme 8	1,350		
	N/A	N/A	Northern	Equitable Shares	Programme 8	1,000		

No.	Project Classification	Project Name	Project	GIS	GIS	Project	Implementing
110.	Troject Clussification	1 Toject Rume	Desription/ type	Co-ordinates	Co-ordinates	Status	Department/
			of structure	(Latitude)	(Longitude)	Jiulos	Agent
4708	Refurbishment and Rehabilitation	Cosmo City Clinic	Rehabilitation,	-26.020	27.933		Infrastructure
., 00	Transfer and transfer and	Cooms any amina	Renovations and	20.020	27.1700		Development
			Refurbishments of				
			the clinic				
4746	Refurbishment and Rehabilitation	Khayalami Hospital - Fence	Fence	-26.073	28.216		Infrastructure
							Development
4748	Refurbishment and Rehabilitation	Tembisa Hospital - Maternity Theatre	Maternity Theatre	-25.966	28.233		Infrastructure
							Development
4803	Refurbishment and Rehabilitation	Refurbishment of the Chris Hani Bara	Nurses home	-26.262	27.941		Infrastructure
		nurses home	refurbishment				Development
4804	Refurbishment and Rehabilitation	charlotte maxeke hospital	Rehabilitation,	-26.175	28.046		Infrastructure
			Renovations and				Development
			Refurbishments				
4805	Refurbishment and Rehabilitation	Dr. George Mukhari hospital	Rehabilitation,	-25.618	28.011		Infrastructure
			Renovations and				Development
			Refurbishments				
4806	Refurbishment and Rehabilitation	Flooded Clinics		-26.683	28.206		Infrastructure
							Development
4811	Refurbishment and Rehabilitation	Charlotte Maxeke Sewer Reticulaion	Sewer reticulation	-26.175	28.046	To be identified	Infrastructure
							Development
4812	Refurbishment and Rehabilitation	Tembisa Hospital - Installation of diesel	Installation of diesel	-25.966	28.233	To be identified	Infrastructure
		tank	tank				Development
4813	Refurbishment and Rehabilitation	Tembisa Hospital - new store	New store	-25.966	28.233	To be identified	Infrastructure
							Development
4814	Refurbishment and Rehabilitation	Tembisa Hospital - Stretcher Bay	Stretcher bay	-25.966	28.233	To be identified	Infrastructure
							Development
4815	Refurbishment and Rehabilitation	Tembisa Hospita - Ward 16	Ward 16	-25.966	28.233	To be identified	Infrastructure
							Development
4816	Refurbishment and Rehabilitation	Pholosong Hospital - Step down	Step down	-26.339	28.377	To be identified	Infrastructure
							Development
231	Refurbishment and Rehabilitation	Northern Hospital - Renovations to	Renovations to	-26.094	28.229		Infrastructure
		accommodate TB beds	accommodate TB beds				Development
4817	Refurbishment and Rehabilitation	Kopanong Hospital - Parkhomes	Hospital mparkhomes	-26.637	27.933	To be identified	Infrastructure
							Development
	for Refurbishment and Rehabilitatio	n					
4004	intenance and Repairs Maintenance and Repairs	Ann Latsky Nursing College	Maintenance and	-26.187	27.989		Infrastructure
4004	Mulinentifice and Kepalis	Ailli Luisky Noisilly College	repairs	-20.107	27.707		Development
502	Maintenance and Repairs	Bank of Lisbon Building Maintenance	Maintenance and	-26.205	28.040		Infrastructure
302	Mulinonanco ana Ropans	Dunk of Lisbon boliding Maintenance	repairs	20.203	20.040		Development
4622	Maintenance and Repairs	Bertha Gxowa Hospital Maintenance	Maintenance and	-26.221	28.164		Infrastructure
1044	mamonanco ana ropans	(GDID)	repairs	20.221	20.107		Development
4019	Maintenance and Repairs	Bonal Lesedi College	Maintenance and	-26.174	27.804		Infrastructure
.017		25ai 2030ai Collogo	repairs	20.17	27.001		Development
4623	Maintenance and Repairs	Carletonville hospital Maintenance	Maintenance and	-26.347	27.394		Infrastructure
.020		(GDID)	repairs				Development
4624	Maintenance and Repairs	Charlotte Maxeke Hospital Maintenance	Maintenance and	-26.175	28.046		Infrastructure
		(GDID)	repairs				Development
4625	Maintenance and Repairs	Chris Hani Baragwanath Hospital	Maintenance and	-26.262	27.941		Infrastructure
	T. T.	Maintenance (GDID)	repairs				Development
4662	Maintenance and Repairs	Chris Hani Laundry	Maintenance and	-26.262	27.941		Infrastructure
		,	repairs				Development
4038	Maintenance and Repairs	Chris Hani Nursing College	Maintenance and	-26.260	27.948		Infrastructure
	, i		repairs				Development
4682	Maintenance and Repairs	Cullinan Care Rehab Maintenance (GDID)	Maintenance and	-25.679	28.537		Infrastructure
	· ·		repairs				Development
4627	Maintenance and Repairs	Dr George Mukhari Hospital Maintenance	Maintenance and	-25.618	28.011		Infrastructure
		2013/14 Maintenance (GDID)	repairs				Development
-							

Total Projects Cost	Project Start date	Projected	Development	Source of Funding (Equitable	Budget	2015/16 Fina	
		Completion date	Corridor	Share/Grant)	Programme number	Main Apprpriation	Adjusted Appropriation
	N/A	N/A	Central	Equitable Shares	Programme 8	Appropriation 200	Appropriation 100
	N/A	N/A	Eastern	Equitable Shares	Programme 8	3,500	6,200
	N/A	N/A	Eastern	Equitable Shares	Programme 8	100	_
	N/A	N/A	Central	Equitable Shares	Programme 8	5,000	_
	N/A	N/A	Central	Equitable Shares	Programme 8	500	-
	N/A	N/A	Northern	Equitable Shares	Programme 8	500	-
	4/1/2015	3/31/2016	Southern	Health Facility Revitalisation Grant	Programme 8	148	-
			Central	Equitable Shares	Programme 8		1,200
			Eastern	Equitable Shares	Programme 8		600
			Eastern	Equitable Shares	Programme 8		1,000
			Eastern	Equitable Shares	Programme 8		500
			Eastern	Equitable Shares	Programme 8		100
			Eastern	Equitable Shares	Programme 8		4,000
			Southern	Equitable Shares	Programme 8		134
			Southern	Equitable Shares	Programme 8		3,000
			-	1		77,282	86,228
2,273	4/1/2015	3/31/2016	Central	Equitable Shares	Programme 8	2,273	2,273
2,000	4/1/2015	3/31/2016	Central	Equitable Shares	Programme 8	2,000	4,000
4,049	4/1/2015	3/31/2016	Eastern	Equitable Shares	Programme 8	4,049	9,600
2,250	4/1/2015	3/31/2016	Western	Equitable Shares	Programme 8	2,250	3,700
21,254	4/1/2015	3/31/2016	Western	Equitable Shares	Programme 8	21,254	23,254
16,338	4/1/2015	3/31/2016	Central	Equitable Shares	Programme 8	16,338	64,399
39,933	4/1/2015	3/31/2016	Central	Equitable Shares	Programme 8	39,933	97,000
450	4/1/2015	3/31/2016	Central	Equitable Shares	Programme 8	450	450
450	4/1/2015	3/31/2016	Central	Equitable Shares	Programme 8	450	450
5,716	4/1/2015	3/31/2016	Northern	Equitable Shares	Programme 8	5,716	5,716
	1	1					

No.	Project Classification	Project Name	Project	GIS	GIS	Project	Implementing
	•		Desription/ type	Co-ordinates	Co-ordinates	Status	Department/
			of structure	(Latitude)	(Longitude)		Agent
4628	Maintenance and Repairs	Dr Yusuf Dadoo Hospital Maintenance	Maintenance and	-26.100	27.784		Infrastructure
		(GDID)	repairs				Development
4663	Maintenance and Repairs	Dunswart Provincial Laundry	Maintenance and	-26.205	28.281		Infrastructure
		Maintenance 2013/14 (GDID)	repairs				Development
4630	Maintenance and Repairs	Edenvale Hospital Maintenance (GDID)	Maintenance and	-26.130	28.129		Infrastructure
			repairs				Development
4613	Maintenance and Repairs	Ekurhuleni District CHCs Maintenance	Maintenance and	-26.207	28.160		Infrastructure
		2013/14 (GDID)	repairs				Development
4608	Maintenance and Repairs	Ekuruhleni District Clinics Maintenance	Maintenance and	-26.207	28.160		Infrastructure
		2013/14 (GDID)	repairs				Development
4069	Maintenance and Repairs	Eastern District Office (inc EMS &	Maintenance and	-26.207	28.160		Infrastructure
		Pharmacies)	repairs				Development
4631	Maintenance and Repairs	Far East Rand Hospital Maintenance	Maintenance and	-26.236	28.405		Infrastructure
		(GDID)	repairs				Development
4661	Maintenance and Repairs	Forensic Pathology Services and	Maintenance and	-26.204	28.047		Infrastructure
		Mortuaries Maintenance (GDID)	repairs				Development
4086	Maintenance and Repairs	Garankuwa Nursing College	Maintenance and	-25.588	28.007		Infrastructure
			repairs				Development
4632	Maintenance and Repairs	Heidelberg Hospital Maintenance (GDID)	Maintenance and	-26.504	28.351		Infrastructure
			repairs	0,105			Development
4633	Maintenance and Repairs	Helen Joseph Hospital Maintenance	Maintenance and	-26.185	27.989		Infrastructure
4/10		(GDID)	repairs	0/100	00 047		Development
4610	Maintenance and Repairs	Johannesburg District CHCs Maintenance	Maintenance and	-26.193	28.047		Infrastructure
4/15	M. C. C. C. C. D. C. C.	2013/14 (GDID)	repairs	0/ 100	00 047		Development
4615	Maintenance and Repairs	Johannesburg District Clinics	Maintenance and	-26.193	28.047		Infrastructure
4//0	Maintanna and Dannin	Maintenance 2013/14 (GDID)	repairs	0/ 100	20.047		Development
4668	Maintenance and Repairs	Johannesburg District Office (Pharmacies	Maintenance and	-26.193	28.047		Infrastructure
4//4	Maintanna and Dannin	& EMS) Maintenance (GDID)	repairs	-26.204	20.047		Development Infrastructure
4664	Maintenance and Repairs	Johannesburg Provincial Laundry (GDID)	Maintenance and	-20.204	28.047		Development
4634	Maintenance and Repairs	Jubilee Hospital Maintenance (GDID)	repairs Maintenance and	-25.376	28.255		Infrastructure
4004	Mulliferialice and Kepalis	Jobilee Hospital Maillienance (ODID)	repairs	-23.370	20.233		Development
4635	Maintenance and Repairs	Kalafong Hospital Maintenance (GDID)	Maintenance and	-25.763	28.090		Infrastructure
4003	maintenance and repairs	Raidiong Hospital Maintenance (ODID)	repairs	23.700	20.070		Development
4636	Maintenance and Repairs	Kopanong Hospital Maintenance (GDID)	Maintenance and	-26.637	27.933		Infrastructure
.000	Thamsiance and repairs	nopanong nospital manifoliance (0212)	repairs	20.007	27.7700		Development
4144	Maintenance and Repairs	Lebone College of Emergency Care	Maintenance and	-25.740	28.203		Infrastructure
	'		repairs				Development
4145	Maintenance and Repairs	Lebone EMS College Maintenance	Maintenance and	-25.740	28.203		Infrastructure
	·	2014/15	repairs				Development
4637	Maintenance and Repairs	Leratong Hospital Maintenance (GDID)	Maintenance and	-26.172	27.805		Infrastructure
			repairs				Development
4665	Maintenance and Repairs	Masakhane Cookfreeze Maiantenance	Maintenance and	-25.751	28.187		Infrastructure
		(GDID)	repairs				Development
4666	Maintenance and Repairs	Masakhane Laundry (GDID)	Maintenance and	-25.751	28.187		Infrastructure
			repairs				Development
687	Maintenance and Repairs	Aucklandpark Medical Supply Depot	Maintenance and	-26.186	28.019		Infrastructure
		- Maint	repairs				Development
4638	Maintenance and Repairs	MEDUNSA Oral Health Centre Hospital	Maintenance and	-25.616	28.021		Infrastructure
		Maintenance (GDID)	repairs				Development
4639	Maintenance and Repairs	New Mamelodi Hospital Maintenance	Maintenance and	-25.718	28.368		Infrastructure
		(GDID)	repairs				Development
4640	Maintenance and Repairs	New Natalspruit Hospital Maintenance	Maintenance and	-26.356	28.224		Infrastructure
,	 	(GDID)	repairs	05.7			Development
4181	Maintenance and Repairs	Nicolhouse	Maintenance and	-25.751	28.187		Infrastructure
4740	M *-1 15	N D:1	repairs	0/ 005	20.025		Development
4749	Maintenance and Repairs	Nurses Residences - maintenance	Maintenance and	-26.205	28.035		Infrastructure
			repairs				Development

Total Projects Cost	Project Start date	Projected	Development	Source of Funding (Equitable	Budget	2015/16 Financial Year	
		Completion date	Corridor	Share/Grant)	Programme number	Main Apprpriation	Adjusted
24,984	4/1/2015	3/31/2016	Western	Equitable Shares	Programme 8	24,984	Appropriation 44,000
5,589	4/1/2015	3/31/2016	Eastern	Equitable Shares	Programme 8	5,589	6,200
6,487	4/1/2015	3/31/2016	Eastern	Equitable Shares	Programme 8	6,487	19,287
6,990	4/1/2015	3/31/2016	Eastern	Equitable Shares	Programme 8	6,990	6,990
5,740	4/1/2015	3/31/2016	Eastern	Equitable Shares	Programme 8	5,740	8,740
1,750	4/1/2015	3/31/2016	Eastern	Equitable Shares	Programme 8	1,750	1,750
3,869	4/1/2015	3/31/2016	Eastern	Equitable Shares	Programme 8	3,869	18,869
5,500	4/1/2015	3/31/2016	Gauteng	Equitable Shares	Programme 8	5,500	-
1,750	4/1/2015	3/31/2016	Northern	Equitable Shares	Programme 8	1,750	1,750
2,887	4/1/2015	3/31/2016	Southern	Equitable Shares	Programme 8	2,887	6,100
7,039	4/1/2015	3/31/2016	Central	Equitable Shares	Programme 8	7,039	43,039
8,380	4/1/2015	3/31/2016	Central	Equitable Shares	Programme 8	8,380	63,880
7,200	4/1/2015	3/31/2016	Central	Equitable Shares	Programme 8	7,200	13,900
2,070	4/1/2015	3/31/2016	Central	Equitable Shares	Programme 8	2,070	2,070
3,750	4/1/2015	3/31/2016	Central	Equitable Shares	Programme 8	3,750	3,750
8,175	4/1/2015	3/31/2016	Northern	Equitable Shares	Programme 8	8,175	15,175
9,272	4/1/2015	3/31/2016	Northern	Equitable Shares	Programme 8	9,272	16,972
6,408	4/1/2015	3/31/2016	Southern	Equitable Shares	Programme 8	6,408	14,501
1,250	4/1/2015	3/31/2016	Northern	Equitable Shares	Programme 8	1,250	1,800
1,390	4/1/2015	3/31/2016	Northern	Equitable Shares	Programme 8	1,390	1,390
16,494	4/1/2015	3/31/2016	Western	Equitable Shares	Programme 8	16,494	20,000
5,158	4/1/2015	3/31/2016	Northern	Equitable Shares	Programme 8	5,158	5,158
6,908	4/1/2015	3/31/2016	Northern	Equitable Shares	Programme 8	6,908	13,108
6,485	4/1/2015	3/31/2016	Central	Equitable Shares	Programme 8	6,485	9,000
2,920	4/1/2015	3/31/2016	Northern	Equitable Shares	Programme 8	2,920	4,920
19,486	4/1/2015	3/31/2016	Northern	Equitable Shares	Programme 8	19,486	10,486
5,284	4/1/2015	3/31/2016	Eastern	Equitable Shares	Programme 8	5,284	14,361
2,075	4/1/2015	3/31/2016	Northern	Equitable Shares	Programme 8	2,075	2,975
600	4/1/2015	3/31/2016	Gauteng	Equitable Shares	Programme 8	600	-

No.	Project Classification	Project Name	Project	GIS	GIS	Project	Implementing
		'	Desription/ type	Co-ordinates	Co-ordinates	Status	Department/
			of structure	(Latitude)	(Longitude)		Agent
4642	Maintenance and Repairs	Odi Hospital Maintenance (GDID)	Maintenance and	-25.517	28.023		Infrastructure
.0.2	Trainionance and Repairs	our respirat mannerates (6515)	repairs	25.5.7	20.020		Development
4643	Maintenance and Repairs	Old Germiston Hospital Maintenance	Maintenance and	-26.220	28.164		Infrastructure
UFUF	Mullionance and Repairs	(GDID)	repairs	20.220	20.104		Development
4644	Maintenance and Repairs	Old Mamelodi Hospital Maintenance	Maintenance and	-25.718	28.368		Infrastructure
דדטד	Mulinentince una Repuits	(GDID)	repairs	25.710	20.300		Development
4646	Maintenance and Repairs	Pholosong Hospital Maintenance (GDID)	Maintenance and	-26.339	28.377		Infrastructure
4040	Mulliferiance and Kepans	Tholosong hospital Maintenance (ODID)	repairs	-20.337	20.377		Development
1/17	Maintenance and Denaire	Protoria West Hespital Maintenance	Maintenance and	-25.737	28.140		
4647	Maintenance and Repairs	Pretoria West Hospital Maintenance		-25./3/	20.140		Infrastructure
1100	Maintanana and Danaina	(GDID)	repairs	27.205	20.040		Development
1125	Maintenance and Repairs	Radio Communication System (DID	Maintenance and	-26.205	28.040		Infrastructure
4740	u In .	Maintenance)	repairs	07.100	07.070		Development
4648	Maintenance and Repairs	Rahima Moosa Mother and Child	Maintenance and	-26.189	27.973		Infrastructure
10.10		Hospital Maintenance (GDID)	repairs	07.100	07.070		Development
4040	Maintenance and Repairs	Rahima Moosa Nursing College	Maintenance and	-26.189	27.973		Infrastructure
			repairs				Development
441	Maintenance and Repairs	S G Lourens Nursing College	Maintenance and	-25.737	28.198		Infrastructure
		Maintenance (GDOH)	repairs				Development
4649	Maintenance and Repairs	Sebokeng Hospital Maintenance (GDID)	Maintenance and	-26.607	27.847		Infrastructure
			repairs				Development
4617	Maintenance and Repairs	Southern District CHCs Maintenance	Maintenance and	-26.701	27.834		Infrastructure
		2013/14 (GDID)	repairs				Development
4609	Maintenance and Repairs	Southern District Clinics Maintenance	Maintenance and	-26.701	27.834		Infrastructure
		2013/14 (GDID)	repairs				Development
4232	Maintenance and Repairs	Southern District Office (inc EMS &	Maintenance and	-26.701	27.834		Infrastructure
		Pharmacies)	repairs				Development
4650	Maintenance and Repairs	Sizwe Tropical Diseases Hospital	Maintenance and	-26.138	28.125		Infrastructure
		Maintenance (GDID)	repairs				Development
4651	Maintenance and Repairs	South Rand Hospital Maintenance	Maintenance and	-26.253	28.062		Infrastructure
	·	(GDID)	repairs				Development
4653	Maintenance and Repairs	Sterkfontein Hospital Maintenance	Maintenance and	-26.072	27.762		Infrastructure
	'	(GDID)	repairs				Development
4654	Maintenance and Repairs	Steve Biko Academic Hospital	Maintenance and	-25.729	28.203		Infrastructure
	4	Maintenance (GDID)	repairs				Development
4655	Maintenance and Repairs	Tambo Memorial Hospital Maintenance	Maintenance and	-26.219	28.245		Infrastructure
.000	Trainionance and respans	(GDID)	repairs	201217	20.2.15		Development
4656	Maintenance and Repairs	Tara H Moross Hospital Maintenance	Maintenance and	-26.108	28.037		Infrastructure
1030	Mullionance and Ropalis	(GDID)	repairs	20.100	20.007		Development
4657	Maintenance and Repairs	Tembisa Hospital Maintenance (GDID)	Maintenance and	-25.966	28.233		Infrastructure
1037	Mullionance and Repairs	Terribisa Hospital Maintenance (ODID)	repairs	23.700	20.200		Development
4271	Maintenance and Repairs	TMI boilerhouse	Maintenance and	-26.193	28.047		Infrastructure
42/1	Mulinenance and Kepans	TWI DOILETHOUSE		-20.173	20.047		
4/10	Maintanance and Danci	Northorn District CUCs Maintanne	repairs	To be identified	To be identified	To be identified	Development
4619	Maintenance and Repairs	Northern District CHCs Maintenance	Maintenance and	To be identified	To be identified	To be identified	Infrastructure
4407		2013/14 (GDID)	repairs	T 1 1 10 10 1	T 1 1 1 10 1	T 1 1 1 10 10 1	Development
4607	Maintenance and Repairs	Northern District Clinics Maintenance	Maintenance and	To be identified	To be identified	To be identified	Infrastructure
		2013/14 (GDID)	repairs				Development
4658	Maintenance and Repairs	Northern District Hospital Maintenance	Maintenance and	To be identified	To be identified	To be identified	Infrastructure
		(GDID)	repairs				Development
4667	Maintenance and Repairs	Northern District Office (Pharmacies &	Maintenance and	To be identified	To be identified	To be identified	Infrastructure
		EMS) Maintenance (GDID)	repairs				Development
4674	Maintenance and Repairs	Northern Rehabilitation Centre	Maintenance and	To be identified	To be identified	To be identified	Infrastructure
		Maintenance (GDID)	repairs				Development
4659	Maintenance and Repairs	Weskoppies Hospital Maintenance	Maintenance and	To be identified	To be identified	To be identified	Infrastructure
		(GDID)	repairs				Development
4621	Maintenance and Repairs	Western District CHCs Maintenance	Maintenance and	To be identified	To be identified	To be identified	Infrastructure
		2013/14 (GDID)	repairs				Development

Total Projects Cost			1 -	2015/16 Financial Year			
		Completion date		Corridor Share/Grant)	Programme number	Main Apprpriation	Adjusted Appropriation
6,746	4/1/2015	3/31/2016	Northern	Equitable Shares	Programme 8	6,746	8,746
3,070	4/1/2015	3/31/2016	Eastern	Equitable Shares	Programme 8	3,070	3,070
4,650	4/1/2015	3/31/2016	Northern	Equitable Shares	Programme 8	4,650	4,650
6,429	4/1/2015	3/31/2016	Eastern	Equitable Shares	Programme 8	6,429	6,429
17,059	4/1/2015	3/31/2016	Northern	Equitable Shares	Programme 8	17,059	14,059
500	4/1/2015	3/31/2016	Gauteng	Equitable Shares	Programme 8	500	3,000
9,304	4/1/2015	3/31/2016	Central	Equitable Shares	Programme 8	9,304	27,904
2,250	4/1/2015	3/31/2016	Central	Equitable Shares	Programme 8	2,250	2,250
2,735	4/1/2015	3/31/2016	Northern	Equitable Shares	Programme 8	2,735	2,735
6,553	4/1/2015	3/31/2016	Southern	Equitable Shares	Programme 8	6,553	6,553
5,250	4/1/2015	3/31/2016	Southern	Equitable Shares	Programme 8	5,250	6,250
5,400	4/1/2015	3/31/2016	Southern	Equitable Shares	Programme 8	5,400	3,780
1,750	4/1/2015	3/31/2016	Southern	Equitable Shares	Programme 8	1,750	1,750
2,709	4/1/2015	3/31/2016	Central	Equitable Shares	Programme 8	2,709	8,301
8,736	4/1/2015	3/31/2016	Central	Equitable Shares	Programme 8	8,736	10,736
13,563	4/1/2015	3/31/2016	Western	Equitable Shares	Programme 8	13,563	38,563
21,089	4/1/2015	3/31/2016	Northern	Equitable Shares	Programme 8	21,089	27,089
5,081	4/1/2015	3/31/2016	Eastern	Equitable Shares	Programme 8	5,081	27,543
11,445	4/1/2015	3/31/2016	Central	Equitable Shares	Programme 8	11,445	11,645
6,934	4/1/2015	3/31/2016	Eastern	Equitable Shares	Programme 8	6,934	15,934
2,750	4/1/2015	3/31/2016	Central	Equitable Shares	Programme 8	2,750	7,850
5,750	4/1/2015	3/31/2016	Northern	Equitable Shares	Programme 8	5,750	5,750
8,042	4/1/2015	3/31/2016	Northern	Equitable Shares	Programme 8	8,042	23,042
3,326	4/1/2015	3/31/2016	Northern	Equitable Shares	Programme 8	3,326	14,326
1,750	4/1/2015	3/31/2016	Northern	Equitable Shares	Programme 8	1,750	3,750
2,862	4/1/2015	3/31/2016	Northern	Equitable Shares	Programme 8	2,862	9,562
12,760	4/1/2015	3/31/2016	Northern	Equitable Shares	Programme 8	12,760	25,760
5,900	4/1/2015	3/31/2016	Western	Equitable Shares	Programme 8	5,900	6,900

No.	Project Classification	Project Name	Project	GIS	GIS	Project	Implementing
			Desription/ type	Co-ordinates	Co-ordinates	Status	Department/
			of structure	(Latitude)	(Longitude)		Agent
4611	Maintenance and Repairs	Western District Clinics Maintenance	Maintenance and	To be identified	To be identified	To be identified	Infrastructure
	, , , , , , , , , , , , , , , , , , , ,	2013/14 (GDID)	repairs				Development
4671	Maintenance and Repairs	Western District Office (Pharmacies &	Maintenance and	To be identified	To be identified	To be identified	Infrastructure
		EMS) Maintenance (GDID)	repairs				Development
4750	Maintenance and Repairs	Zola Hospital (in Jabulai) EOMR	Maintenance and	-26.248	27.857		Infrastructure
			repairs				Development
729	Maintenance and Repairs	Special Projects	Maintenance and	-26.205	28.040		Infrastructure
			repairs				Development
4809	Maintenance and Repairs	Charlotte Maxeke EMS	Maintenance and	-25.940	28.013		Infrastructure
			repairs				Development
4833	Maintenance and Repairs	Forchville EMS	Maintenance and	To be identified	To be identified	To be identified	Infrastructure
			repairs				Development
4834	Maintenance and Repairs	Cullinan EMS	Maintenance and	To be identified	To be identified	To be identified	Infrastructure
			repairs				Development
4835	Maintenance and Repairs	Sebokeng EMS	Maintenance and	To be identified	To be identified	To be identified	Infrastructure
			repairs				Development
4822	Maintenance and Repairs	Generator Monitoring System	Maintenance and	To be identified	To be identified	To be identified	Infrastructure
			repairs				Development
4823	Maintenance and Repairs	Bronkhorstspruit Forensic Mortuary	Maintenance and	-26.809	28.745	To be identified	Infrastructure
			repairs				Development
4824	Maintenance and Repairs	Diepkloof Forensic mortuary	Maintenance and	-26.242	27.948	To be identified	Infrastructure
			repairs				Development
4825	Maintenance and Repairs	Garankuwa Forensic Mortuary	Maintenance and	To be identified	To be identified	To be identified	Infrastructure
			repairs				Development
4826	Maintenance and Repairs	Germiston Forensic Mortuary	Maintenance and	To be identified	To be identified	To be identified	Infrastructure
			repairs				Development
4827	Maintenance and Repairs	Heidelberg Forensic Mortuary	Maintenance and	To be identified	To be identified	To be identified	Infrastructure
			repairs				Development
4828	Maintenance and Repairs	Johannesburg Forensic Mortuary	Maintenance and	To be identified	To be identified	To be identified	Infrastructure
			repairs				Development
4829	Maintenance and Repairs	Pretoria Forensic Mortuary	Maintenance and	To be identified	To be identified	To be identified	Infrastructure
			repairs				Development
4830	Maintenance and Repairs	Roodepoort Forensic Mortuary	Maintenance and	To be identified	To be identified	To be identified	Infrastructure
			repairs				Development
4831	Maintenance and Repairs	Sebokeng Forensic Mortuary	Maintenance and	To be identified	To be identified	To be identified	Infrastructure
			repairs				Development
4832	Maintenance and Repairs	Springs Forensic Mortuary	Maintenance and	To be identified	To be identified	To be identified	Infrastructure
			repairs				Development
1106	Maintenance and Repairs	Electro-Mechanical Replacement	Maintenance, Repairs	-26.205	28.040		Infrastructure
		Programme (Project 274)	and Replacements				Development
4698	Maintenance and Repairs	EPWP	Maintenance and	-26.205	28.040		Infrastructure
	or New or replaced Infrustructure A		repairs				Development

Total for New or replaced Infrustructure Assets

Total for Upgrading and Additions

Total for refurbishment and rehabilition

Total for Maintenance and Repairs

Total for Health Budget

Total Projects Cost	Project Start date	Projected	Development	Source of Funding (Equitable	Budget	2015/16 Finar	icial Year
		Completion	Corridor	Share/Grant)	Programme	Main	Adjusted
5,135	4 /1 /2015	date	Western	Equitable Shares	number	Apprpriation 5,135	Appropriation
2,132	4/1/2015	3/31/2016	western	Equitable States	Programme 8	3,133	20,537
1,900	4/1/2015	3/31/2016	Western	Equitable Shares	Programme 8	1,900	3,900
1,884	4/1/2015	3/31/2016	Central	Equitable Shares	Programme 8	1,884	4,884
	4/1/2015	3/31/2016	Gauteng	Equitable Shares	Programme 8		16,974
	4/1/2015	3/31/2016	Central	Equitable Shares	Programme 8		500
	4/1/2015	3/31/2016		Equitable Shares	Programme 8		500
	4/1/2015	3/31/2016	Northern	Equitable Shares	Programme 8		500
	4/1/2015	3/31/2016	Southern	Equitable Shares	Programme 8		500
	4/1/2015	3/31/2016	Gauteng	Equitable Shares	Programme 8		1,000
	4/1/2015	3/31/2016	Northern	Equitable Shares	Programme 8		800
	4/1/2015	3/31/2016	Central	Equitable Shares	Programme 8		2,725
	4/1/2015	3/31/2016	Northern	Equitable Shares	Programme 8		5,100
	4/1/2015	3/31/2016	Eastern	Equitable Shares	Programme 8		1,500
	4/1/2015	3/31/2016	Southern	Equitable Shares	Programme 8		500
	4/1/2015	3/31/2016	Central	Equitable Shares	Programme 8		2,000
	4/1/2015	3/31/2016	Northern	Equitable Shares	Programme 8		2,500
	4/1/2015	3/31/2016	Western	Equitable Shares	Programme 8		2,000
	4/1/2015	3/31/2016	Southern	Equitable Shares	Programme 8		2,200
	4/1/2015	3/31/2016	Eastern	Equitable Shares	Programme 8		450
	4/1/2015	3/31/2016	Gauteng	Equitable Shares	Programme 8	270,735	270,735
	4/1/2015	3/31/2016	Gauteng	EPWP	Programme 8	2,051	2,051
						354,528	290,053
						185,763	231,876
						77,282	86,228
						778,147	1,297,242
						1,395,720	1,905,399

Adjusted Estimates of Capital Expenditure

VOTE 5

DEPARTMENT OF EDUCATION

Infrastructure to be appropriated by Vote Responsible MEC Administering department Accounting officer R2 173 470 000 MEC for Education Department of Education Head of Department

Table 1: Summary of Infrastructure Allocation

Category	2015/16 Financial year							
	Main Appropriation	Adjusted Appropriation	Decrease	Increase				
	R′000	R′000	R'000	R′000				
New or Replaced Infrastructure Asset	1 613 601	1 091 953	(521 648)					
Renovations & Rehabilitation	285 519	466 640		181 121				
Upgrade and Additions	286 070	193 669	(92 401)					
Maintenance and Repairs	421 209	421 209		-				
Total	2 606 399	2 173 470	(641 049)	181 121				

1. STRATEGIC OVERVIEW OF INFRASTRUCTURE PROGRAMME

Strategic overview

National Priorities

The national priority in relation to education infrastructure remains the implementation of the Regulations Relating Minimum Uniform Norms and Standards for Public School Infrastructure (Government Gazette No 37081). The Objectives of the Regulations are:

- (a) To provide minimum uniform norms and standards for public schools infrastructure;
- (b) To ensure that there is compliance with the minimum uniform norms and standards in the design and construction of new schools and additions, alterations and improvements to schools which exist when the these regulations are published; and
- (c) To provide for timeframes within which school infrastructure backlogs must be eradicated.

The Department's 2015/16 adjustment ECE endeavours to address the above mentioned National priority whilst also making provision for Provincial and Departmental priorities not fully accommodated in the main appropriation. Due to financial limitations it will not be possible to meet all the required targets as prescribed in the Regulations.

Provincial Priorities

The Department's plan is underpinned by the Ten Provincial Pillars, with the key focus on Pillar 3: Accelerated social transformation and a supporting role in all the other pillars. The Pillars are:

- Pillar 1: Radical economic transformation
- Pillar 2: Decisive spatial transformation
- Pillar 3: Accelerated social transformation
- Pillar 4: Transformation of the state and governance
- Pillar 5: Modernisation of the public service
- Pillar 6: Modernisation of the economy
- Pillar7: Modernisation of human settlements and urban development

Pillar 8: Modernisation of public transport infrastructure

Pillar 9: Re-industrialisation of Gauteng province

Pillar 10: Taking the lead in Africa's new industrial revolution

Gauteng Department of Education Specific Priorities

The key provincial goals and associated pillars that are set for 2014-2019 planning cycle, including the 2015/16 MTEF are:

Goal 1: Improve Learner Performance by delivering Quality education, in innovative learning environments

- Pillar 1: Curriculum and Assessment Development
- Pillar 2: Teacher Provision and Support
- Pillar 3: Leadership and Management

Goal 2: Creating a first class education administration, focused supporting a modern and innovative school and classroom

- Pillar 4: Infrastructure Development and maintenance
- Pillar 5: Planning, finance and resourcing
- Pillar 6: Information and Communication Technology (ICT) in Education

Goal 3: Transform public schooling by addressing barriers to access, equity and redress

- Pillar 7: Social Cohesion
- Pillar 8: School functionality including community Involvement

Goal 4: Increase access to quality pre- and post-schooling educational opportunities

- Pillar 9: Skills Development
- Pillar 10: Access to quality Early Child Development (ECD)

The GDE infrastructure programme supports pillars 1, 4, 6 and 10 more directly through the delivery of new schools, upgrading and refurbishing of existing schools, conversion of existing classrooms into smart classrooms as well as maintenance of schools.

Gauteng Department of Education Intervention

The Province has identified the following challenges in the delivery of quality basic education across the province. These include:

- Limited access to ECD programmes.
- Inadequacies in Literacy, Numeracy and Science
- Access by learners with special needs to quality programmes.
- Lack of resources for basic education.
- Lack of community and parental involvement.
- Basic education not aligned to address youth unemployment and poor transition to higher education or place of work.

To address this, the Province will:

- Increase access to quality ECD.
- Improve the quality of teaching and learning.
- Improve teachers' competence and school management.
- Increase accountability for improved learning.
- Improve the infrastructure and learning materials to support effective education.

The following game-changers have been identified to leverage the above broad goals

- Implement Smart Classrooms with access to computers and broadband internet.
- ECD must be prioritised with two years compulsory before Grade 1.
- Improve teachers' competency, conditions of service and performance management and accountability.

These game-changers are critical at a macro-level to manage the sustained transformation of the education sector in Gauteng.

All projects appearing on the project are linked to specific projected time frames and milestones which mean that the project listed constitute the formal programme for implementation.

Legislative mandate

The department's infrastructure programme is implemented in terms of the mandates and obligations contemplated in the South African Schools Act, 1996, the Public Finance Management Act, 1999, the Occupational Health and Safety Act, 1993, National Building Regulations, Construction Industry Development Board Act, 2000, Government Immovable Asset Management Act, 2007, acts relating to built environment specialists and all other relevant legislation.

2. REVIEW OF THE 2015/16 FINANCIAL YEAR

2.1 Mid-Year performance of the portfolio

In 2015/16 financial year, abudget of R2.6 billion was allocated to address the schools' infrastructure needs. Of the allocated budget, R1.6 billion was allocated to new infrastructure category, R285 million allocated to rehabilition and refurbishment, R286 million allocated to upgrade and addition category and R421 million allocated to maintenance and repairs category.

New Infrastructure

The largest single allocation was made for new infrastructure, because of the 18 new brick and mortar schools that entered the construction phase at the beginning of 2015 calendar year. The assumption was made that 16 of the 18 schools would be completed within this financial year. New Infrastructure has however been the largest underperforming category and the main reasons for the lower than expected performance include the following:

- Three (3) of the projects originally earmarked for construction could not progress because of site inaccessibility;
- Four (4) of the schools referred to above are replacement schools which require the construction of the new brick and mortar buildings on the same site as the existing prefabricated school buildings. The planning and logistical arrangements in this regard have proven to be more time consuming than anticipated; and
- It must further be noted that construction at all schools could only commence after approval of site development plans by local authorities, which also impacted on the commencement dates of actual construction activities on site.

Upgrading and Additions

This category consists of:

- Major additions to existing schools
- The conversion of schools into smart schools
- The provision of grade R classrooms
- The erection of new palisade fencing

The programme for the conversion of schools into smart schools was extended during the financial year as part of the Department's Pillar 6 (ICT in Education).

The grade R programme underperformed due to challenges experienced with the appointment of ACT contractors.

Rehabilitation and renovations

In 2015/16 financial year, a budget of R285 million was allocated to this category and the budget has been adjusted upwards to R467 million. The upwards adjustment could be ascribed to a possible initial underestimation of total projects costs and projected expenditure for the financial year. The inclusion of new requests for service as well as projects not included on the initial Estimates of Capital Expenditure (ECE) to the value of approximately R76 million is also contributing to the expenditure pattern. Most of these projects comprise final accounts not settled in the previous financial year.

Maintenance and repairs

The province has been under pressure to upgrade toilet facilities in numerous schools and a substantial amount of the maintenance allocation has been utilised to finance the special toilet upgrading programme undertaken. A further amount of the maintenance allocation was made available to refurbish grade 12 classrooms at 377 schools as a continuation of the Information and Communication Technology (ICT) in Education initiative. Indications are that the maintenance allocation of R421 million will be utilised in full for the originally intended purpose.

2.2 Overview per Development Corridor

In 2015/16 financial year, the Central Development Corridor received the largest allocation followed by the eastern and northern developmental corridors, mainly because of the number of new school projects iniated in this area. The downwards adjustment in all the corridors is mainly because of the delay in implementation of the new schools programme whilst the upwards adjustment in the northern and western corridors because of the school renovation programme.

Table 2: Budget per Development Corridor

Development Corridor	2015/16 Financial year							
	Main Appropriation	Adjusted Appropriation	Decrease	Increase				
	R′000	R′000	R′000	R′000				
Central Development	789 988	583 576	(206 413)					
Eastern Development	566 279	451 180	(115 099)					
Northern Development	470 983	479 285		8 302				
Southern Development	191 065	116 585	(74 480)					
Western Development	26 887	46 896		20 009				
Across Various Corridors	561 197	495 949	(65 248)					
Total	2 606 399	2 173 470	(461 240)	28 311				

2.3 Performance per corridor

Central Development Corridor:

In 2015/16 financial year, a budget of R790 million is allocated towards the central development corridor, this has been adjusted downwards to R584 million. This mainly due to slower than anticipated progress on the new school category.

Table 3: Central Development Corridor

Category	2015/16 Financial year						
	Main Appropriation	Adjusted Appropriation	Decrease	Increase			
	R′000	R′000	R′000	R′000			
New or Replaced Infrastructure Asset	651 692	368 050	(283 642)				
Renovations & Rehabilitation	120 267	189 227		68 959			
Upgrade and Additions	18 029	26 299		8 207			
Total	789 988	583 576	(283 642)	77 230			

Eastern Development Corridor:

In 2015/16 financial year, a budget of R566 million is allocated towards the eastern development corridor, this has been adjusted downwards to R451 million. This mainly due to slower than anticipated progress on the new school category.

Table 4: Eastern Development Corridor

Category	2015/16 Financial year						
	Main Appropriation	Adjusted Appropriation	Decrease	Increase			
	R′000	R′000	R′000	R′000			
New or Replaced Infrastructure Asset	473 166	284 358	(188 808)				
Renovations & Rehabilitation	62 863	123 553		50 690			
Upgrade and Additions	30 250	43 269		13 019			
Total	566 279	451 180	(188 808)	73 709			

Northern Development Corridor:

In 2015/16 financial year, a budget of R471 million is allocated towards the northern development corridor, this has been adjusted upwards to R479 million mostly because of the Renovations & Rehabilitation and Upgrade and Additions categories.

Table 5: Northern Development Corridor

Category	2015/16 Financial year							
	Main Appropriation	Adjusted Appropriation	Decrease	Increase				
	R′000	R′000	R′000	R′000				
New or Replaced Infrastructure Asset	376 951	331 710	(45 241)					
Renovations & Rehabilitation	72 622	111 584		38 962				
Upgrade and Additions	21 410	35 991		14 581				
Total	470 983	479 285	(45 241)	53 543				

Southern Development Corridor:

In 2015/16 financial year, a budget of R191 million is allocated towards the southern development corridor, this has been adjusted downwards to R117 million.

Table 6: Southern Development Corridor

Category	2015/16 Financial year							
	Main Appropriation	Adjusted Appropriation	Decrease	Increase				
	R′000	R′000	R′000	R′000				
New or Replaced Infrastructure Asset	80 506	59 929	(20 577)					
Renovations & Rehabilitation	19 487	33 600		14 113				
Upgrade and Additions	91 072	23 056	(68 016)					
Total	191 065	116 585	(88 593)	14 113				

Western Development Corridor:

In 2015/16 financial year, a budget of R27 million is allocated towards the western development corridor, this has been adjusted upwards to R47 million, mainly because of the Renovations & Rehabilitation category.

Table 7: Western Development Corridor

Category	2015/16 Financial year						
	Main Appropriation	Adjusted Appropriation	Decrease	Increase			
	R′000	R′000	R′000	R′000			
New or Replaced Infrastructure Asset	10 280	31 166		16 620			
Renovations & Rehabilitation	14 546	8 677	(1 603)				
Upgrade and Additions	2 061	7 054		4 993			
Total	26 887	46 896	(1 603)	21 612			

Projects Spanning Across Various Corridors:

In 2015/16 financial year, a budget of R561 million is allocated towards projects cutting across various development corridor, this has been adjusted upwards or downwards to R458 million, mainly because of the Upgrade and Additions category.

Table 8: Projects Spanning Across Various Development Corridors

Category	2015/16 Financial year			
	Main Appropriation	Adjusted Appropriation	Decrease	Increase
	R′000	R′000	R′000	R′000
New or Replaced Infrastructure Asset	16 740	16 740	-	-
Upgrade and Additions	123 248	58 000	(65 248)	
Maintenance and Repairs	421 209	421 209	-	-
Total	561 197	495 949	(65 248)	-

Pictures

Braamfischerville Primary School



Chief Albert Lethuli Primary School



Soshanguve Secondary School



No.	Project Classification	Project name	Project description/ type of structure	GIS Co-ordinates (Latitude)	GIS Co-ordinates (Longitude)	Project status	Implementing Department / Agent
1. Nev	v or Replaced Infrastruc	ture Asset					
1	New or Replaced	Barcelona / Sazakela	School - Primary - ACT	-26.108	28.457	Final Account	Education
	Infrastructure Asset						
2	New or Replaced	Bophelong Secondary	School - Secondary -BM	-26.691	27.785	Construction	Infrastructure Development
3	Infrastructure Asset New or Replaced	Bramfischerville Primary	School - Primary - BM	To be Identified	To be Identified	Construction	Infrastructure Development
Ü	Infrastructure Asset	No 2	School Hilling Div	lo bo idominod	To be radiffied	Construction	minusirocioro porolopinom
3LN2	New or Replaced	Bramfischerville Secondary	School - Secondary -BM	To be Identified	To be Identified	Construction	Infrastructure Development
	Infrastructure Asset	No 4					
5	New or Replaced Infrastructure Asset	Bramfischerville Secondary No 4	School - Secondary -BM	To be Identified	To be Identified	Construction	Infrastructure Development
6	New or Replaced	Bryanston / Sunninghill	School - Primary - ACT	To be Identified	To be Identified	Final Account	 Education
0	Infrastructure Asset	brydnsion / Sommigmi	School Filling Act	lo bo idominod	To be facilitied	Tillal Accoons	Luocunon
7	New or Replaced	Buhle Park Primary School	School - Primary - BM	-26.292	28.199	Final Account	Infrastructure Development
	Infrastructure Asset						
8	New or Replaced	Centurion	School - Primary - ACT	To be Identified	To be Identified	Final Account	Education
10	Infrastructure Asset New or Replaced	Chief A Luthuli Primary	School - Secondary -BM	To be Identified	To be Identified	Construction	Infrastructure Development
10	Infrastructure Asset	No. 2	School Secondary DM	lo be identified	To be identified	Construction	minusirocioro bevelopinioni
	New or Replaced	Organisational Support	Various	To be Identified	To be Identified	Construction	Infrastructure Development
	Infrastructure Asset						
11	New or Replaced	Diepsloot	School - Primary - ACT	To be Identified	To be Identified	Final Account	Education
14	Infrastructure Asset New or Replaced	DR W.K Du Plessis LSEN	School - Specialised - BM	-26.230	28.441	Docian	Infrastructure Development
14	Infrastructure Asset	DIV M'V DO LIG2212 F2FIA	(Replacement)	-20.230	20.441	Design	illitustroctore pevelopitietti
15	New or Replaced	Eldorado Park Primary	School - Primary - BM	-26.295	27.898	Cancelled	Infrastructure Development
	Infrastructure Asset	School	·				·
30	New or Replaced	Magaliesburg hostel:rural	Hostel - BM	-26.185	27.967	Final Account	
17	Infrastructure Asset	learners	C-bl Di DM	T. L. IJ:::::J	T. L. 1J: (: . J	C	l-ftt Davidania
17	New or Replaced Infrastructure Asset	Everest Primary School	School - Primary - BM (Replacement)	To be Identified	To be Identified	Construction	Infrastructure Development
18	New or Replaced	EW Hobbs Primary School	School - Primary - BM	-26.291	27.921	Design	Infrastructure Development
	Infrastructure Asset	,	(Replacement)			, v	·
20	New or Replaced	Fochville Secondary	School - Secondary - BM	-26.491	27.469	Final Account	Infrastructure Development
01	Infrastructure Asset	For long Bull CC	Ch. I CI DM	07.000	07.004	Find Annual Deb	laforation Declaration
21	New or Replaced Infrastructure Asset	Freedom Park SS	School - Secondary - BM	-26.299	27.934	Final Account Paid	Infrastructure Development
LN2	New or Replaced	Ga Rankuwa Primary	School - Primary - BM	To be Identified	To be Identified	Construction	Infrastructure Development
	Infrastructure Asset	,	,				
22	New or Replaced	Ga Rankuwa Primary	School - Primary - BM	To be Identified	To be Identified	Construction	Infrastructure Development
	Infrastructure Asset			- 1 11 .6 1	- 1 11 .6 1	- I	
23	New or Replaced Infrastructure Asset	Glenvista/ Mulbarton/ Glenanda	School - Primary - ACT	To be Identified	To be Identified	Final Account	Education
LN2	New or Replaced	Julius Sebolai Primary	School - Primary - BM	-26.194	27.873	Construction	Infrastructure Development
	Infrastructure Asset	School	(Replacement)				
24	New or Replaced	Julius Sebolai Primary	School - Primary - BM	-26.194	27.873	Construction	Infrastructure Development
	Infrastructure Asset	School	(Replacement)	0.4.75	07.040	- I	
31	New or Replaced Infrastructure Asset	Mahareng / Tshepiso	School - Secondary - ACT	-26.675	27.869	Final Account	Education
32	New or Replaced	Mamelodi East	School - Primary - BM	-25.724	28.438	Final Account	Infrastructure Development
UL.	Infrastructure Asset	P.S. (Impendulo Primary School)	School Hilling Bill	23.721	20.100	Tillul Account	minusirocioro povolopnioni
LN2	New or Replaced	Mayibuye Primary	School - Primary - BM	-26.033	28.162	Construction	Infrastructure Development
00	Infrastructure Asset		C. I. D	04.000	00.1/6		
33	New or Replaced	Mayibuye Primary	School - Primary - BM	-26.033	28.162	Construction	Infrastructure Development
	Infrastructure Asset						

Total Project Cost	Project Start date	Projected	Development	Funding Source	Programme	2015/16 Fi	
		Completion date	Corridor			Main Appropriation	Adjusted Appropriation
29,322,000	17-0ct-14	30-Jun-15	Eastern	Education Infrastructure Grant	Program 6	1,000	6,341
77,290,676	23-Jun-15	1-Apr-16	Southern	Education Infrastructure Grant	Program 6	77,291	44,897
70,415,967	27-Jan-15	31-Dec-15	Central	Education Infrastructure Grant	Program 6	70,415	68,625
90,000,000	30-Apr-17	30-Mar-18	Central	Education Infrastructure Grant	Program 6	47,444	00,023
						·	2.000
90,000,000	30-Apr-17	30-Mar-18	Central	Equitable Share	Program 6	32,364	2,000
29,619,000	17-0ct-14	30-Jun-15	Central	Education Infrastructure Grant	Program 6	2,000	6,341
72,340,112	2-0ct-13	12-Jan-15	Eastern	Education Infrastructure Grant	Program 6	1,350	10,991
29,333,000	17-0ct-14	30-Jun-15	Northern	Education Infrastructure Grant	Program 6	1,000	6,341
92,867,543	13-Feb-15	31-Dec-15	Eastern	Education Infrastructure Grant	Program 6	92,867	89,885
1,584	1-Apr-15	31-Mar-16	Various	Education Infrastructure Grant	Program 6	-	1,584
29,930,000	17-0ct-14	30-Jun-15	Central	Education Infrastructure Grant	Program 6	2,000	6,341
227,700,000	15-Mar-16	15-Nov-18	Eastern	Education Infrastructure Grant	Program 6	1,969	2,000
-	Cancelled	Cancelled	Central	Equitable Share	Program 6	2,776	-
148,217,376	8-May-12	31-Aug-15	Western	Education Infrastructure Grant	Program 6	2,670	2,670
73,325,287	26-Mar-15	20-Nov-16	Central	Education Infrastructure Grant	Program 6	45,000	29,922
90,000,000	15-Mar-16	15-Dec-17	Central	Equitable Share	Program 6	2,776	500
68,506,000	25-Sep-13	1-Sep-14	Western	Education Infrastructure Grant	Program 6	2,050	6,814
57,206,843	9-Apr-13	30-Apr-14	Central	Education Infrastructure Grant	Program 6	1,430	1,802
92,117,464	11-Mar-15	30-Jul-16	Northern	Education Infrastructure Grant	Program 6	58,843	-
92,117,464	11-Mar-15	30-Jul-16	Northern	Equitable Share	Program 6	33,274	49,185
29,333,000	17-0ct-14	30-Jun-15	Central	Education Infrastructure Grant	Program 6	2,000	6,341
77,830,038	26-Mar-15	30-Jul-16	Central	Education Infrastructure Grant	Program 6	29,683	20,830
77,830,038	26-Mar-15	30-Jul-16	Central	Equitable Share	Program 6	48,147	-
29,333,000	17-0ct-14	30-Jun-15	Southern	Education Infrastructure Grant	Program 6	1,000	6,341
58,655,000	8-Apr-13	31-Jul-14	Northern	Education Infrastructure Grant	Program 6	1,168	10,454
							,
92,914,348	9-Apr-17	10-Mar-18	Central	Education Infrastructure Grant	Program 6	52,520	-
92,914,348	9-Apr-17	10-Mar-18	Central	Equitable Share	Program 6	36,303	-

No.	Project Classification	Project name	Project description/ type	GIS Co-ordinates	GIS Co-ordinates	Project status	Implementing
			of structure	(Latitude)	(Longitude)	•	Department / Agent
LN2	New or Replaced	Menzi (Langaville) Primary	School - Primary - BM	-26.328	28.396	Construction	Infrastructure Development
LINZ	Infrastructure Asset	School	(Replacement)	-20.320	20.370	CONSTRUCTION	Illirastructure Developmeni
35	New or Replaced	Menzi (Langaville) Primary	School - Primary - BM	-26.328	28.396	Construction	Infrastructure Development
03	Infrastructure Asset	School	(Replacement)	20.020	20.070	Construction	minashociore bevelopinem
36	New or Replaced	Merafong — Khutsong South	School - Primary - ACT	To be Identified	To be Identified	Final Account	 Education
00	Infrastructure Asset	Phase 2 (Ext 5)	School Hilliary Act	lo bo idollillod	lo bo idolililod	Tillal Account	Labeanon
37	New or Replaced	Montana / Overkruin	School - Secondary - ACT	To be Identified	To be Identified	Final Account	Education
	Infrastructure Asset		, ,				
39	New or Replaced	Moses Kotane Primary	School - Primary - BM	-26.328	28.396	Construction	Infrastructure Development
	Infrastructure Asset	,	(Replacement)				·
LN2	New or Replaced	Moses Kotane Primary	School - Primary - BM	-26.328	28.396	Construction	Infrastructure Development
	Infrastructure Asset		(Replacement)				·
41	New or Replaced	Naturena Primary School	School - Primary - BM	-26.294	27.956	Final Account	Infrastructure Development
	Infrastructure Asset	no 2					
42	New or Replaced	Nellmapius Secondary No 1	School - Secondary -BM	To be Identified	To be Identified	Construction	Infrastructure Development
	Infrastructure Asset						
LN2	New or Replaced	Nellmapius Secondary No 1	School - Secondary -BM	-26.188	27.843	Construction	Infrastructure Development
	Infrastructure Asset						
45	New or Replaced	Nkone Maruping Primary	School - Primary - BM	To be Identified	To be Identified	Construction	Infrastructure Development
	Infrastructure Asset	School	(Replacement)				
LN2	New or Replaced	Nkone Maruping Primary	School - Primary - BM	-26.188	27.843	Construction	Infrastructure Development
	Infrastructure Asset	School	(Replacement)				
46	New or Replaced	Nokuthula Special School	School - Specialised	-26.116	28.084	Construction	Infrastructure Development
	Infrastructure Asset						
49	New or Replaced	Northriding High Secondary	School - Secondary - BM	-26.045	27.969	Final Account	Infrastructure Development
	Infrastructure Asset	a			07.007	5. 1.	
50	New or Replaced	Obed Mosiane Primary	School - Primary - BM	-26.218	27.836	Final Account	Infrastructure Development
LNO	Infrastructure Asset	School (Doornkop)	Clark Carala Du	To be the effect	T. L. H. eft. l	Contraction	I fortant of Development
LN2	New or Replaced	Olievenhoutbosch Secondary	School - Secondary -BM	To be Identified	To be Identified	Construction	Infrastructure Development
<i>r</i> 1	Infrastructure Asset	No.2 Olievenhoutbosch Secondary	Charl Caradan, DM	To be Identified	To be Identified	Camatanatian	Infrastrustura Davidsonorat
51	New or Replaced Infrastructure Asset	No.2	School - Secondary -BM	to be identified	To be identified	Construction	Infrastructure Development
52	New or Replaced	Oosrand Secondary School	School - Secondary - BM	-26.230	28.223	Construction	Infrastructure Development
JZ	Infrastructure Asset	Oosiuliu Seconduly School	(Replacement)	-20.230	20.223	Construction	Illinusirociore Developinem
53	New or Replaced	Organisational Support	Various	To be Identified	To be Identified	Construction	Infrastructure Development
50	Infrastructure Asset	Organisanonai Soppori	Tullous	lo bo idollillod	lo bo idollillod	Construction	minasirocioro bovolopinom
54	New or Replaced	Palmridge/Eden Park	School - Secondary - BM	-26.404	28.148	Final Account Paid	Infrastructure Development
٠.	Infrastructure Asset	Secondary School	Sures Secondary 2	20.101	2011 10	7 7	I I I I I I I I I I I I I I I I I I I
56	New or Replaced	Pennyville Primary School	School - Primary - BM	To be Identified	To be Identified	Design	Infrastructure Development
	Infrastructure Asset	, ,	,				·
59	New or Replaced	Polokong Primary School	School - Primary - BM	-26.572	27.823	Final Account	Infrastructure Development
	Infrastructure Asset						·
61	New or Replaced	Provision for land cost	Various	To be Identified	To be Identified	Construction	Education
	Infrastructure Asset						
62	New or Replaced	Ramaphosa	School - Primary - ACT	-26.537	28.361	Final Account	Education
	Infrastructure Asset						
63	New or Replaced	Ratanda Ext 23	School - Primary - ACT	To be Identified	To be Identified	Final Account	Education
	Infrastructure Asset						
64	New or Replaced	Refilwe, Rethabiseng	School - Primary - ACT	To be Identified	To be Identified	Final Account	Education
	Infrastructure Asset						
65	New or Replaced	Rethabiseng Primary No. 2	School - Primary - BM	To be Identified	To be Identified	Construction	Infrastructure Development
	Infrastructure Asset						
LN2	New or Replaced	Rethabiseng Primary No. 2	School - Primary - BM	To be Identified	To be Identified	Construction	Infrastructure Development
/7	Infrastructure Asset	D 11 D: /		T 1 11 26 1	T 1 11 25 1		
67	New or Replaced	Roodekop Primary (was	School - Primary - BM	To be Identified	To be Identified	Construction	Infrastructure Development
	Infrastructure Asset	Rondebult)		<u> </u>			

Total Project Cost	Project Start date	Projected	Development	Funding Source	Programme	2015/16 Fi	nancial Year
		Completion date	Corridor			Main Appropriation	Adjusted Appropriation
87,746,940	18-Feb-15	30-Jun-16	Eastern	Education Infrastructure Grant	Program 6	56,700	45,593
87,746,940	18-Feb-15	30-Jun-16	Eastern	Equitable Share	Program 6	31,046	-
28,702,000	17-0ct-14	30-Jun-15	Western	Education Infrastructure Grant	Program 6	1,000	6,341
29,333,000	17-0ct-14	30-Jun-15	Northern	Education Infrastructure Grant	Program 6	1,000	6,341
92,914,348	24-Mar-15	30-Jul-16	Central	Education Infrastructure Grant	Program 6	34,670	52,144
92,914,348	24-Mar-15	30-Jul-16	Central	Equitable Share	Program 6	58,244	-
69,665,905	9-Apr-13	11-Sep-14	Central	Education Infrastructure Grant	Program 6	2,860	8,200
89,186,686	13-Mar-15	8-Nov-15	Northern	Education Infrastructure Grant	Program 6	55,041	86,187
89,186,686	13-Mar-15	8-Nov-15	Northern	Equitable Share	Program 6	34,146	-
71,716,260	8-May-15	30-Aug-16	Central	Education Infrastructure Grant	Program 6	41,890	36,067
71,716,260	8-May-15	30-Aug-16	Central	Equitable Share	Program 6	29,826	-
285,383,764	5-Mar-15	23-May-17	Central	Education Infrastructure Grant	Program 6	100,000	100,000
69,241,338	26-Nov-12	30-Aug-13	Central	Education Infrastructure Grant	Program 6	1,430	200
58,956,525	19-Mar-14	20-Apr-15	Central	Education Infrastructure Grant	Program 6	1,670	13,555
96,002,469	24-Aug-15	30-0ct-16	Eastern	Education Infrastructure Grant	Program 6	-	8,897
96,002,469	24-Aug-15	30-0ct-16	Eastern	Equitable Share	Program 6	96,002	48,182
103,626,054	30-Aug-13	30-0ct-15	Eastern	Education Infrastructure Grant	Program 6	2,670	25,464
3,888,000	1-Apr-15	31-Mar-16	Various	Equitable Share	Program 6	3,888	3,888
69,324,972	15-Nov-12	15-Jan-14	Eastern	Education Infrastructure Grant	Program 6	810	-
90,000,000	15-Apr-17	15-Mar-18	Eastern	Equitable Share	Program 6	2,776	-
51,845,848	1-Dec-08	24-Nov-10	Southern	Education Infrastructure Grant	Program 6	1,215	1,200
10,552,000	1-Apr-15	31-Mar-16	Various	Equitable Share	Program 6	10,552	10,552
24,652,000	17-0ct-14	30-Jun-15	Eastern	Education Infrastructure Grant	Program 6	1,000	6,341
25,283,000	17-0ct-14	30-Jun-15	Southern	Education Infrastructure Grant	Program 6	1,000	6,341
21,658,000	17-0ct-14	30-Jun-15	Western	Education Infrastructure Grant	Program 6	2,275	6,341
97,814,652	13-Feb-15	30-Apr-16	Northern	Education Infrastructure Grant	Program 6	62,030	71,332
97,814,652	13-Feb-15	30-Apr-16	Northern	Equitable Share	Program 6	35,785	-
86,971,836	18-Feb-15	30-Jul-16	Eastern	Equitable Share	Program 6	86,971	29,843

No.	Project Classification	Project name	Project description/ type	GIS Co-ordinates	GIS Co-ordinates	Project status	Implementing
NU.	r tojeci ciussiliculion	r rojeci nume	of structure	(Latitude)	(Longitude)	riojeci siulos	Department / Agent
			or shociote	(Lumoue)	(Longitude)		Department / Agent
68	New or Replaced	Rotara School	School - Specialised	-26.576	27.947	Design	Infrastructure Development
00	Infrastructure Asset	Rolard School	(Replacement)	20.57 0	27.717	Dosigii	minusirocioro bovolopinom
69	New or Replaced	Rust-Ter-Vaal Secondary	School - Secondary -BM	To be Identified	To be Identified	Design	Infrastructure Development
	Infrastructure Asset	School	(Replacement)				
71	New or Replaced	Sikhulisile Primary School	School - Primary - BM	-25.662	28.737	Final Account	Infrastructure Development
	Infrastructure Asset	,	(Replacement)				·
72	New or Replaced	Site feasibility study	Various	To be Identified	To be Identified	Construction	Infrastructure Development
	Infrastructure Asset						
73	New or Replaced	Sizuzile Primary School	School - Primary - BM	-26.214	27.776	Design	Infrastructure Development
	Infrastructure Asset		(Replacement)				
74	New or Replaced	Slovoville Primary	School - Primary - BM	To be Identified	To be Identified	Final Account	Infrastructure Development
	Infrastructure Asset						
76	New or Replaced	Soshanguve East Secondary	School - Secondary -BM	To be Identified	To be Identified	Construction	Infrastructure Development
	Infrastructure Asset						
LN2	New or Replaced	Soshanguve East Secondary	School - Secondary -BM	To be Identified	To be Identified	Construction	Infrastructure Development
7.5	Infrastructure Asset	C D: C	C.I. I. D.: ACT	T 1 11 eft 1	T 1 11 eft 1	r. I.A	EL e
75	New or Replaced	Soshanguve Primary School	School - Primary - ACT	To be Identified	To be Identified	Final Account	Education
77	Infrastructure Asset		Clark Diagram ACT	T. L. H. offer	T. L. H. eft. l	Final Annual	Flores
77	New or Replaced Infrastructure Asset	South Corridor — Southerm Suburbs (Mondeor,	School - Primary - ACT	To be Identified	To be Identified	Final Account	Education
	IIIIIusiruciule Assei	Ridgeway and Surrounds)					
78	New or Replaced	Steve Bikoville Primary	School - Primary - BM	-25.370	28.317	Final Account Paid	Infrastructure Development
70	Infrastructure Asset	School (Fan Jan)	School - Hillidiy - Divi	25.570	20.517	Tillul Account Tulu	Illingshociole pevelopinem
80	New or Replaced	Tinasonke Primary	School - Primary - BM	To be Identified	To be Identified	Construction	Infrastructure Development
00	Infrastructure Asset	Tinasonko Tinnary	School Filling Diff	lo bo idominod	To be identified	Construction	minusirocioro bovolopinom
82	New or Replaced	Tswelopele	School - Primary - ACT	To be Identified	To be Identified	Final Account	 Education
	Infrastructure Asset		,				
84	New or Replaced	Weltevreden Park	School - Primary - ACT	To be Identified	To be Identified	Final Account	Education
	Infrastructure Asset		,				
85	New or Replaced	Westonaria Borwa Primary	School - Primary - BM	-26.187	28.391	Design	Infrastructure Development
	Infrastructure Asset	School					
Total f	for New or Replaced Info	rastructure Asset					
2. Upg	grading and Additions						
1	Upgrading and Additions	Albertina Sisulu Primary	School - Primary Grade R - ACT	To be Identified	To be Identified	Final Account	Infrastructure Development
2	Upgrading and Additions	Alberton Primary	School - Primary Grade R - ACT	-26.268	28.123	Final Account	Infrastructure Development
3	Upgrading and Additions	Alexandra Secondary School	School - Secondary - smart	-26.104	28.088	Construction	Infrastructure Development
			classrooms				
4	Upgrading and Additions	Alston Primary	School - Primary Grade R - ACT	-26.305	28.182	Final Account	Infrastructure Development
5	Upgrading and Additions	Bakerton Primary	School - Primary Grade R - ACT	-26.227	28.477	Final Account	Infrastructure Development
6	Upgrading and Additions	Bapsfontein Primary School	School - Primary - Septic tanks	-26.000	28.428	Final Account paid	Infrastructure Development
7	Upgrading and Additions	Barrage Farm Primary	School - Primary Fencing	-26.764	27.679	Construction	Infrastructure Development
		School				_	
8	Upgrading and Additions	Bathabile Primary	School - Primary Grade R - ACT	-25.910	28.087	Final Account	Infrastructure Development
9	Upgrading and Additions	Batloung Primary	School - Primary Grade R - ACT	-26.585	27.837	Final Account	Infrastructure Development
10	Upgrading and Additions	Bernard Isaacs Primary	School - Primary Grade R - ACT	-26.188	27.977	Final Account	Infrastructure Development
11	Upgrading and Additions	Boitumelong Secondary	School - Secondary - smart	-26.003	28.238	Cancelled	Infrastructure Development
10	Handan and Albert	School	classrooms	2/ 017	20 207	Cinal Assa	Information Designation
12	Upgrading and Additions	Bojelong Primary	School - Primary Grade R - ACT	-26.017	28.207	Final Account	Infrastructure Development
13 14	Upgrading and Additions	Bophelong Primary Boschkop Prim-grade R	School - Primary Grade R - ACT School - Primary Grade R - BM	-26.693 -25.857	27.802 28.499	Final Account	Infrastructure Development
14 15	Upgrading and Additions Upgrading and Additions	Botebo Tsebo Secondary	School - Secondary Fencing	-25.857	27.834	Design Construction	Infrastructure Development Infrastructure Development
15 16	Upgrading and Additions	Bovet Primary School	School - Primary - smart	-26.300	28.108	Construction	Infrastructure Development
10	opgrading and Additions	Bover i minury School	classrooms	20.110	20.100	CONSTRUCTION	minasirociore pevelopinelli
17	Upgrading and Additions	Braamfischer Primary	School - Primary Grade R - ACT	To be Identified	To be Identified	Final Account	Infrastructure Development
-17	Popularing and Adminora	Pradminischor / minury	School Filling Olddon Act	I to no idonililod	I to no idolimilou	I mui Account	mmasmocroro Dovolopinolli

Total Project Cost	Project Start date	Projected	Development	Funding Source	Programme	2015/16 Fi	nancial Year
		Completion date	Corridor			Main	Adjusted
						Appropriation	Appropriation
200,000,000	15-Mar-16	15-Jun-18	Western	Equitable Share	Program 6	3,776	2,398
90,000,000	30-Jun-16	30-Jun-17	Southern	Equitable Share	Program 6	-	1,150
52,795,692	11-Nov-08	4-Nov-11	Northern	Education Infrastructure Grant	Program 6	810	7,000
2,300,000	1-Apr-15	31-Mar-16	Various	Equitable Share	Program 6	2,300	2,300
90,000,000	15-Mar-16	15-Nov-17	Eastern	Equitable Share	Program 6	5,164	2,500
66,651,000	14-Nov-12	28-Jul-14	Central	Education Infrastructure Grant	Program 6	1,025	2,500
91,530,381	12-Feb-15	31-Dec-15	Northern	Education Infrastructure Grant	Program 6	56,940	88,530
91,530,381	12-Feb-15	31-Dec-15	Northern	Equitable Share	Program 6	34,590	-
22,409,000	17-0ct-14	30-Jun-15	Northern	Education Infrastructure Grant	Program 6	2,000	6,341
22,295,000	17-0ct-14	30-Jun-15	Central	Education Infrastructure Grant	Program 6	2,000	6,341
58,842,232	9-Apr-13	3-0ct-13	Northern	Education Infrastructure Grant	Program 6	324	-
87,621,777	30-Apr-17	30-Mar-18	Eastern	Equitable Share	Program 6	87,622	2,000
22,295,000	17-0ct-14	30-Jun-15	Eastern	Education Infrastructure Grant	Program 6	5,219	6,341
20,602,000	17-0ct-14	30-Jun-15	Central	Education Infrastructure Grant	Program 6	3,219	6,341
90,000,000	15-Mar-16	15-Nov-17	Western	Equitable Share	Program 6	2,775	5,000
	I		I			1,613,601	1,091,953
					1		
437,000	30-Nov-14	10-Mar-15	Eastern	Equitable Share	Program 6	16	-
873,000	30-Nov-14	10-Mar-15	Eastern	Equitable Share	Program 6	16	-
87,000,000	30-Nov-15	30-Jul-16	Central	Equitable Share	Program 6	-	519
873,000	30-Nov-14	10-Mar-15	Eastern	Equitable Share	Program 6	16	-
1,310,000	30-Nov-14	10-Mar-15	Eastern	Equitable Share	Program 6	16	-
944,727	5-Mar-13	23-May-13	Eastern	Equitable Share	Program 6	_	31
1,500,000	30-May-15	30-Sep-15	Southern	Equitable Share	Program 6	-	1,500
873,000	30-Nov-14	10-Mar-15	Northern	Equitable Share	Program 6	16	
437,000	30-Nov-14	10-Mar-15	Southern	Equitable Share	Program 6	16	-
437,000	30-Nov-14	10-Mar-15	Central	Equitable Share	Program 6	16	_
2,224,971	Cancelled	Cancelled	Eastern	Equitable Share	Program 6	4,618	2,039
~,~~ ',,, '	Santoniou	Saliconou	20310111		. 10914111 0	1,010	2,007
437,000	30-Nov-14	10-Mar-15	Eastern	Equitable Share	Program 6	16	-
437,000	30-Nov-14	10-Mar-15	Southern	Equitable Share	Program 6	16	-
4,600,000	28-Feb-16	30-Aug-16	Northern	Equitable Share	Program 6	1,121	1,050
1,200,000	30-May-15	30-Sep-15	Southern	Equitable Share	Program 6	1,215	1,396
88,000,000	30-Nov-15	30-Jul-16	Central	Equitable Share	Program 6		325
437,000	30-Nov-14	10-Mar-15	Central	Equitable Share	Program 6	16	-

No.	Project Classification	Project name	Project description/ type	GIS Co-ordinates	GIS Co-ordinates	Project status	Implementing
			of structure	(Latitude)	(Longitude)		Department / Agent
18	Upgrading and Additions	Brandvlei Primary Farm	School - Primary Grade R - ACT	-26.135	27.595	Final Account	Infrastructure Development
		School					
19	Upgrading and Additions	Brooklyn Primary School	School - Primary Grade R - ACT	-25.764	28.243	Final Account	Infrastructure Development
20	Upgrading and Additions	Bryandale Primary	School - Primary Grade R - ACT	-26.051	28.006	Final Account	Infrastructure Development
21	Upgrading and Additions	Burger Right Primary School	School - Primary Fencing	-25.751	28.159	Final Account	Infrastructure Development
22	Upgrading and Additions	Buyani Primary	School - Primary Grade R - ACT	-26.420	27.861	Final Account	Infrastructure Development
23	Upgrading and Additions	Chivirikani Primary-grade R	School - Primary Grade R - BM	-26.389	28.160	Design	Infrastructure Development
24	Upgrading and Additions	Chokoe Primary-grade R	School - Primary Grade R - BM	-25.647	28.530	Design	Infrastructure Development
25	Upgrading and Additions	Clapham High School	School - Secondary - Full service school	-25.732	28.243	Construction	Infrastructure Development
26	Upgrading and Additions	Con Amore School-grade R	School - Primary Grade R - BM	-26.100	28.201	Construction	Infrastructure Development
27	Upgrading and Additions	Cosmo City Junior	School - Primary Grade R - ACT	-26.019	27.930	Final Account	Infrastructure Development
28	Upgrading and Additions	Cosmo City West Primary	School - Primary Grade R - ACT	-26.029	27.921	Final Account	Infrastructure Development
29	Upgrading and Additions	Crown Reef Primary School	School - Primary Grade R - ACT	-26.210	28.017	Final Account	Infrastructure Development
30	Upgrading and Additions	Dalpark Secondary School	School - Secondary - smart classrooms	-26.239	28.316	Construction	Infrastructure Development
31	Upgrading and Additions	Dan Pharasi Primary School	School - Primary Grade R - BM	-26.113	28.478	Final Account	Infrastructure Development
32	Upgrading and Additions	Dan Radebe Primary	School - Primary Grade R - ACT	-26.382	28.415	Final Account	Infrastructure Development
33	Upgrading and Additions	Daveyton Intermediate	School - Primary Grade R - ACT	-26.156	28.409	Final Account	Infrastructure Development
34	Upgrading and Additions	David Hellen Peta	School - Secondary Fencing	-25.780	28.070	Final Account	Infrastructure Development
0.5	II b Lalbo	Secondary School		07.101	00.004	F. 14	
35	Upgrading and Additions	Deltaparkskool	School - Primary Grade R - ACT	-26.121	28.004	Final Account	Infrastructure Development
36	Upgrading and Additions	Denver Primary	School - Primary Grade R - ACT	-26.206	28.092	Final Account	Infrastructure Development
37	Upgrading and Additions	Diodi Primary	School - Primary Grade R - ACT	-26.265	27.852	Final Account	Infrastructure Development
38	Upgrading and Additions	Dominican LSEN School	School - Special	-25.404	28.256	Identified	Infrastructure Development
39	Upgrading and Additions	Dr Harry Gwala Secondary School	School - Secondary - smart classrooms	-26.116	28.480	Design	Infrastructure Development
40	Upgrading and Additions	DR I M Monare Primary	School - Primary Fencing	-25.711	28.362	Final Account paid	Infrastructure Development
41	Upgrading and Additions	Dr Mathole Motshekga Primary	School - Primary Grade R - ACT	-26.020	28.175	Final Account	Infrastructure Development
42	Upgrading and Additions	Duduza Primary	School - Primary Fencing	-26.370	28.410	Construction	Infrastructure Development
43	Upgrading and Additions	Dzata (Zhata) Primary School	School - Primary Fencing	-26.232	27.900	Construction	Infrastructure Development
44	Upgrading and Additions	Ebomini Primary	School - Primary Fencing	-25.984	28.202	Design	Infrastructure Development
45	Upgrading and Additions	Ebuhleni Primary	School - Primary Grade R - ACT	-26.246	27.827	Final Account	Infrastructure Development
46	Upgrading and Additions	Eldorado Park Primary	School - Primary Grade R - ACT	-26.295	27.898	Final Account	Infrastructure Development
47	Upgrading and Additions	Eldridge Primary	School - Primary Grade R - ACT	-26.297	27.920	Final Account	Infrastructure Development
48	Upgrading and Additions	Ema Primary School	School - Primary Grade R - BM	-25.483	28.046	Final Account	Infrastructure Development
49	Upgrading and Additions	Ematsheni Primary School	School - Primary - Septic tanks	-26.042	28.483	Final Account	Infrastructure Development
50	Upgrading and Additions	Emmanuel Primary	School - Primary Grade R - ACT	-26.676	27.883	Final Account	Infrastructure Development
51	Upgrading and Additions	Endicott Primary	School - Primary Grade R - ACT	-26.288	28.592	Final Account	Infrastructure Development
52	Upgrading and Additions	Entandweni Primary School	School - Primary Grade R - BM	-26.233	27.860	Final Account	Infrastructure Development
53	Upgrading and Additions	Entuthukweni Primary	School - Primary Grade R - ACT	-26.161	27.791	Final Account	Infrastructure Development
54	Upgrading and Additions	Erasmia Primary	School - Primary Grade R - ACT	-25.814	28.096	Final Account	Infrastructure Development
55	Upgrading and Additions	Esibonelwesihle Secondary School	School - Secondary Fencing	-26.371	28.404	Final Account	Infrastructure Development
56	Upgrading and Additions	Esithebeni Primary	School - Primary Grade R - ACT	-26.247	27.842	Final Account	Infrastructure Development
57	Upgrading and Additions	EW Hobbs Primary School	School - Primary Fencing	-26.291	27.921	Design	Infrastructure Development
58	Upgrading and Additions	Fadimeha Primary	School - Primary Grade R - ACT	-26.550	27.861	Final Account	Infrastructure Development
59	Upgrading and Additions	Faranani Primary	School - Primary Grade R - ACT	-26.275	27.807	Final Account	Infrastructure Development
60	Upgrading and Additions	Fatlhogang Primary	School - Primary Grade R - ACT	-25.396	28.169	Final Account	Infrastructure Development
61	Upgrading and Additions	Felicitas LSEN School	School - Special	-26.244	28.380	Identified	Infrastructure Development
62	Upgrading and Additions	Fontanus Secondary School	School - Secondary - smart	-26.239	27.823	Construction	Infrastructure Development
63	Upgrading and Additions	Forest High	classrooms School - Secondary Fencing	-26.251	28.043	Construction	Infrastructure Development
		-					Infrastructure Development
64	Upgrading and Additions	Fountain Five Primary	School - Primary Grade R - ACT	-26.557	28.328	Final Account	Intrastructure Develo

Total Project Cost	Project Start date	Projected	Development	Funding Source	Programme	2015/16 Fi	nancial Year
		Completion date	Corridor			Main	Adjusted
						Appropriation	Appropriation
437,000	30-Nov-14	10-Mar-15	Western	Equitable Share	Program 6	16	
437,000	30-Nov-14	10-Mar-15	Northern	Equitable Share	Program 6	16	
437,000	30-Nov-14	10-Mar-15	Central	Equitable Share	Program 6	16	
74,989	23-0ct-13	20-Mar-14	Northern	Equitable Share	Program 6	_	Į.
873,000	30-Nov-14	10-Mar-15	Central	Equitable Share	Program 6	16	
4,600,000	28-Feb-16	30-Aug-16	Eastern	Equitable Share	Program 6	915	1,050
4,600,000	28-Feb-16	30-Aug-16	Northern	Equitable Share	Program 6	1,804	1,050
6,601,296	21-Sep-15	21-Sep-16	Northern	Equitable Share	-	1,685	4,500
0,001,270	21-36p-13	21-36μ-10	Nomicin	Equitable State	Program 6	1,003	4,300
2,659,000	31-Mar-15	30-Nov-15	Eastern	Equitable Share	Program 6	2,154	1,232
873,000	30-Nov-14	10-Mar-15	Central	Equitable Share	Program 6	16	
437,000	30-Nov-14	10-Mar-15	Central	Equitable Share	Program 6	16	
437,000	30-Nov-14	10-Mar-15	Central	Equitable Share	Program 6	16	
44,000,000	30-Nov-15	30-Jul-16	Eastern	Equitable Share	Program 6	-	419
1,610,470	16-Aug-11	12-Feb-12	Eastern	Equitable Share	Program 6	-	31
437,000	30-Nov-14	10-Mar-15	Eastern	Equitable Share	Program 6	16	
873,000	30-Nov-14	10-Mar-15	Eastern	Equitable Share	Program 6	16	
383,175	23-0ct-13	20-Mar-14	Northern	Equitable Share	Program 6	-	18
427,000	30-Nov-14	10-Mar-15	Central	Equitable Share	Drogram /	16	
437,000				· ·	Program 6		
873,000	30-Nov-14	10-Mar-15	Central	Equitable Share	Program 6	16	
437,000	30-Nov-14	10-Mar-15	Central	Equitable Share	Program 6	16	
40,000,000	1-Aug-16	1-Sep-17	Northern	Equitable Share	Program 6	-	2,000
50,000,000	30-Jun-16	30-Jun-17	Eastern	Equitable Share	Program 6	-	225
403,653	21-Jan-15	15-Apr-15	Northern	Equitable Share	Program 6	162	404
437,000	30-Nov-14	10-Mar-15	Central	Equitable Share	Program 6	16	
			_	5 . 11 61		10//	
1,563,000	29-Apr-15	15-Sep-15	Eastern	Equitable Share	Program 6	1,266	1,992
1,200,000	30-May-15	30-Sep-15	Central	Equitable Share	Program 6	1,266	1,200
1,391,304	15-Nov-15	15-Mar-16	Central	Equitable Share	Program 6	1,215	900
437,000	30-Nov-14	10-Mar-15	Central	Equitable Share	Program 6	16	
437,000	30-Nov-14	10-Mar-15	Central	Equitable Share	Program 6	16	
1,310,000	30-Nov-14	10-Mar-15	Central	Equitable Share	Program 6	16	
2,209,424	12-May-14	12-Jan-15	Northern	Equitable Share	Program 6	10	100
800,203	15-Aug-11	20-Mar-12	Northern	Equitable Share	Program 6	_	20
437,000	30-Nov-14	10-Mar-15	Southern	Equitable Share		16	20
	30-Nov-14	1			Program 6	16	
437,000		10-Mar-15	Eastern	Equitable Share	Program 6	10	100
2,252,000	30-0ct-13	15-Jan-15	Central	Equitable Share	Program 6	1/	103
437,000	30-Nov-14	10-Mar-15	Western	Equitable Share	Program 6	16	
437,000	30-Nov-14	10-Mar-15	Northern	Equitable Share	Program 6	16	00-
1,415,961	18-Sep-14	12-Nov-14	Eastern	Equitable Share	Program 6	-	227
873,000	30-Nov-14	10-Mar-15	Central	Equitable Share	Program 6	16	
1,391,304	15-Nov-15	15-Mar-16	Central	Equitable Share	Program 6	1,100	900
437,000	30-Nov-14	10-Mar-15	Southern	Equitable Share	Program 6	1,084	
437,000	30-Nov-14	10-Mar-15	Central	Equitable Share	Program 6	16	,
873,000	30-Nov-14	10-Mar-15	Northern	Equitable Share	Program 6	16	
40,000,000	1-Aug-16	1-Sep-17	Eastern	Equitable Share	Program 6		2,000
				Equitable Share		-	
96,352,928	18-0ct-15	18-Nov-16	Central	Lyonuble Shale	Program 6	_	1,450
1,500,000	28-Apr-15	15-Sep-15	Central	Equitable Share	Program 6	1,215	1,114
437,000	30-Nov-14	10-Mar-15	Southern	Equitable Share	Program 6	16	

N -	D	D	D	GIS Co-ordinates	CIC Co. audinosta	D	ll
No.	Project Classification	Project name	Project description/ type	(Latitude)	GIS Co-ordinates	Project status	Implementing
			of structure	(Latitude)	(Longitude)		Department / Agent
65	Upgrading and Additions	Foxtrot Farm Primary School	School - Primary - Septic tanks	-25.479	28.603	Final Account	Infrastructure Development
66	Upgrading and Additions	Freedom Park Primary	School - Primary Grade R - ACT	-26.284	27.934	Final Account	Infrastructure Development
67	Upgrading and Additions	Geluksdal Primary	School - Primary Grade R - ACT	-26.340	28.367	Final Account	Infrastructure Development
68	Upgrading and Additions	Glenridge Primary	School - Primary Grade R - ACT	-26.268	27.788	Final Account	Infrastructure Development
69	Upgrading and Additions	Glenstantia Primary	School - Primary Grade R - ACT	-25.799	28.285	Final Account	Infrastructure Development
70	Upgrading and Additions	Goedehoop Primary	School - Primary Grade R - ACT	-26.229	28.222	Final Account	Infrastructure Development
71	Upgrading and Additions	Gontse Primary	School - Primary Grade R - ACT	-25.570	28.070	Final Account	Infrastructure Development
72	Upgrading and Additions	Govan Mbeki Primary	School - Primary Grade R - ACT	-26.467	27.841	Final Account	Infrastructure Development
73	Upgrading and Additions	Grade R ACT classrooms	School - Primary Grade R - ACT	To be Identified	To be Identified	Final Account	Infrastructure Development
74	Upgrading and Additions	Greyville Primary	School - Primary Grade R - ACT	-26.324	27.832	Final Account	Infrastructure Development
75	Upgrading and Additions	Harry Gwala Primary	School - Primary Grade R - ACT	-26.184	27.800	Final Account	Infrastructure Development
76	Upgrading and Additions	Hartzstraat Primary School	School - Primary Grade R - ACT	-26.205	27.717	Final Account	Infrastructure Development
77	Upgrading and Additions	Hitekani Primary	School - Primary Grade R - ACT	-26.286	27.867	Final Account	Infrastructure Development
78	Upgrading and Additions	Hlakaniphani Primary School	School - Primary Grade R - BM	-26.272	27.879	Final Account paid	Infrastructure Development
79	Upgrading and Additions	Hosea Kekana Secondary	School - Secondary Fencing	-25.357	28.286	Design	Infrastructure Development
,,	opgrading and Additions	School	School Secondary Forking	23.037	20.200	Dosigii	illingsingciole perciopilicili
80	Upgrading and Additions	Igagasi Primary	School - Primary Grade R - ACT	-26.318	28.178	Final Account	Infrastructure Development
81	Upgrading and Additions	Ikage Primary	School - Primary Grade R - ACT	-26.111	28.108	Final Account	Infrastructure Development
82	Upgrading and Additions	Ikaneng Primary School-	School - Primary Grade R - BM	-26.238	27.956	Final Account	Infrastructure Development
0L	opgrading and Additions	grade R	School Thinlary Olddo R DM	20.200	27.750	Tillal Accoont	initiasiraciona bavalapinani
83	Upgrading and Additions	Iketleng Primary	School - Primary Grade R - ACT	-25.412	27.956	Final Account	Infrastructure Development
00	opgrading and radinons	(Hammanskraal)	School Tilliary Stade it Net	23.112	27.730	Tillal riccooni	minasirociolo bovolopinom
84	Upgrading and Additions	Ikusasalethu Primary	School - Primary Grade R - ACT	-26.375	27.956	Final Account	Infrastructure Development
85	Upgrading and Additions	Individual ACT Classrooms	Suite Timary State it Ties	To be Identified	To be Identified		Infrastructure Development
86	Upgrading and Additions	Inkululeko Primary Ye Sizwe	School - Primary Grade R - ACT	-26.378	27.876	Final Account	Infrastructure Development
	opgrading and riddings	Primary School	Suite Timaly state it her	20.07 0	27.107.0		minasii on on o o o o o o o o o o o o o o o o
87	Upgrading and Additions	Intlonipho Primary	School - Primary Grade R - ACT	-26.461	27.868	Final Account	Infrastructure Development
88	Upgrading and Additions	Iphutheng Primary	School - Primary Grade R - ACT	-26.111	28.107	Final Account	Infrastructure Development
89	Upgrading and Additions	Irene Primary	School - Primary Grade R - ACT	-25.873	28.222	Final Account	Infrastructure Development
90	Upgrading and Additions	Isiseko Primary	School - Primary Grade R - ACT	-26.255	27.879	Final Account	Infrastructure Development
91	Upgrading and Additions	Isiziba Primary	School - Primary Grade R - ACT	-26.018	28.220	Final Account	Infrastructure Development
92	Upgrading and Additions	Itemogele Primary	School - Primary Fencing	-26.265	27.811	Construction	Infrastructure Development
93	Upgrading and Additions	Itemoheng Primary	School - Primary Grade R - ACT	-26.456	27.846	Final Account	Infrastructure Development
94	Upgrading and Additions	Itseng Primary	School - Primary Grade R - ACT	-25.421	27.984	Final Account	Infrastructure Development
95	Upgrading and Additions	Itumeleng Madiba Primary-	School - Primary Grade R - BM	-25.567	28.064	Tender	Infrastructure Development
	10 0	grade R	,				'
96	Upgrading and Additions	Ivory Park Primary School-	School - Primary Grade R - BM	-26.009	28.173	Construction	Infrastructure Development
	10 0	grade R	,				'
97	Upgrading and Additions	Jabulani-Thabang Primary	School - Primary Grade R - ACT	-26.557	27.850	Final Account	Infrastructure Development
98	Upgrading and Additions	Jan Kotlolo Primary	School - Primary Grade R - ACT	-25.730	28.362	Final Account	Infrastructure Development
99	Upgrading and Additions	JJ De Jong Primary	School - Primary Grade R - ACT	-25.764	28.078	Final Account	Infrastructure Development
100	Upgrading and Additions	Johannesburg Hospital	School - Special	-26.178	28.039	Identified	Infrastructure Development
		School	·				·
101	Upgrading and Additions	Kagiso Secondary School	School - Secondary - smart	-26.160	27.793	Tender	Infrastructure Development
	10 0	,	classrooms				'
102	Upgrading and Additions	Kanana Primary	School - Primary Grade R - ACT	-26.032	28.183	Final Account	Infrastructure Development
103	Upgrading and Additions	Kgalema Primary	School - Primary Grade R - ACT	-26.149	28.420	Final Account	Infrastructure Development
104	Upgrading and Additions	Kgetse ya Tsie Secondary	School - Secondary Fencing	-25.379	28.256	Final Account paid	Infrastructure Development
		School	, , ,				
105	Upgrading and Additions	Khensani Primary	School - Primary Grade R - ACT	-25.523	28.105	Final Account	Infrastructure Development
106	Upgrading and Additions	Khombindlela Primary	School - Primary Grade R - ACT	-26.362	28.371	Final Account	Infrastructure Development
107	Upgrading and Additions	Khulanolwazi Primary	School - Primary Grade R - ACT	-26.197	27.822	Final Account	Infrastructure Development
108	Upgrading and Additions	Kliptown Primary	School - Primary Grade R - ACT	-26.295	27.888	Final Account	Infrastructure Development
109	Upgrading and Additions	Krugersdorp Town Primary	School - Primary Grade R - ACT	-26.091	27.762	Final Account	Infrastructure Development
		School	, , ,				
110	Upgrading and Additions	Kuthalani Secondary School	School - Special	-26.379	28.149	Identified	Infrastructure Development

Total Project Cost	Project Start date	Projected	Development	Funding Source	Programme	2015/16 Fi	nancial Year
		Completion date	Corridor			Main Appropriation	Adjusted Appropriation
835,655	23-Jan-12	16-Mar-12	Northern	Equitable Share	Program 6	-	33
437,000	30-Nov-14	10-Mar-15	Central	Equitable Share	Program 6	16	-
437,000	30-Nov-14	10-Mar-15	Eastern	Equitable Share	Program 6	16	-
1,746,000	30-Nov-14	10-Mar-15	Central	Equitable Share	Program 6	16	-
437,000	30-Nov-14	10-Mar-15	Northern	Equitable Share	Program 6	16	-
437,000	30-Nov-14	10-Mar-15	Eastern	Equitable Share	Program 6	16	-
873,000	30-Nov-14	10-Mar-15	Northern	Equitable Share	Program 6	16	-
437,000	30-Nov-14	10-Mar-15	Central	Equitable Share	Program 6	16	-
60,000,000	1-Apr-15	1-Mar-16	Various	Equitable Share	Program 6	123,248	48,000
873,000	30-Nov-14	10-Mar-15	Central	Equitable Share	Program 6	16	-
437,000	30-Nov-14	10-Mar-15	Central	Equitable Share	Program 6	16	-
437,000	30-Nov-14	10-Mar-15	Western	Equitable Share	Program 6	16	-
437,000	30-Nov-14	10-Mar-15	Central	Equitable Share	Program 6	16	-
1,557,452	30-Aug-11	13-Dec-11	Central	Equitable Share	Program 6	_	33
1,391,304	15-Nov-15	15-Mar-16	Northern	Equitable Share	Program 6	1,257	900
1,071,001	13 1107 13	13 mai 10	Normoni	Equitable State	l rogium o	1,237	700
1,500,000	30-Nov-14	10-Mar-15	Eastern	Equitable Share	Program 6	16	-
1,100,000	30-Nov-14	10-Mar-15	Central	Equitable Share	Program 6	16	-
1,100,000	27-Aug-14	10-Mar-15	Central	Equitable Share	Program 6	16	172
,,				,			
1,100,000	30-Nov-14	10-Mar-15	Northern	Equitable Share	Program 6	16	-
1,100,000	30-Nov-14	10-Mar-15	Eastern	Equitable Share	Program 6	16	_
120,000,000	1-Apr-15	31-Mar-16	Various	Equitable Share	Program 6	10	10,000
	30-Nov-14	10-Mar-15	Central	Equitable Share	1 -	16	10,000
1,100,000	30-1107-14	10-Mul-13	Central	Equilable State	Program 6	10	-
1,100,000	30-Nov-14	10-Mar-15	Central	Equitable Share	Program 6	16	-
1,100,000	30-Nov-14	10-Mar-15	Central	Equitable Share	Program 6	16	-
1,216,000	30-Nov-14	10-Mar-15	Northern	Equitable Share	Program 6	16	-
1,100,000	30-Nov-14	10-Mar-15	Central	Equitable Share	Program 6	16	-
1,100,000	30-Nov-14	10-Mar-15	Eastern	Equitable Share	Program 6	16	-
1,501,708	30-May-15	30-Sep-15	Central	Equitable Share	Program 6	1,266	1,502
437,000	30-Nov-14	10-Mar-15	Central	Equitable Share	Program 6	16	-
1,100,000	30-Nov-14	10-Mar-15	Northern	Equitable Share	Program 6	16	-
6,785,000	28-Nov-15	28-May-16	Northern	Equitable Share	Program 6	1,539	1,050
1,216,000	31-Mar-15	30-Nov-15	Central	Equitable Share	Program 6	1,701	2,254
1,100,000	30-Nov-14	10-Mar-15	Southern	Equitable Share	Program 6	16	-
1,500,000	30-Nov-14	10-Mar-15	Northern	Equitable Share	Program 6	16	-
1,100,000	30-Nov-14	10-Mar-15	Northern	Equitable Share	Program 6	16	_
70,000,000	1-Aug-16	1-Sep-17	Central	Equitable Share	Program 6	-	2,000
55,000,000	30-Nov-15	30-Jul-16	Western	Equitable Share	Program 6	-	461
1,500,000	30-Nov-14	10-Mar-15	Central	Equitable Share	Program 4	16	
				l '	Program 6	16	•
2,100,000	30-Nov-14	10-Mar-15	Eastern	Equitable Share	Program 6	16	107
994,200	2-Jul-14	8-Dec-14	Northern	Equitable Share	Program 6	-	137
1,100,000	30-Nov-14	10-Mar-15	Northern	Equitable Share	Program 6	16	-
1,100,000	30-Nov-14	10-Mar-15	Eastern	Equitable Share	Program 6	16	-
1,100,000	30-Nov-14	10-Mar-15	Central	Equitable Share	Program 6	16	-
1,100,000	30-Nov-14	10-Mar-15	Central	Equitable Share	Program 6	16	-
1,100,000	30-Nov-14	10-Mar-15	Western	Equitable Share	Program 6	16	-
40,000,000	1-Aug-16	1-Sep-17	Western	Equitable Share	Program 6	_	2,000
, ,	1 . 108 10	1 . 20h .,	110310111		I i i ogranii o		2,000

No. Project Classification Project 111 Upgrading and Additions La Montagne I 112 Upgrading and Additions La Rochelle Prima I 113 Upgrading and Additions Laerskool Bak Laerskool Dan grade R 117 Upgrading and Additions Laerskool Del Laerskool Del Upgrading and Additions Laerskool Del Laerskool Die Upgrading and Additions Laerskool Die Upgrading and Additions Laerskool Bak Laerskool Bak Laerskool Die Upgrading and Additions Laerskool Bak Laerskool Bak Laerskool Die Upgrading and Additions Laerskool Bak Upgrading and Additions Laerskool Noo Laerskool Noo Laerskool Vad Upgrading and Additions Laerskool Son Laerskool Vad Upgrading and Additions Laerskool Vad Laerskool Vad Laerskool Vad Upgrading and Additions Laerskool Vad Laerskoo	ary School - Primary Sc	ry Grade R - ACT	GIS Co-ordinates (Latitude) To be Identified -25.745 -26.236 -25.869 -26.232 -26.317 -26.513 -26.243 -26.657 -26.170 -25.600 -26.238 -26.307	To be Identified 28.324 28.054 28.153 28.381 28.004 27.928 28.173 27.967 27.968 28.134 28.371 28.186	Final Account Final Account Final Account Final Account Final Account Tender Final Account	Implementing Department / Agent Infrastructure Development
112 Upgrading and Additions 113 Upgrading and Additions 114 Upgrading and Additions 115 Upgrading and Additions 116 Upgrading and Additions 117 Upgrading and Additions 118 Upgrading and Additions 119 Upgrading and Additions 119 Upgrading and Additions 120 Upgrading and Additions 121 Upgrading and Additions 122 Upgrading and Additions 123 Upgrading and Additions 124 Upgrading and Additions 125 Upgrading and Additions 126 Upgrading and Additions 127 Upgrading and Additions 128 Upgrading and Additions 129 Upgrading and Additions 120 Upgrading and Additions 1210 Upgrading and Additions 1220 Upgrading and Additions 1230 Upgrading and Additions 1240 Upgrading and Additions 1250 Upgrading and Additions 1250 Upgrading and Additions 1260 Upgrading and Additions 1270 Upgrading and Additions 1280 Upgrading and Additions 1280 Upgrading and Additions 1880 Up	Primary School - Primary imary School - Primary enkop School - Primary kpan - Oos School - Primary ile Theron-School - Primary ille School - Primary	ry Grade R - ACT	-25.745 -26.236 -25.869 -26.232 -26.317 -26.513 -26.243 -26.657 -26.170 -25.600 -26.238	28.324 28.054 28.153 28.381 28.004 27.928 28.173 27.967 27.968 28.134 28.371	Final Account Final Account Final Account Final Account Tender Final Account	Infrastructure Development
113 Upgrading and Additions 114 Upgrading and Additions 115 Upgrading and Additions 116 Upgrading and Additions 116 Upgrading and Additions 117 Upgrading and Additions 118 Upgrading and Additions 119 Upgrading and Additions 120 Upgrading and Additions 121 Upgrading and Additions 122 Upgrading and Additions 123 Upgrading and Additions 124 Upgrading and Additions 125 Upgrading and Additions 126 Upgrading and Additions 127 Upgrading and Additions 128 Upgrading and Additions 129 Upgrading and Additions 120 Upgrading and Additions 1210 Upgrading and Additions 122 Upgrading and Additions 123 Upgrading and Additions 124 Upgrading and Additions 125 Upgrading and Additions 126 Upgrading and Additions 127 Upgrading and Additions 128 Upgrading and Additions 129 Upgrading and Additions 120 Upgrading and Additions 120 Upgrading and Additions 1210 Upgrading and Additions 1220 Upgrading and Additions 1230 Upgrading and Additions 1240 Upgrading and Additions 1250 Upgrading and Additions 1260 Upgrading and Additions 1650 Upgrading and Additions	imary School - Primar School -	ry Grade R - ACT	-26.236 -25.869 -26.232 -26.317 -26.513 -26.243 -26.657 -26.170 -25.600 -26.238	28.054 28.153 28.381 28.004 27.928 28.173 27.967 27.968 28.134 28.371	Final Account Final Account Tender Final Account	Infrastructure Development
114 Upgrading and Additions 116 Upgrading and Additions 116 Upgrading and Additions 117 Upgrading and Additions 118 Upgrading and Additions 119 Upgrading and Additions 120 Upgrading and Additions 121 Upgrading and Additions 122 Upgrading and Additions 123 Upgrading and Additions 124 Upgrading and Additions 125 Upgrading and Additions 126 Upgrading and Additions 127 Upgrading and Additions 128 Upgrading and Additions 129 Upgrading and Additions 120 Upgrading and Additions 1210 Upgrading and Additions 1220 Upgrading and Additions 123 Upgrading and Additions 124 Upgrading and Additions 125 Upgrading and Additions 126 Upgrading and Additions 127 Upgrading and Additions 128 Upgrading and Additions 129 Upgrading and Additions 120 Upgrading and Additions 120 Upgrading and Additions 121 Upgrading and Additions 122 Upgrading and Additions 123 Upgrading and Additions 124 Upgrading and Additions 125 Upgrading and Additions 126 Upgrading and Additions 127 Upgrading and Additions 128 Upgrading and Additions 129 Upgrading and Additions 120 Upgrading and Additions 120 Upgrading and Additions 121 Upgrading and Additions 122 Upgrading and Additions 123 Upgrading and Additions 124 Upgrading and Additions 125 Upgrading and Additions 126 Upgrading and Additions 127 Upgrading and Additions	enkop School - Primar School -	ry Grade R - ACT	-25.869 -26.232 -26.317 -26.513 -26.243 -26.657 -26.170 -25.600 -26.238	28.153 28.381 28.004 27.928 28.173 27.967 27.968 28.134 28.371	Final Account	Infrastructure Development
115 Upgrading and Additions 116 Upgrading and Additions 117 Upgrading and Additions 118 Upgrading and Additions 119 Upgrading and Additions 120 Upgrading and Additions 121 Upgrading and Additions 122 Upgrading and Additions 123 Upgrading and Additions 124 Upgrading and Additions 125 Upgrading and Additions 126 Upgrading and Additions 127 Upgrading and Additions 128 Upgrading and Additions 129 Upgrading and Additions 120 Upgrading and Additions 1210 Upgrading and Additions 1220 Upgrading and Additions 123 Upgrading and Additions 1240 Upgrading and Additions 1250 Upgrading and Additions 1250 Upgrading and Additions 1260 Upgrading and Additions 1270 Upgrading and Additions 1270 Upgrading and Additions 1280 Upgrading and Additions 1880 Laerskool Brad 1880 Laerskool Dan 1880 Laerskool Dan 1880 Upgrading and Additions 1880	kpan - Oos School - Primar Sch	ry Grade R - ACT ry Grade R - BM ry Grade R - ACT	-26.232 -26.317 -26.513 -26.243 -26.657 -26.170 -25.600 -26.238	28.381 28.004 27.928 28.173 27.967 27.968 28.134 28.371	Final Account	Infrastructure Development
116 Upgrading and Additions Laerskool Dan grade R 117 Upgrading and Additions Laerskool De I 118 Upgrading and Additions Laerskool Delongrading and Additions Laerskool Drie 120 Upgrading and Additions Laerskool Especial Upgrading and Additions Laerskool Haa Laerskool Haa Upgrading and Additions Laerskool Haa Upgrading and Additions Laerskool Leorskool Leorskool Leorskool Laerskool Palameter Upgrading and Additions Laerskool Palameter Upgrading and Additions Laerskool Palameter Upgrading and Additions Laerskool Son Upgrading and Additions Laerskool Son Upgrading and Additions Laerskool Son Laerskool Vaalameter Upgrading and Additions U	Deur School - Primar School - Primar rille School - Primar Sch	ry Grade R - BM ry Grade R - ACT	-26.317 -26.513 -26.243 -26.657 -26.170 -25.600 -26.238	28.004 27.928 28.173 27.967 27.968 28.134 28.371	Tender Final Account Final Account Final Account Final Account Final Account	Infrastructure Development Infrastructure Development Infrastructure Development Infrastructure Development Infrastructure Development Infrastructure Development
grade R 117 Upgrading and Additions 118 Upgrading and Additions 119 Upgrading and Additions 120 Upgrading and Additions 121 Upgrading and Additions 122 Upgrading and Additions 123 Upgrading and Additions 124 Upgrading and Additions 125 Upgrading and Additions 126 Upgrading and Additions 127 Upgrading and Additions 128 Upgrading and Additions 129 Upgrading and Additions 120 Upgrading and Additions 1210 Upgrading and Additions 1220 Upgrading and Additions 1230 Upgrading and Additions 1240 Upgrading and Additions 1250 Upgrading and Additions 1250 Upgrading and Additions 1260 Upgrading and Additions 1270 Upgrading and Additions 1270 Upgrading and Additions 1280 Upgrading and Additions 1880 Upgrading and Additions	Deur School - Primar School -	ry Grade R - ACT ry Grade R - ACT	-26.513 -26.243 -26.657 -26.170 -25.600 -26.238	27.928 28.173 27.967 27.968 28.134 28.371	Final Account Final Account Final Account Final Account Final Account	Infrastructure Development Infrastructure Development Infrastructure Development Infrastructure Development Infrastructure Development
118 Upgrading and Additions 119 Upgrading and Additions 120 Upgrading and Additions 121 Upgrading and Additions 122 Upgrading and Additions 123 Upgrading and Additions 124 Upgrading and Additions 125 Upgrading and Additions 126 Upgrading and Additions 127 Upgrading and Additions 128 Upgrading and Additions 129 Upgrading and Additions 120 Upgrading and Additions 120 Upgrading and Additions 121 Upgrading and Additions 122 Upgrading and Additions 123 Upgrading and Additions 124 Upgrading and Additions 125 Upgrading and Additions 126 Upgrading and Additions 127 Upgrading and Additions 128 Upgrading and Additions 129 Upgrading and Additions 120 Upgrading and Additions 121 Upgrading and Additions 122 Upgrading and Additions 123 Upgrading and Additions 124 Upgrading and Additions 125 Upgrading and Additions 126 Upgrading and Additions 127 Upgrading and Additions	rille School - Primar M Brink School - Primar	ry Grade R - ACT ry Grade R - ACT	-26.243 -26.657 -26.170 -25.600 -26.238	28.173 27.967 27.968 28.134 28.371	Final Account Final Account Final Account Final Account	Infrastructure Development Infrastructure Development Infrastructure Development Infrastructure Development
118 Upgrading and Additions 120 Upgrading and Additions 121 Upgrading and Additions 122 Upgrading and Additions 123 Upgrading and Additions 124 Upgrading and Additions 125 Upgrading and Additions 126 Upgrading and Additions 127 Upgrading and Additions 128 Upgrading and Additions 129 Upgrading and Additions 120 Upgrading and Additions 120 Upgrading and Additions 121 Upgrading and Additions 122 Upgrading and Additions 123 Upgrading and Additions 124 Upgrading and Additions 125 Upgrading and Additions 126 Upgrading and Additions 127 Upgrading and Additions 128 Upgrading and Additions 129 Upgrading and Additions 120 Upgrading and Additions 121 Upgrading and Additions 122 Upgrading and Additions 123 Upgrading and Additions 124 Upgrading and Additions 125 Upgrading and Additions 126 Upgrading and Additions 127 Upgrading and Additions	rille School - Primar M Brink School - Primar	ry Grade R - ACT ry Grade R - ACT	-26.657 -26.170 -25.600 -26.238	27.967 27.968 28.134 28.371	Final Account Final Account Final Account	Infrastructure Development Infrastructure Development Infrastructure Development Infrastructure Development
119 Upgrading and Additions 120 Upgrading and Additions 121 Upgrading and Additions 122 Upgrading and Additions 123 Upgrading and Additions 124 Upgrading and Additions 125 Upgrading and Additions 125 Upgrading and Additions 126 Upgrading and Additions 127 Upgrading and Additions 127 Upgrading and Additions 128 Upgrading and Additions 129 Upgrading and Additions 120 Upgrading and Additions 120 Upgrading and Additions 121 Upgrading and Additions 122 Upgrading and Additions 123 Upgrading and Additions 124 Upgrading and Additions 125 Upgrading and Additions 126 Upgrading and Additions 127 Upgrading and Additions 128 Upgrading and Additions 128 Upgrading and Additions 129 Upgrading and Additions 120 Upgrading and Additions 121 Upgrading and Additions 122 Upgrading and Additions 123 Upgrading and Additions 124 Upgrading and Additions 125 Upgrading and Additions 125 Upgrading and Additions 126 Upgrading and Additions 127 Upgrading and Additions 128 Upgrading and Additions 129 Upgrading and Additions 129 Upgrading and Additions 120 Upgrading and Additions 120 Upgrading and Additions 120 Upgrading and Additions 120 Upgrading and Additions	Riviere School - Primar School - Primar School - Primar School - Primar School - Primar Ordhoek School - Primar M Brink School - Primar	ry Grade R - ACT ry Grade R - ACT ry Grade R - ACT ry Grade R - ACT ry Grade R - ACT	-26.657 -26.170 -25.600 -26.238	27.968 28.134 28.371	Final Account Final Account	Infrastructure Development Infrastructure Development Infrastructure Development
120 Upgrading and Additions 121 Upgrading and Additions 122 Upgrading and Additions 123 Upgrading and Additions 124 Upgrading and Additions 125 Upgrading and Additions 126 Upgrading and Additions 126 Upgrading and Additions 127 Upgrading and Additions 128 Upgrading and Additions 129 Upgrading and Additions 120 Upgrading and Additions 120 Upgrading and Additions 121 Upgrading and Additions 122 Upgrading and Additions 123 Upgrading and Additions 124 Upgrading and Additions 125 Upgrading and Additions 126 Upgrading and Additions 127 Upgrading and Additions	eranza School - Primar School - Primar School - Primar School - Primar School - Primar Ordhoek School - Primar M Brink School - Primar	ry Grade R - ACT ry Grade R - ACT ry Grade R - ACT ry Grade R - ACT	-26.170 -25.600 -26.238	27.968 28.134 28.371	Final Account	Infrastructure Development Infrastructure Development
121 Upgrading and Additions Laerskool Haa 122 Upgrading and Additions Laerskool Kom 123 Upgrading and Additions Laerskool Leor Medium 124 Upgrading and Additions Laerskool Noo 125 Upgrading and Additions Laerskool P A 126 Upgrading and Additions Laerskool Son 127 Upgrading and Additions Laerskool Vaal	kdoorn School - Primar School - Primar School - Primar School - Primar Ordhoek School - Primar M Brink School - Primar	ry Grade R - ACT ry Grade R - ACT ry Grade R - ACT	-25.600 -26.238	28.134 28.371	Final Account	Infrastructure Development
122 Upgrading and Additions 123 Upgrading and Additions 124 Upgrading and Additions 125 Upgrading and Additions 126 Upgrading and Additions 127 Upgrading and Additions 127 Upgrading and Additions 128 Laerskool Son 129 Upgrading and Additions 120 Upgrading and Additions 120 Upgrading and Additions 120 Upgrading and Additions	nmando School - Primar School - Primar ordhoek School - Primar M Brink School - Primar	ry Grade R - ACT ry Grade R - ACT	-26.238	28.371		
124 Upgrading and Additions Laerskool Leon Medium 124 Upgrading and Additions Laerskool Noo 125 Upgrading and Additions Laerskool P A 126 Upgrading and Additions Laerskool Son 127 Upgrading and Additions Laerskool Vaal	ndale Parallel School - Primar ordhoek School - Primar M Brink School - Primar	ry Grade R - ACT			i iiidi riccooiii	Infrastructure Development
124 Upgrading and Additions Laerskool Noo 125 Upgrading and Additions Laerskool P A 126 Upgrading and Additions Laerskool Son 127 Upgrading and Additions Laerskool Vaal	M Brink School - Primar	ry Grade R - BM		20.100	Final Account	Infrastructure Development
125 Upgrading and Additions Laerskool P A 126 Upgrading and Additions Laerskool Son 127 Upgrading and Additions Laerskool Vaal	M Brink School - Primar	I O O O O O O O O	-26.680	27.831	Final Account	Infrastructure Development
126 Upgrading and Additions Laerskool Son 127 Upgrading and Additions Laerskool Vaal			-26.242	28.433	Final Account	Infrastructure Development
127 Upgrading and Additions Laerskool Vaal			-26.614	27.905	Final Account	Infrastructure Development
			-26.719	27.753	Final Account	Infrastructure Development
120 Opyruuliiy uliu Auuliiolis Lueiskool veik		·	-26.192	28.324	Final Account	Infrastructure Development
129 Upgrading and Additions Laerskool Weg			-26.209	28.499	Final Account	Infrastructure Development
						· ·
130 Upgrading and Additions Laezonia Prim		·	-25.881	28.006	Final Account	Infrastructure Development
131 Upgrading and Additions Lakeside Primi		·	-26.235	28.233	Final Account	Infrastructure Development
132 Upgrading and Additions Langalibalele I		·	-26.505	27.869	Final Account	Infrastructure Development
133 Upgrading and Additions Laus Deo Prim		·	-26.483	27.858	Final Account	Infrastructure Development
134 Upgrading and Additions Lehae Primary		'	-26.352	27.893	Final Account	Infrastructure Development
135 Upgrading and Additions Lengau Primar		·	-26.155	27.779	Final Account	Infrastructure Development
136 Upgrading and Additions Lerultle Primar		·	-26.142	28.432	Final Account	Infrastructure Development
137 Upgrading and Additions Lesedi La Kres Primary School		ry Grade R - ACT	-26.482	27.845	Final Account	Infrastructure Development
138 Upgrading and Additions Lesego Prima	ry School School - Primar	ry Grade R - ACT	-26.032	27.841	Final Account	Infrastructure Development
139 Upgrading and Additions Lesego Primar	y School - Primar	ry Grade R - ACT	To be Identified	To be Identified	Final Account	Infrastructure Development
140 Upgrading and Additions Lesego Primar	y School - Primar	ry Fencing	-26.032	27.841	Tender	Infrastructure Development
141 Upgrading and Additions Letsha Primary	y School School - Primary	ry Fencing	-26.146	28.424	Final Account	Infrastructure Development
142 Upgrading and Additions LG Holele Seco	ondary School School - Second	dary - smart	-25.605	28.003	Construction	Infrastructure Development
143 Upgrading and Additions Libra primary		ry Grade R - ACT	-26.327	27.860	Final Account	Infrastructure Development
144 Upgrading and Additions Loitikele Prima			-26.262	27.855	Design	Infrastructure Development
145 Upgrading and Additions Lukholweni Pr			-26.249	27.922	Final Account paid	Infrastructure Development
146 Upgrading and Additions Lyndhurst Prim			-26.128	28.102	Final Account	Infrastructure Development
147 Upgrading and Additions Lyndhurst Print			-26.128	28.102	Construction	Infrastructure Development
148 Upgrading and Additions Madiba Prima		ry Grade R - ACT	-26.395	27.844	Final Account	Infrastructure Development
149 Upgrading and Additions Magasela	School - Primar		-26.516	27.850	Tender	Infrastructure Development
150 Upgrading and Additions Magasela Prin			-26.516	27.850	Duplicate	Infrastructure Development
151 Upgrading and Additions Mahlale Prima			-25.779	28.054	Final Account	Infrastructure Development
152 Upgrading and Additions Mahube Valley			-25.703	28.410	Final Account	Infrastructure Development
153 Upgrading and Additions Maloney's Eye Farm School			-26.015	27.581	Final Account	Infrastructure Development
154 Upgrading and Additions Mamelodi Far	East Primary School - Primar	ry Grade R - ACT	To be Identified	To be Identified	Final Account	Infrastructure Development
155 Upgrading and Additions Mamelodi Tea			To be Identified	To be Identified	Final Account paid	Infrastructure Development
156 Upgrading and Additions Mampudi Prim			-26.327	28.194	Final Account	Infrastructure Development
157 Upgrading and Additions Maputle Prim			-26.285	27.705	Final Account	Infrastructure Development
158 Upgrading and Additions Marotola Prim			-25.411	28.156	Tender	Infrastructure Development
159 Upgrading and Additions Marula Primar			-25.507	28.070	Final Account	Infrastructure Development
160 Upgrading and Additions Masizani Prim		1	-25.774	28.050	Final Account	Infrastructure Development

Total Project Cost	Project Start date	Projected	Development	Funding Source	Programme	2015/16 Fi	
		Completion date	Corridor			Main Appropriation	Adjusted Appropriation
1,100,000	30-Nov-14	10-Mar-15	Eastern	Equitable Share	Program 6	16	-
1,500,000	30-Nov-14	10-Mar-15	Northern	Equitable Share	Program 6	16	-
1,100,000	30-Nov-14	10-Mar-15	Central	Equitable Share	Program 6	16	-
1,100,000	30-Nov-14	10-Mar-15	Northern	Equitable Share	Program 6	16	-
1,100,000	30-Nov-14	10-Mar-15	Eastern	Equitable Share	Program 6	16	-
2,415,000	28-Nov-15	28-May-16	Central	Equitable Share	Program 6	1,816	1,050
1,100,000	30-Nov-14	10-Mar-15	Southern	Equitable Share	Program 6	16	-
1,500,000	30-Nov-14	10-Mar-15	Eastern	Equitable Share	Program 6	16	-
1,100,000	30-Nov-14	10-Mar-15	Southern	Equitable Share	Program 6	16	-
1,100,000	30-Nov-14	10-Mar-15	Central	Equitable Share	Program 6	16	-
1,100,000	30-Nov-14	10-Mar-15	Northern	Equitable Share	Program 6	16	
1,100,000	30-Nov-14	10-Mar-15	Eastern	Equitable Share	Program 6	16	
1,100,000	30-Nov-14	10-Mar-15	Eastern	Equitable Share	Program 6	16	-
2,024,644	2-Dec-13	30-May-14	Eastern	Equitable Share	Program 6	_	80
1,100,000	30-Nov-14	10-Mar-15	Eastern	Equitable Share	Program 6	16	-
1,100,000	30-Nov-14	10-Mar-15	Southern	Equitable Share	Program 6	16	-
1,100,000	30-Nov-14	10-Mar-15	Southern	Equitable Share	Program 6	16	-
873,000	30-Nov-14	10-Mar-15	Eastern	Equitable Share	Program 6	16	-
2,268,000	30-Nov-14	10-Mar-15	Eastern	Equitable Share	Program 6	16	-
873,000	30-Nov-14	10-Mar-15	Northern	Equitable Share	Program 6	16	
1,200,000	30-Nov-14	10-Mar-15	Eastern	Equitable Share	Program 6	16	
437,000	30-Nov-14	10-Mar-15	Central	Equitable Share	Program 6	16	
873,000	30-Nov-14	10-Mar-15	Central	Equitable Share	Program 6	16	_
873,000	30-Nov-14	10-Mar-15	Central	Equitable Share	*	16	-
	30-Nov-14	10-Mar-15	Western	Equitable Share	Program 6	16	-
1,563,000	30-Nov-14			·	Program 6		-
873,000 1,900,000	30-Nov-14 30-Nov-14	10-Mar-15 10-Mar-15	Eastern Central	Equitable Share Equitable Share	Program 6 Program 6	16 16	-
1 425 000	30-Nov-14	10 44 15	Western	Fauitable Chann	D/	1/	
1,435,000		10-Mar-15		Equitable Share	Program 6	16	-
437,000	30-Nov-14	10-Mar-15	Northern	Equitable Share	Program 6	16	1.000
1,807,920	15-0ct-15	15-Feb-16	Northern	Equitable Share	Program 6	985	1,200
1,276,000	18-Sep-14	13-Nov-14	Eastern	Equitable Share	Program 6	-	74
90,000,000	30-Nov-15	30-Jul-16	Northern	Equitable Share	Program 6	-	531
437,000	30-Nov-14	10-Mar-15	Central	Equitable Share	Program 6	16	-
1,200,000	15-Nov-15	15-Mar-16	Central	Equitable Share	Program 6	770	900
2,312,757	15-0ct-13	16-Jul-14	Central	Equitable Share	Program 6	-	69
873,000 24,864,432	30-Nov-14 30-Nov-15	10-Mar-15 30-Jul-16	Central Central	Equitable Share Equitable Share	Program 6	16	402
				·			102
437,000	30-Nov-14	10-Mar-15	Central	Equitable Share	Program 6	16	-
1,200,000	15-Sep-15	15-Jan-16	Southern	Equitable Share	Program 6	985	821
1,218,000	Duplicate	Duplicate	Southern	Equitable Share	Program 6	1,218	-
437,000	30-Nov-14	10-Mar-15	Northern	Equitable Share	Program 6	16	-
1,200,000	30-Nov-14	10-Mar-15	Northern	Equitable Share	Program 6	16	-
437,000	30-Nov-14	10-Mar-15	Western	Equitable Share	Program 6	16	-
1,200,000	30-Nov-14	10-Mar-15	Northern	Equitable Share	Program 6	16	-
967,198	21-Jan-15	15-Apr-15	Northern	Equitable Share	Program 6	162	967
437,000	30-Nov-14	10-Mar-15	Eastern	Equitable Share	Program 6	16	-
437,000	30-Nov-14	10-Mar-15	Western	Equitable Share	Program 6	16	-
54,050,000	30-0ct-15	15-Sep-16	Northern	Equitable Share	Program 6	8,402	10,000
437,000	30-Nov-14	10-Mar-15	Northern	Equitable Share	Program 6	16	-
873,000	1-Apr-15	31-Mar-16	Northern	Equitable Share	Program 6	16	-

No.	Project Classification	Project name	Project description/ type of structure	GIS Co-ordinates (Latitude)	GIS Co-ordinates (Longitude)	Project status	Implementing Department / Agent
					-		
161	Upgrading and Additions	Mdelwa Hlongwane Primary	School - Primary Grade R - ACT	-26.274	27.904	Final Account	Infrastructure Development
162	Upgrading and Additions	Mlokotwa Dube Primary	School - Primary Grade R - ACT	-25.443	28.011	Final Account	Infrastructure Development
163	Upgrading and Additions	Mmamotse Primary	School - Primary Grade R - ACT	-25.371	28.247	Final Account	Infrastructure Development
164	Upgrading and Additions	Mmatso Primary	School - Primary - Septic tanks	-25.409	28.132	Cancelled	Infrastructure Development
165	Upgrading and Additions	Modiselle Primary School- grade R	School - Primary Grade R - BM	-25.580	28.018	Final Account	Infrastructure Development
166	Upgrading and Additions	Moduopo Primary	School - Primary Grade R - ACT	-26.020	28.194	Final Account	Infrastructure Development
167	Upgrading and Additions	Mogobeng Primary School	School - Primary - smart classrooms	-26.310	28.151	Design	Infrastructure Development
168	Upgrading and Additions	Mogogodi Primary	School - Primary Grade R - ACT	-26.573	27.842	Final Account	Infrastructure Development
169	Upgrading and Additions	Mohaung Primary	School - Primary Grade R - ACT	-26.356	28.136	Final Account	Infrastructure Development
170	Upgrading and Additions	Mohlakano Primary School	School - Primary Grade R - ACT	-26.222	27.694	Final Account	Infrastructure Development
171	Upgrading and Additions	Mohlodi Primary School	School - Primary Grade R - BM	-26.371	28.133	Construction	Infrastructure Development
172	Upgrading and Additions	Mojala Thuto Primary	School - Primary Grade R - ACT	-26.546	27.842	Final Account	Infrastructure Development
173	Upgrading and Additions	Mokonyama Primary	School - Primary - Septic tanks	-25.396	28.295	Cancelled	Infrastructure Development
174	Upgrading and Additions	Mokonyama Primary School	School - Primary Grade R - BM	-25.396	28.295	Final Account	Infrastructure Development
175	Upgrading and Additions	Mononong Primary	School - Primary Grade R - ACT	-25.704	28.379	Final Account	Infrastructure Development
176	Upgrading and Additions	Mosaledi Primary	School - Primary Grade R - ACT	-25.384	28.263	Final Account	Infrastructure Development
177	Upgrading and Additions	Motjibosane Primary	School - Primary Grade R - ACT	-25.391	28.178	Final Account	Infrastructure Development
			· '				
178	Upgrading and Additions	Motlotlo Primary	School - Primary Grade R - ACT	-26.585	27.834	Final Account	Infrastructure Development
179	Upgrading and Additions	Motsewapele Primary	School - Primary Grade R - ACT	-26.520	27.841	Final Account	Infrastructure Development
180	Upgrading and Additions	Motshega Fadiwa Primary	School - Primary Grade R - ACT	-25.408	28.175	Final Account	Infrastructure Development
181	Upgrading and Additions	Moyisela Primary	School - Primary Grade R - ACT	-26.472	27.867	Final Account	Infrastructure Development
182	Upgrading and Additions	Munsieville Primary	School - Primary Grade R - ACT	-26.067	27.751	Final Account	Infrastructure Development
183	Upgrading and Additions	Nellmapius Primary	School - Primary Grade R - ACT	-25.737	28.351	Final Account	Infrastructure Development
184	Upgrading and Additions	Nick Mpshe Sec	School - Secondary Fencing	-25.443	28.016	Final Account	Infrastructure Development
185	Upgrading and Additions	Nigel Secondary School	School - Secondary - smart classrooms	-26.446	28.515	Construction	Infrastructure Development
186	Upgrading and Additions	Nkholi Primary	School - Primary Grade R - ACT	-26.266	27.905	Final Account	Infrastructure Development
187	Upgrading and Additions	Nomini Primary	School - Primary Grade R - ACT	-26.498	27.869	Final Account	Infrastructure Development
188	Upgrading and Additions	Nomnekane Primary	School - Primary Grade R - ACT	-26.345	28.770	Final Account	Infrastructure Development
189	Upgrading and Additions	Nong Primary	School - Primary Grade R - ACT	-25.519	28.056	Final Account	Infrastructure Development
190	Upgrading and Additions	Noordgesig Primary	School - Primary Grade R - ACT	-26.231	27.938	Final Account	Infrastructure Development
191	Upgrading and Additions	Noordwyk Primary	School - Primary Grade R - ACT	-25.971	28.109	Final Account	Infrastructure Development
192	Upgrading and Additions	North Cliff Primary	School - Primary Grade R - ACT	-26.138	27.960	Final Account	Infrastructure Development
193	Upgrading and Additions	N'waMhinga Primary	School - Primary Grade R - ACT	-25.779	28.059	Final Account	Infrastructure Development
194	Upgrading and Additions	Onkgopotse Primary	School - Primary Grade R - ACT	-26.195	27.785	Final Account	Infrastructure Development
195	Upgrading and Additions	OR Tambo Primary	School - Primary Grade R - ACT	-26.037	28.180	Final Account	Infrastructure Development
196	Upgrading and Additions	Orange Farm Primary	School - Primary Grade R - ACT	-26.486	27.872	Final Account	Infrastructure Development
197	Upgrading and Additions	Park Primary	School - Primary Grade R - ACT	-26.318	27.833	Final Account	Infrastructure Development
198	Upgrading and Additions	Patric Mashego Primary School	School - Primary Grade R - BM	-26.188	27.748	Final Account	Infrastructure Development
199	Upgrading and Additions	Payneville Primary	School - Primary Grade R - ACT	-26.234	28.456	Final Account	Infrastructure Development
200	Upgrading and Additions	Pentarosa Primary	School - Primary Grade R - ACT	-26.321	27.850	Final Account	Infrastructure Development
201	Upgrading and Additions	Philip Kushlik School	School - Primary Grade R - ACT	-26.265	27.942	Final Account	Infrastructure Development
202	Upgrading and Additions	Phoenix Secondary School	School - Secondary - smart	-26.657	27.931	Cancelled	Infrastructure Development
203	Upgrading and Additions	Phomolong Secondary School	School - Secondary - smart	-26.050	28.182	Cancelled	Infrastructure Development
204	Upgrading and Additions	Pitseng Primary	School - Primary Grade R - ACT	-26.584	27.852	Final Account	Infrastructure Development
205	Upgrading and Additions	Ponelopele Oracle Secondary School	School - Secondary - smart	-25.995	28.179	Construction	Infrastructure Development
207	Upgrading and Additions	-		24 102	20 144	Final Assount	Infractructure Daniel
206	Upgrading and Additions	Primrose Hill Primary	School - Primary Grade R - ACT	-26.192	28.144	Final Account	Infrastructure Development
207	Upgrading and Additions	Protea South Primary	School - Primary Grade R - ACT	-26.281	27.840	Final Account	Infrastructure Development
208	Upgrading and Additions	PS Tsosane Primary	School - Primary Grade R - ACT	-26.007	28.191	Final Account	Infrastructure Development
209	Upgrading and Additions	Pulamadibogo Primary	School - Primary Fencing	-25.487	28.136	Final Account	Infrastructure Development

Total Project Cost	Project Start date	Projected	Development	Funding Source	Programme	2015/16 Fi	
		Completion date	Corridor			Main	Adjusted
						Appropriation	Appropriation
873,000	30-Nov-14	10-Mar-15	Central	Equitable Share	Program 6	16	
437,000	30-Nov-14	10-Mar-15	Northern	Equitable Share	Program 6	16	
2,000,000	30-Nov-14	10-Mar-15	Northern	Equitable Share	Program 6	16	-
1,500,000	Cancelled	Cancelled	Northern	Equitable Share	Program 6	859	
2,161,681	17-Sep-14	21-Mar-15	Northern	Equitable Share	Program 6	486	486
437,000	30-Nov-14	10-Mar-15	Eastern	Equitable Share	Program 6	16	-
50,000,000	30-Jun-16	30-Jun-17	Eastern	Equitable Share	Program 6	-	225
1,200,000	30-Nov-14	10-Mar-15	Southern	Equitable Share	Program 6	16	
1,200,000	30-Nov-14	10-Mar-15	Eastern	Equitable Share	Program 6	16	
437,000	30-Nov-14	10-Mar-15	Western	Equitable Share	Program 6	16	-
2,784,000	31-Mar-15	30-Nov-15	Eastern	Equitable Share	Program 6	2,145	1,581
1,200,000	30-Nov-14	10-Mar-15	Southern	Equitable Share	Program 6	16	-
1,700,000	Cancelled	Cancelled	Northern	Equitable Share	Program 6	41	-
2,124,590	1-Nov-13	4-Apr-15	Northern	Equitable Share	Program 6	122	122
1,200,000	30-Nov-14	10-Mar-15	Northern	Equitable Share	Program 6	16	-
1,200,000	30-Nov-14	10-Mar-15	Northern	Equitable Share	Program 6	16	-
1,200,000	30-Nov-14	10-Mar-15	Northern	Equitable Share	Program 6	16	_
1,200,000	30-Nov-14	10-Mar-15	Southern	Equitable Share	Program 6	16	_
437,000	30-Nov-14	10-Mar-15	Southern	Equitable Share	"	16	
		1	1	l .	Program 6		-
812,000	30-Nov-14	10-Mar-15	Northern	Equitable Share	Program 6	16	-
437,000	30-Nov-14	10-Mar-15	Central	Equitable Share	Program 6	16	-
1,216,000	30-Nov-14	10-Mar-15	Western	Equitable Share	Program 6	16	-
437,000	30-Nov-14	10-Mar-15	Northern	Equitable Share	Program 6	16	-
4,360,863	12-Mar-15	23-Mar-16	Northern	Equitable Share	Program 6	1,773	2,154
89,000,000	30-Nov-15	30-Jul-16	Eastern	Equitable Share	Program 6	-	401
437,000	30-Nov-14	10-Mar-15	Central	Equitable Share	Program 6	16	
437,000	30-Nov-14	10-Mar-15	Central	Equitable Share	Program 6	16	-
1,200,000	30-Nov-14	10-Mar-15	Eastern	Equitable Share	Program 6	16	-
1,200,000	30-Nov-14	10-Mar-15	Northern	Equitable Share	Program 6	16	-
437,000	30-Nov-14	10-Mar-15	Central	Equitable Share	Program 6	16	-
765,000	30-Nov-14	10-Mar-15	Central	Equitable Share	Program 6	16	-
873,000	30-Nov-14	10-Mar-15	Central	Equitable Share	Program 6	16	-
2,162,000	30-Nov-14	10-Mar-15	Northern	Equitable Share	Program 6	16	-
437,000	30-Nov-14	10-Mar-15	Central	Equitable Share	Program 6	16	_
1,200,000	30-Nov-14	10-Mar-15	Eastern	Equitable Share	Program 6	16	_
2,648,000	30-Nov-14	10-Mar-15	Central	Equitable Share	Program 6	16	_
138,000	30-Nov-14	10-Mar-15	ł	Equitable Share		16	
1,197,319	29-Jul-11	10-Mui-15 10-Dec-12	Central Western	Equitable Share	Program 6 Program 6	-	24
/7.000	20 No. 14	10 M 15	Fasts :	المشيال والم		1,1	
67,000	30-Nov-14	10-Mar-15	Eastern	Equitable Share	Program 6	16	-
437,000	30-Nov-14	10-Mar-15	Central	Equitable Share	Program 6	16	-
437,000	30-Nov-14	10-Mar-15	Central	Equitable Share	Program 6	16	-
92,000,000	Cancelled	Cancelled	Southern	Equitable Share	Program 6	-	200
1,698,044	Cancelled	Cancelled	Eastern	Equitable Share	Program 6	-	170
873,000	30-Nov-14	10-Mar-15	Southern	Equitable Share	Program 6	16	-
17,176,293	29-Sep-15	29-Apr-16	Central	Equitable Share	Program 6	5,100	7,897
437,000	30-Nov-14	10-Mar-15	Eastern	Equitable Share	Program 6	16	
437,000	30-Nov-14	10-Mar-15	Central	Equitable Share	Program 6	16	-
437,000	30-Nov-14	10-Mar-15	Central	Equitable Share	Program 6	16	-
1,310,000	21-Jan-15	20-Apr-15	Northern	Equitable Share	Program 6	162	1,256

No.	Project Classification	Project name	Project description/ type	GIS Co-ordinates	GIS Co-ordinates	Project status	Implementing
110.	Troject classification	i rojeci name	of structure	(Latitude)	(Longitude)	i i ojeci siuios	Department / Agent
210	Upgrading and Additions	Qhaqholla Primary	School - Primary Grade R - ACT	-26.551	28.326	Final Account	Infrastructure Development
211	Upgrading and Additions	Qoqizizwe Primary	School - Primary Grade R - ACT	-26.500	27.878	Final Account	Infrastructure Development
212	Upgrading and Additions	Radipeu Primary	School - Primary Grade R - ACT	-26.584	27.796	Final Account	Infrastructure Development
213	Upgrading and Additions	Raikana Primary	School - Primary Grade R - ACT	-25.481	28.129	Final Account	Infrastructure Development
214	Upgrading and Additions	Ramabele Secondary School	School - Secondary Fencing	-25.414	28.139	Final Account paid	Infrastructure Development
215	Upgrading and Additions	Ramosukula Secondary	School - Secondary - smart	-26.728	27.646	Tender	Infrastructure Development
		School	classrooms				
216	Upgrading and Additions	Rand Gold Primary School	School - Primary Grade R - ACT	-25.941	27.491	Final Account	Infrastructure Development
217	Upgrading and Additions	Rant-en-Dal LSEN School	School - Special	-26.083	27.767	Identified	Infrastructure Development
218	Upgrading and Additions	Rapelego Secondary School	School - Secondary Fencing	-25.411	28.119	Final Account paid	Infrastructure Development
219	Upgrading and Additions	Ratanda Primary	School - Primary Grade R - ACT	-26.571	28.324	Final Account	Infrastructure Development
220	Upgrading and Additions	Reagile Primary School	School - Primary Grade R - BM	-25.976	28.226	Final Account	Infrastructure Development
221	Upgrading and Additions	Rebongwe Primary	School - Primary Grade R - ACT	-26.208	27.881	Final Account	Infrastructure Development
222	Upgrading and Additions	Redumeletswe Primary	School - Primary Grade R - ACT	-26.302	28.394	Final Account	Infrastructure Development
223	Upgrading and Additions	Refalotse Primary	School - Primary Grade R - ACT	-25.486	28.075	Final Account	Infrastructure Development
224	Upgrading and Additions	Reiger Park Primary	School - Primary Grade R - ACT	-26.228	28.230	Final Account	Infrastructure Development
225	Upgrading and Additions	Reneilwe Primary	School - Primary Grade R - ACT	-25.375	28.263	Final Account	Infrastructure Development
226	Upgrading and Additions	Robin Hills Primary	School - Primary Grade R - ACT	-26.114	27.975	Final Account	Infrastructure Development
227	Upgrading and Additions	Rondebult Primary	School - Primary Grade R - ACT	-26.296	28.230	Final Account	Infrastructure Development
228	Upgrading and Additions	Rosina Sedibane Sports	School - Primary Fencing	-25.782	28.109	Final Account	Infrastructure Development
229	Upgrading and Additions	Rust-Ter-Vaal Primary	School - Primary - major additions	-26.576	27.947	Design	Infrastructure Development
230	Upgrading and Additions	Rynsoord Primary School	School - Primary Grade R - ACT	-26.195	28.364	Final Account	Infrastructure Development
231	Upgrading and Additions	Sedi-Laka Primary	School - Primary Grade R - ACT	-25.991	28.175	Final Account	Infrastructure Development
232	Upgrading and Additions	Sedimosang Primary School	School - Primary Grade R - ACT	-26.231	27.689	Final Account	Infrastructure Development
233	Upgrading and Additions	Seetsa sa Kgwedi Primary	School - Primary Grade R - ACT	-25.467	28.119	Final Account	Infrastructure Development
234	Upgrading and Additions	Sefika Primary	School - Primary Grade R - ACT	-26.261	27.863	Final Account	Infrastructure Development
235	Upgrading and Additions	Selborne Primary	School - Primary Grade R - ACT	-26.671	27.919	Final Account	Infrastructure Development
236	Upgrading and Additions	Selelo Primary	School - Primary Grade R - ACT	To be Identified	To be Identified	Final Account	Infrastructure Development
237	Upgrading and Additions	Senyamo Primary	School - Primary Grade R - ACT	-26.219	27.873	Final Account	Infrastructure Development
238	Upgrading and Additions	Setlabotjah Primary	School - Primary - Phase 2	-26.558	27.885	Construction	Infrastructure Development
239	Upgrading and Additions	Shalimar Ridge Primary School	School - Primary Grade R - BM	-26.514	28.354	Final Account	Infrastructure Development
240	Upgrading and Additions	Sharpville ABET Centre	School - Secondary Fencing	To be Identified	To be Identified	Construction	Infrastructure Development
241	Upgrading and Additions	Shomang Primary	School - Primary Grade R - ACT	-26.230	27.919	Final Account	Infrastructure Development
242	Upgrading and Additions	Siamisang Primary School	School - Primary Grade R - BM	-25.494	28.071	Final Account paid	Infrastructure Development
243	Upgrading and Additions	Sibongile Primary	School - Primary Grade R - ACT	-26.275	27.863	Final Account	Infrastructure Development
244	Upgrading and Additions	Sivelile Primary School	School - Primary Fencing	-26.220	27.887	Construction	Infrastructure Development
245	Upgrading and Additions	Siviwe Primary	School - Primary Grade R - ACT	-26.584	27.848	Final Account	Infrastructure Development
246	Upgrading and Additions	Sizuzule Primary school	School - Primary Grade R - ACT	-26.379	28.378	Final Account	Infrastructure Development
247	Upgrading and Additions	Sizwile School for the Deaf	School - Primary Grade R - BM	-26.215	27.861	Final Account paid	Infrastructure Development
248	Upgrading and Additions	Somulelwazi Primary	School - Primary Grade R - ACT	-26.285	27.931	Final Account	Infrastructure Development
249	Upgrading and Additions	Spectrum Primary	School - Primary Grade R - ACT	-26.413	27.827	Final Account	Infrastructure Development
250	Upgrading and Additions	Springvale Primary	School - Primary Grade R - ACT	-25.858	28.149	Final Account	Infrastructure Development
251	Upgrading and Additions	St Ives Primary	School - Primary Grade R - ACT	-26.294	27.873	Final Account	Infrastructure Development
252	Upgrading and Additions	Stoneridge Primary	School - Primary Grade R - ACT	-26.380	28.127	Final Account	Infrastructure Development
253	Upgrading and Additions	Strubenvale Primary	School - Primary Grade R - ACT	-26.256	28.471	Final Account	Infrastructure Development
254	Upgrading and Additions	Sunnyridge Primary	School - Primary Grade R - ACT	-26.172	28.172	Final Account	Infrastructure Development
255	Upgrading and Additions	Sunward Park High School	School - Secondary - smart classrooms	-26.265	28.246	Construction	Infrastructure Development
256	Upgrading and Additions	Tandi Eleanor Sibeko Secondary School	School - Secondary - smart classrooms	-26.393	28.400	Cancelled	Infrastructure Development
257	Upgrading and Additions	Tebogwana Sec	School - Secondary Fencing	-25.576	28.017	Final Account	Infrastructure Development
258	Upgrading and Additions	Thabeng Primary	School - Primary Grade R - ACT	-26.518	27.831	Final Account	Infrastructure Development
259	Upgrading and Additions	Thabo Vuyo Resource Centre	School - Primary Grade R - ACT	-26.608	27.834	Final Account	Infrastructure Development
260	Upgrading and Additions	The Vaal High	School - Secondary Fencing	-26.717	27.824	Tender	Infrastructure Development
261	Upgrading and Additions	Thembile Primary School	School - Primary Grade R - ACT	-26.157	27.787	Final Account	Infrastructure Development

Total Project Cost	Project Start date	Projected	Development	Funding Source	Programme	2015/16 Fi	
		Completion date	Corridor			Main Appropriation	Adjusted Appropriation
437,000	30-Nov-14	10-Mar-15	Southern	Equitable Share	Program 6	16	-
2,040,000	30-Nov-14	10-Mar-15	Central	Equitable Share	Program 6	16	-
8,924,000	30-Nov-14	10-Mar-15	Southern	Equitable Share	Program 6	16	-
437,000	30-Nov-14	10-Mar-15	Northern	Equitable Share	Program 6	16	-
1,875,149	2-Jul-14	8-Dec-14	Northern	Equitable Share	Program 6	-	150
60,000,000	30-Nov-15	30-Jul-16	Southern	Equitable Share	Program 6	-	527
1,200,000	30-Nov-14	10-Mar-15	Western	Equitable Share	Program 6	16	-
40,000,000	1-Aug-16	1-Sep-17	Western	Equitable Share	Program 6	-	2,000
1,458,073	2-Jul-14	8-Dec-14	Northern	Equitable Share	Program 6	-	168
1,715,000	30-Nov-14	10-Mar-15	Southern	Equitable Share	Program 6	16	
1,491,665	16-Aug-11	21-Dec-11	Eastern	Equitable Share	Program 6	-	29
873,000	30-Nov-14	10-Mar-15	Central	Equitable Share	Program 6	16	-
1,200,000	30-Nov-14	10-Mar-15	Eastern	Equitable Share	Program 6	16	-
9,246,000	30-Nov-14	10-Mar-15	Northern	Equitable Share	Program 6	16	-
1,200,000	30-Nov-14	10-Mar-15	Eastern	Equitable Share	Program 6	16	
437,000	30-Nov-14	10-Mar-15	Northern	Equitable Share	Program 6	16	-
437,000	30-Nov-14	10-Mar-15	Central	Equitable Share	Program 6	16	-
437,000	30-Nov-14	10-Mar-15	Eastern	Equitable Share	Program 6	16	
3,731,841	21-Jan-15	20-Apr-15	Northern	Equitable Share	Program 6	-	3,732
92,000,000	20-Nov-15	27-Mar-17	Southern	Equitable Share	Program 6	_	200
2,000,000	30-Nov-14	10-Mar-15	Eastern	Equitable Share	Program 6	16	200
1,500,000	30-Nov-14	10-Mar-15	Central	Equitable Share	Program 6	16	
	30-Nov-14	10-Mar-15	Western	Equitable Share	"	16	
437,000		1			Program 6		·
873,000	30-Nov-14	10-Mar-15	Northern	Equitable Share	Program 6	16	-
2,000,000	30-Nov-14	10-Mar-15	Central	Equitable Share	Program 6	16	-
1,200,000	30-Nov-14	10-Mar-15	Southern	Equitable Share	Program 6	16	-
873,000	30-Nov-14	10-Mar-15	Northern	Equitable Share	Program 6	16	-
1,200,000	30-Nov-14	10-Mar-15	Central	Equitable Share	Program 6	16	
83,939,838	17-Feb-15	31-Mar-16	Southern	Equitable Share	Program 6	83,939	15,231
3,519,075	15-Nov-13	9-May-14	Southern	Equitable Share	Program 6	-	8
1,215,000	30-May-15	30-Sep-15	Southern	Equitable Share	Program 6	1,215	1,106
1,500,000	30-Nov-14	10-Mar-15	Central	Equitable Share	Program 6	16	-
1,099,785	27-Jul-11	28-Mar-12	Northern	Equitable Share	Program 6	-	44
437,000	30-Nov-14	10-Mar-15	Central	Equitable Share	Program 6	16	-
1,428,311	30-May-15	30-Sep-15	Central	Equitable Share	Program 6	1,266	1,428
437,000	30-Nov-14	10-Mar-15	Southern	Equitable Share	Program 6	16	-
873,000	30-Nov-14	10-Mar-15	Eastern	Equitable Share	Program 6	16	-
1,192,911	18-Nov-13	30-Jun-14	Central	Equitable Share	Program 6	-	113
1,200,000	30-Nov-14	10-Mar-15	Central	Equitable Share	Program 6	16	-
2,400,000	30-Nov-14	10-Mar-15	Central	Equitable Share	Program 6	16	
2,025,000	30-Nov-14	10-Mar-15	Northern	Equitable Share	Program 6	16	-
1,500,000	30-Nov-14	10-Mar-15	Central	Equitable Share	Program 6	16	-
437,000	30-Nov-14	10-Mar-15	Eastern	Equitable Share	Program 6	16	
1,200,000	30-Nov-14	10-Mar-15	Eastern	Equitable Share	Program 6	16	
752,000	30-Nov-14	10-Mar-15	Eastern	Equitable Share	Program 6	16	
21,840,427	29-Sep-15	29-Apr-16	Eastern	Equitable Share	Program 6	5,100	10,819
1,860,423	Cancelled	Cancelled	Eastern	Equitable Share	Program 6	5,100	1,860
1,913,979	21-Jan-15	9-Jun-15	Northern	Equitable Share	Program 6	162	1,914
437,000	30-Nov-14	10-Mar-15	Southern	Equitable Share	Program 6	16	.,
1,200,000	30-Nov-14	10-Mar-15	Southern	Equitable Share	Program 6	16	
2,066,722	15-Nov-15	15-Mar-16	Southern	Equitable Share	Program 6	1,064	2,067
2,000,122	30-Nov-14	10-Mar-15	Western	Equitable Share	Program 6	1,004	2,007

No.	Project Classification	Project name	Project description/ type	GIS Co-ordinates	GIS Co-ordinates	Project status	Implementing
			of structure	(Latitude)	(Longitude)		Department / Agent
262	Upgrading and Additions	Theo Twala Primary	School - Primary Grade R - ACT	-26.280	28.397	Final Account	Infrastructure Development
263	Upgrading and Additions	Thoho-Ya-Ndou Primary	School - Primary Grade R - ACT	-25.772	28.051	Final Account	Infrastructure Development
264	Upgrading and Additions	Thorntree Primary	School - Primary Grade R - ACT	-25.592	28.080	Final Account	Infrastructure Development
265	Upgrading and Additions	Thulasizwe Primary School	School - Special	-26.294	28.263	Identified	Infrastructure Development
266	Upgrading and Additions	Thuthukani Sizwe Primary	School - Primary Grade R - ACT	-26.361	28.357	Final Account	Infrastructure Development
		Thuto Bokamoso Primary	'		27.504	Final Account	·
267	Upgrading and Additions	School	School - Primary Grade R - ACT	-26.217	27.504	Fillul Accoulti	Infrastructure Development
268	Upgrading and Additions	Thuto Kitso Secondary	School - Secondary Fencing	-26.495	27.467	Construction	Infrastructure Development
269	Upgrading and Additions	Thuto Pele Secondary	School - Secondary - smart	-26.174	27.784	Construction	Infrastructure Development
		School	classrooms				
270	Upgrading and Additions	Tiisetso Bekezela Primary	School - Primary Fencing	-26.407	27.904	Final Account	Infrastructure Development
272	Upgrading and Additions	Tiyani (Tixane)	School - Primary Fencing	-26.247	27.938	Tender	Infrastructure Development
273	Upgrading and Additions	Tlakukani Primary	School - Primary Grade R - ACT	-25.715	28.369	Final Account	Infrastructure Development
274	Upgrading and Additions	Tlamatlama Primary School	School - Primary - smart	-25.998	28.226	Construction	Infrastructure Development
	3	,,,,,,,	classrooms				
275	Upgrading and Additions	Toekomsrus Primary School	School - Primary Grade R - ACT	-26.204	27.709	Final Account	Infrastructure Development
276	Upgrading and Additions	Tokyo Sexwale Primary	School - Primary Grade R - ACT	-25.610	27.995	Final Account	Infrastructure Development
277	Upgrading and Additions	Townsview Primary	School - Primary Grade R - ACT	-26.259	28.052	Final Account	Infrastructure Development
278	Upgrading and Additions	Tsakani Primary	School - Primary Grade R - ACT	-26.155	27.785	Final Account	Infrastructure Development
279	Upgrading and Additions	Tshepana Primary	School - Primary Grade R - ACT	-26.484	27.848	Final Account	Infrastructure Development
280	Upgrading and Additions	Tshepisa Primary School	School - Primary - smart	-26.005	28.235	Construction	Infrastructure Development
			classrooms				
281	Upgrading and Additions	Tshepisong Primary	School - Primary Grade R - ACT	-26.193	27.806	Final Account	Infrastructure Development
282	Upgrading and Additions	Tsholetsega Primary School	School - Primary Grade R - ACT	-26.143	27.794	Final Account	Infrastructure Development
283	Upgrading and Additions	Tsoelopele Primary	School - Primary Grade R - ACT	-26.686	27.868	Final Account	Infrastructure Development
284	Upgrading and Additions	Ukuthula Farm Primary	School - Primary - Septic tanks	To be Identified	To be Identified	Final Account	Infrastructure Development
		School					
285	Upgrading and Additions	Umnyezane Primary	School - Primary Grade R - ACT	-26.097	28.430	Final Account	Infrastructure Development
286	Upgrading and Additions	Uthando Primary	School - Primary Grade R - ACT	-25.475	28.123	Final Account	Infrastructure Development
287	Upgrading and Additions	Villa Liza Primary	School - Primary Grade R - ACT	-26.323	28.248	Final Account	Infrastructure Development
288	Upgrading and Additions	Vukucinge Primary	School - Primary Grade R - ACT	-26.206	28.485	Final Account	Infrastructure Development
289	Upgrading and Additions	Vulindlela Primary	School - Primary Grade R - ACT	-26.494	27.875	Final Account	Infrastructure Development
290	Upgrading and Additions	Vumbeni Primary	School - Primary Grade R - ACT	-26.352	28.159	Final Account	Infrastructure Development
291	Upgrading and Additions	Waterkloof Primary	School - Primary Grade R - ACT	-25.778	28.240	Final Account	Infrastructure Development
292	Upgrading and Additions	Westbury Secondary School	School - Secondary - smart classrooms	-26.179	27.974	Design	Infrastructure Development
293	Upgrading and Additions	Westgold Primary School	School - Primary Fencing	-26.370	27.707	Final Account	Infrastructure Development
		Westgold Primary-grade R	School - Primary Grade R - BM	-26.186	27.707	Tender	
294	Upgrading and Additions Upgrading and Additions	Westonaria Primary Mine	School - Primary Grade R - ACT			Final Account	Infrastructure Development
295	Upgrading and Additions		· ·	-26.186 -26.200	27.704	Final Account	Infrastructure Development
296		Wychwood Primary	School - Primary Grade R - ACT	1	28.127		Infrastructure Development
297	Upgrading and Additions	Xhobani Primary School	School - Primary Grade R - ACT	-26.462	27.388	Final Account	Infrastructure Development
298	Upgrading and Additions	Yeoville Boys Primary	School - Primary Grade R - ACT	-26.180	28.064	Final Account	Infrastructure Development
299	Upgrading and Additions	Zonkizizwe Primary	School - Primary Grade R - ACT	To be Identified	To be Identified	Final Account	Infrastructure Development
300	Upgrading and Additions or Upgrading and Addit	Zuurbekom Primary School	School - Primary Grade R - ACT	-26.304	27.754	Final Account	Infrastructure Development

3. Ref	3. Refurbishment and Rehabilitation										
1	Refurbishment and	Abram Hlophe Primary	School - Primary - Rehab	-26.381	28.176	Design	Infrastructure Development				
	Rehabilitation										
2	Refurbishment and	Aha Thuto Primary School	School - Primary - Rehab	-26.478	27.861	Design	Infrastructure Development				
	Rehabilitation										
3	Refurbishment and	Ahanang Primary School	School - Primary - Rehab	-26.455	27.770	Tender	Infrastructure Development				
	Rehabilitation										
4	Refurbishment and	Akanyang Primary School	School - Primary - Rehab	To be Identified	To be Identified	Design	Infrastructure Development				
	Rehabilitation										
5	Refurbishment and	Alberton High School -	School - Secondary - Rehab	-26.436	28.509	Final Account	Infrastructure Development				
	Rehabilitation	urgent repairs									

	2015/16 Fir	Programme	Funding Source	Development	Projected	Project Start date	Total Project Cost
Adjusted	Main			Corridor	Completion date		
Appropriation	Appropriation	D /	F :: 11 Cl	F .	10 H 15	2011 14	407.000
-	16 16	Program 6	Equitable Share Equitable Share	Eastern Northern	10-Mar-15 10-Mar-15	30-Nov-14 30-Nov-14	437,000
-	16	Program 6 Program 6	Equitable Share	Northern	10-Mar-15	30-Nov-14	2,400,000 1,314,000
2,000	10	Program 6	Equitable Share	Northern	1-Sep-17	1-Aug-16	40,000,000
2,000	16	Program 6	Equitable Share	Eastern	10-Mar-15	30-Nov-14	1,200,000
-	16	Program 6	Equitable Share	Western	10-Mar-15	30-Nov-14	437,000
-	10	riogiuiii o	Equilable State	Meziciii	10-Wal-13	30-1101-14	437,000
972	972	Program 6	Equitable Share	Western	15-Sep-15	28-Apr-15	972,000
504	-	Program 6	Equitable Share	Western	30-Jul-16	30-Nov-15	52,000,000
73	-	Program 6	Equitable Share	Central	2-Dec-12	19-0ct-11	777,850
1,670	162	Program 6	Equitable Share	Central	15-Feb-16	15-0ct-15	1,670,241
-	16	Program 6	Equitable Share	Northern	10-Mar-15	30-Nov-14	1,200,000
10,459	4,100	Program 6	Equitable Share	Eastern	29-Apr-16	29-Sep-15	25,675,436
-	16	Program 6	Equitable Share	Western	10-Mar-15	30-Nov-14	1,435,000
-	16	Program 6	Equitable Share	Northern	10-Mar-15	30-Nov-14	4,459,000
-	16	Program 6	Equitable Share	Central	10-Mar-15	30-Nov-14	2,129,000
-	16	Program 6	Equitable Share	Western	10-Mar-15	30-Nov-14	437,000
-	16	Program 6	Equitable Share	Central	10-Mar-15	30-Nov-14	437,000
8,305	4,100	Program 6	Equitable Share	Eastern	29-Apr-16	29-Sep-15	20,483,535
-	16	Program 6	Equitable Share	Central	10-Mar-15	30-Nov-14	437,000
-	16	Program 6	Equitable Share	Western	10-Mar-15	30-Nov-14	437,000
-	16	Program 6	Equitable Share	Southern	10-Mar-15	30-Nov-14	1,310,000
20	-	Program 6	Equitable Share	Eastern	20-Mar-12	15-Aug-11	498,451
-	16	Program 6	Equitable Share	Eastern	10-Mar-15	30-Nov-14	1,200,000
-	16	Program 6	Equitable Share	Northern	10-Mar-15	30-Nov-14	1,200,000
-	16	Program 6	Equitable Share	Eastern	10-Mar-15	30-Nov-14	971,000
-	16	Program 6	Equitable Share	Eastern	10-Mar-15	30-Nov-14	437,000
-	16	Program 6	Equitable Share	Central	10-Mar-15	30-Nov-14	437,000
-	16	Program 6	Equitable Share	Eastern	10-Mar-15	30-Nov-14	1,200,000
-	16	Program 6	Equitable Share	Northern	10-Mar-15	30-Nov-14	873,000
225	-	Program 6	Equitable Share	Central	30-Jun-17	30-Jun-16	50,000,000
43	-	Program 6	Equitable Share	Western	2-Dec-12	19-0ct-11	194,914
1,050	769	Program 6	Equitable Share	Western	28-May-16	28-Nov-15	4,485,000
-	16	Program 6	Equitable Share	Western	10-Mar-15	30-Nov-14	437,000
-	16	Program 6	Equitable Share	Eastern	10-Mar-15	30-Nov-14	437,000
_	16	Program 6	Equitable Share	Western	10-Mar-15	30-Nov-14	437,000
-	16	Program 6	Equitable Share	Central	10-Mar-15	30-Nov-14	437,000
-	16	Program 6	Equitable Share	Central	10-Mar-15	30-Nov-14	437,000
-	16	Program 6	Equitable Share	Western	10-Mar-15	30-Nov-14	437,000
193,669	286,070						
55	1,008	Program 6	Equitable Share	Eastern	15-Nov-16	15-Nov-15	69,000,000
33	1,000	Trogram o	Equiusio Situro	Eusioni	13110110	15 1107 13	07,000,000
115	1,901	Program 6	Equitable Share	Central	15-Mar-16	15-Nov-15	2,300,000
145	1,714	Program 6	Equitable Share	Central	28-Apr-16	15-Oct-15	4,596,000
10	485	Program 6	Equitable Share	Northern	24-Mar-17	24-Nov-15	13,800,000
5,323	373	Program 6	Equitable Share	Central	30-Jun-15	2-0ct-12	29,225,740

No.	Project Classification	Project name	Project description/ type of structure	GIS Co-ordinates (Latitude)	GIS Co-ordinates (Longitude)	Project status	Implementing Department / Agent
6	Refurbishment and Rehabilitation	Alra Park Prim	School - Primary - Rehab	-26.436	28.509	Construction	Infrastructure Development
7	Refurbishment and Rehabilitation	Amogelang LSEN School	School - Specialised - Rehab	-25.483	28.123	Final Account	Infrastructure Development
8	Refurbishment and Rehabilitation	Amos Maphanga Secondary	School - Secondary - Rehab	-26.113	28.482	Design	Infrastructure Development
9	Refurbishment and Rehabilitation	Aston Manor Primary School	School - Primary - Rehab	-26.088	28.241	Design	Infrastructure Development
10	Refurbishment and Rehabilitation	Athlone Girls High School	School - Secondary - Rehab	-26.171	28.091	Design	Infrastructure Development
11	Refurbishment and Rehabilitation	Atlholang Primary School	School - Primary - Rehab	-26.155	27.775	Final Account	Infrastructure Development
12	Refurbishment and Rehabilitation	Aurora Girls High	School - Secondary - Rehab	-26.239	27.848	Design	Infrastructure Development
13	Refurbishment and Rehabilitation	Bafikile Primary School	School - Primary - Rehab	-26.271	27.868	Design	Infrastructure Development
14	Refurbishment and Rehabilitation	Bafokeng Primary School	School - Primary - Rehab	-26.502	27.848	Tender	Infrastructure Development
15	Refurbishment and Rehabilitation	Baleseng Primary School	School Primary - Storm damage	-25.547	28.104	Final Account	Infrastructure Development
16	Refurbishment and Rehabilitation	Barnato Park High School	School - Secondary - Rehab	-26.185	28.051	Construction	Infrastructure Development
17	Refurbishment and Rehabilitation	Bedfordview High School	School - Secondary - Rehab	-26.196	28.128	Construction	Infrastructure Development
18	Refurbishment and Rehabilitation	Benoni Junior Primary School	School - Primary - Rehab	-26.187	28.301	Final Account	Infrastructure Development
19	Refurbishment and Rehabilitation	Bethesda Special School LSEN	School - Specialised - Rehab	-25.572	28.015	Final Account	Infrastructure Development
20	Refurbishment and Rehabilitation	Blairgowrie Primary	School - Primary - Rehab	-26.126	28.002	Design	Infrastructure Development
21	Refurbishment and Rehabilitation	Boiteko School(LSEN)	School - Specialised - Rehab	-26.328	27.331	Construction	Infrastructure Development
22	Refurbishment and Rehabilitation	Boitumelong Secondary	School - Secondary - Rehab	-26.003	28.238	Cancelled	Infrastructure Development
23	Refurbishment and Rehabilitation	Boksburg High School	School - Secondary - Rehab	-26.224	28.254	Construction	Infrastructure Development
24	Refurbishment and Rehabilitation	Botse-Botse Sec	School - Secondary - Rehab	-25.467	28.092	Final Account	Infrastructure Development
25	Refurbishment and Rehabilitation	Bramley Primary School	School - Primary - Rehab	-26.124	28.079	Tender	Infrastructure Development
26	Refurbishment and Rehabilitation	Brixton Primary	School - Primary - Rehab	-26.193	28.006	Construction	Infrastructure Development
27	Refurbishment and Rehabilitation	Broedestroom Primary School	School - Primary - Rehab	-25.769	27.959	Construction	Infrastructure Development
28	Refurbishment and Rehabilitation	Bronkhorstspruit Primary School	School - Primary - Rehab	-25.809	28.711	Construction	Infrastructure Development
29	Refurbishment and Rehabilitation	Carlton Jones High School	School - Secondary - Rehab	-26.368	27.404	Final Account	Infrastructure Development
30	Refurbishment and Rehabilitation	Chipa Tabane Secondary School	School - Secondary - Rehab	-25.642	28.528	Final Account	Infrastructure Development
31	Refurbishment and Rehabilitation	Chivirikani Primary School	School - Primary - Rehab	-25.716	28.137	Final Account	Infrastructure Development
32	Refurbishment and	Chris J Botha Secondary	School - Secondary - Rehab	-26.189	27.960	Construction	Infrastructure Development
33	Rehabilitation Refurbishment and Rehabilitation	School Coronation LSEN School	School - Secondary - Rehab	-26.193	28.006	Final Account	Infrastructure Development

Total Project Cost	Project Start date	Projected	Development	Funding Source	Programme		nancial Year
		Completion date	Corridor			Main Appropriation	Adjusted Appropriation
3,513,425	21-Apr-15	30-Nov-15	Eastern	Equitable Share	Program 6	681	2,321
12,855,443	30-Jan-14	30-0ct-14	Northern	Equitable Share	Program 6	-	662
5,750,000	15-Jan-16	15-Aug-16	Eastern	Equitable Share	Program 6	2,523	50
34,500,000	30-Jun-16	30-Jun-17	Eastern	Equitable Share	Program 6	-	90
34,500,000	30-Jun-16	30-Jun-17	Central	Equitable Share	Program 6	-	50
15,553,994	4-Feb-14	15-Sep-15	Western	Equitable Share	Program 6	2,148	2,565
8,079,000	15-Nov-15	15-Jul-16	Central	Equitable Share	Program 6	240	82
13,800,000	15-Jan-16	15-Aug-16	Eastern	Equitable Share	Program 6	1,494	115
25,029,354	15-Nov-15	15-Jul-16	Southern	Equitable Share	Program 6	4,223	206
1,704,126	28-Jan-14	15-Apr-14	Northern	Equitable Share	Program 6	-	246
25,598,050	16-Apr-15	30-Nov-15	Central	Equitable Share	Program 6	2,330	4,000
6,132,000	11-Mar-15	31-May-16	Eastern	Equitable Share	Program 6	1,680	4,000
7,390,558	8-Feb-12	5-Apr-13	Eastern	Equitable Share	Program 6	-	203
14,258,339	8-Feb-12	30-Aug-15	Northern	Equitable Share	Program 6	-	10,206
2,300,000	15-0ct-15	15-Apr-16	Central	Equitable Share	Program 6	681	75
9,110,435	11-Apr-14	30-Nov-15	Western	Equitable Share	Program 6	-	913
-	Cancelled	Cancelled	Eastern	Equitable Share	Program 6	2,993	
19,745,279	1-Dec-14	30-Nov-15	Eastern	Equitable Share	Program 6	3,047	13,682
10,093,000	12-Jun-14	5-Mar-15	Northern	Equitable Share	Program 6	1,792	1,653
500,000	20-0ct-15	30-Jan-16	Central	Equitable Share	Program 6	1,494	25
24,995,000	4-Jul-13	15-Sep-15	Central	Equitable Share	Program 6	373	3,086
15,129,000	14-Apr-15	30-Dec-15	Northern	Equitable Share	Program 6	-	2,199
5,296,013	3-Aug-15	28-Apr-16	Northern	Equitable Share	Program 6	461	1,000
4,610,472	25-Mar-15	18-Aug-15	Western	Equitable Share	Program 6	1,228	4,610
13,123,171	19-May-11	7-Dec-12	Northern	Equitable Share	Program 6	-	367
5,311,923	31-Aug-11	3-Sep-12	Eastern	Equitable Share	Program 6	-	137
11,882,000	24-Jan-14	30-Nov-15	Northern	Equitable Share	Program 6	1,076	1,594
7,768,696	26-0ct-12	14-May-13	Central	Equitable Share	Program 6	-	232

No.	Project Classification	Project name	Project description/ type	GIS Co-ordinates	GIS Co-ordinates (Longitude)	Project status	Implementing Department / Agent
			or shoclore	(Lumbuc)	(Longitude)		Department / Agent
34	Refurbishment and Rehabilitation	Coronation Secondary	School - Secondary - Rehab	-26.194	27.977	Tender	Infrastructure Development
35	Refurbishment and Rehabilitation	Cosmo City No.1 Primary School	School - Primary - Rehab	-26.018	27.930	Design	Infrastructure Development
36	Refurbishment and Rehabilitation	Cosmo City Secondary School	School - Secondary - Rehab	-25.809	28.711	Tender	Infrastructure Development
37	Refurbishment and Rehabilitation	Daliwonga Sec	School - Secondary - Rehab	-26.232	27.889	Construction	Infrastructure Development
38	Refurbishment and Rehabilitation	Dan Kutumela Secondary	School - Secondary - Rehab	-25.783	28.720	Tender	Infrastructure Development
39	Refurbishment and Rehabilitation	Daspoort	School - Secondary - Rehab	-25.713	28.142	Construction	Infrastructure Development
40	Refurbishment and	Delta park LSEN (Completion Contract)	School - Specialised - Rehab	-26.436	28.509	Design	Infrastructure Development
41	Refurbishment and Rehabilitation	Delta park LSEN (Contract terminated)	School - Specialised - Rehab	-26.121	28.004	Final Account	Infrastructure Development
42	Refurbishment and Rehabilitation	Dikgabane Primary	School - Primary - Rehab	-26.279	27.847	Design	Infrastructure Development
43	Refurbishment and Rehabilitation	Ditau Primary	School - Primary - Rehab	-26.249	27.922	Tender	Infrastructure Development
44	Refurbishment and Rehabilitation	Drommedaris Primary School	School - Primary - Rehab	-25.764	28.304	Final Account	Infrastructure Development
45	Refurbishment and Rehabilitation	Edenpark Primary	School - Primary - Rehab	-26.374	28.127	Construction	Infrastructure Development
46	Refurbishment and Rehabilitation	Edleen Primary	School - Primary - Rehab	-26.096	28.197	Construction	Infrastructure Development
47	Refurbishment and Rehabilitation	Eendracht Primary School	School - Primary - Rehab	-26.224	27.909	Final Account	Infrastructure Development
48	Refurbishment and Rehabilitation	Ekangala Secondary School	School - Secondary - Rehab	-26.240	28.435	Final Account	Infrastructure Development
49	Refurbishment and Rehabilitation	Ekuthuleni Primary	School - Primary - Rehab	-25.750	28.211	Final Account paid	Infrastructure Development
50	Refurbishment and Rehabilitation	Eldorado Park secondary	School - Secondary - Rehab	-26.292	27.902	Construction	Infrastructure Development
51	Refurbishment and Rehabilitation	Eldridge Primary School	School - Primary - Rehab	-26.297	27.920	Construction	Infrastructure Development
52	Refurbishment and Rehabilitation	Elsie Ngidi Primary School	School - Primary - Rehab	-26.282	27.852	Final Account	Infrastructure Development
53	Refurbishment and Rehabilitation	Ema Primary	School - Primary - Rehab	-25.483	28.046	Construction	Infrastructure Development
54	Refurbishment and Rehabilitation	Emdeni Secondary School	School - Secondary - Rehab	-26.189	27.960	Final Account paid	Infrastructure Development
55	Refurbishment and Rehabilitation	Emmanuel Primary School	School - Primary - Rehab	-25.831	28.197	Final Account paid	Infrastructure Development
56	Refurbishment and Rehabilitation	Endicott Primary School	School - Primary - Rehab	-26.288	28.592	Final Account	Infrastructure Development
57	Refurbishment and Rehabilitation	Enkangala Primary School	School - Primary - Rehab	-26.148	28.413	Construction	Infrastructure Development
58	Refurbishment and Rehabilitation	Eureka High School	School - Secondary - Rehab	-26.240	28.435	Construction	Infrastructure Development
59	Refurbishment and Rehabilitation	Evaton Primary School	School - Primary - Rehab	-25.580	28.018	Tender	Infrastructure Development
60	Refurbishment and Rehabilitation	Ezibeleni LSEN / Zimeleni	School - Specialised - Rehab	-26.324	28.148	Tender	Infrastructure Development
61	Refurbishment and Rehabilitation	Filadelfia LSEN School	School - Specialised - Rehab	-25.547	28.088	Final Account	Infrastructure Development

Total Project Cost	Project Start date	Projected	Development	Funding Source	Programme	2015/16 Fir	
		Completion date	Corridor			Main Appropriation	Adjusted Appropriation
15,000,000	30-Nov-15	30-Jun-16	Central	Equitable Share	Program 6	2,340	75
17,250,000	15-Jan-16	30-Aug-16	Central	Equitable Share	Program 6	700	61
4,025,000	15-Jan-16	15-Jan-17	Central	Equitable Share	Program 6	-	59
20,130,231	25-Nov-14	30-0ct-15	Central	Equitable Share	Program 6	6,161	15,090
395,690	30-0ct-15	30-Dec-15	Northern	Equitable Share	Program 6	718	15
19,825,517	30-Mar-15	27-Mar-16	Northern	Equitable Share	Program 6	1,867	10,538
20,000,000	28-Feb-16	31-Mar-17	Central	Equitable Share	Program 6	-	50
36,971,000	16-Jul-14	14-Sep-15	Central	Equitable Share	Program 6	9,202	7,397
5,750,000	15-Jan-16	30-Aug-16	Central	Equitable Share	Program 6	2,527	51
34,000,000	30-0ct-16	30-Jun-17	Central	Equitable Share	Program 6	934	10
11,601,640	30-Aug-11	30-Mar-12	Eastern	Equitable Share	Program 6	-	374
8,317,000	20-Mar-15	30-Nov-15	Eastern	Equitable Share	Program 6	3,106	2,000
6,767,000	26-Jun-15	30-Nov-15	Eastern	Equitable Share	Program 6	2,527	2,000
5,402,046	19-May-11	15-May-12	Northern	Equitable Share	Program 6	-	600
11,253,204	27-Aug-12	21-Feb-14	Northern	Equitable Share	Program 6	-	338
4,201,812	26-Jun-13	26-Mar-14	Central	Equitable Share	Program 6	-	155
20,065,166	20-Nov-14	30-0ct-15	Central	Equitable Share	Program 6	3,327	10,564
18,023,100	27-Nov-13	30-Nov-15	Central	Equitable Share	Program 6	3,585	6,000
6,118,000	24-Nov-14	14-Jul-15	Central	Equitable Share	Program 6	1,659	3,206
3,244,072	15-Jul-15	30-Nov-15	Northern	Equitable Share	Program 6	4,668	1,600
13,401,366	26-Jun-13	6-May-14	Central	Equitable Share	Program 6	-	463
7,087,723	21-Jun-13	11-Mar-14	Southern	Equitable Share	Program 6	-	1,509
10,696,000	28-Mar-14	12-Jun-15	Eastern	Equitable Share	Program 6	2,151	200
13,379,000	4-Nov-14	30-Nov-15	Eastern	Equitable Share	Program 6	3,627	8,840
29,617,115	31-Mar-15	10-Nov-15	Eastern	Equitable Share	Program 6	747	23,794
4,025,000	30-Jun-16	30-Jun-17	Southern	Equitable Share	Program 6	-	69
11,500,000	20-0ct-15	20-Jun-16	Eastern	Equitable Share	Program 6	3,974	75
18,677,000	31-Mar-14	13-Aug-15	Northern	Education Infrastructure Grant	Program 6	717	3,186

No.	Project Classification	Project name	Project description/ type of structure	GIS Co-ordinates (Latitude)	GIS Co-ordinates (Longitude)	Project status	Implementing Department / Agent
62	Refurbishment and Rehabilitation	Florida Park High School	School - Primary - Rehab	-26.424	27.868	Final Account	Infrastructure Development
63	Refurbishment and Rehabilitation	Fontanus Secondary School	School - Secondary - Rehab	-26.239	27.823	Cancelled	Infrastructure Development
64	Refurbishment and Rehabilitation	Fred Clarc Primary	School - Primary - Rehab	-26.256	27.886	Construction	Infrastructure Development
65	Refurbishment and Rehabilitation	George Mbilase Primary School	School - Primary - Rehab	-26.129	28.472	Construction	Infrastructure Development
66	Refurbishment and Rehabilitation	Graceland Combined School	School - Secondary - Rehab	-26.260	28.215	Design	Infrastructure Development
67	Refurbishment and Rehabilitation	Gresswold LSEN	School - Specialised - Rehab	-26.134	28.089	Construction	Infrastructure Development
68	Refurbishment and Rehabilitation	Hillcrest Primary School	School - Primary - Rehab	-26.199	28.101	Design	Infrastructure Development
69	Refurbishment and Rehabilitation	Hlompanang Secondary	School - Secondary - Rehab	-25.544	28.107	Design	Infrastructure Development
70	Refurbishment and Rehabilitation	Hoerskool Alberton	School - Secondary - Rehab	-26.266	28.131	Construction	Infrastructure Development
71	Refurbishment and Rehabilitation	Hoerskool Birchleigh	School - Secondary - Rehab	-26.056	28.236	Tender	Infrastructure Development
72	Refurbishment and Rehabilitation	Hoerskool Centurion	School - Secondary - Rehab	-25.831	28.197	Construction	Infrastructure Development
73	Refurbishment and Rehabilitation	Hoerskool De Wilgers	School - Secondary - Rehab	-25.764	28.304	Construction	Infrastructure Development
74	Refurbishment and Rehabilitation	Hoerskool Kempton Park	School - Secondary - Rehab	-25.461	28.132	Final Account paid	Infrastructure Development
75	Refurbishment and Rehabilitation	Hoerskool President	School - Secondary - Rehab	-26.257	28.000	Construction	Infrastructure Development
76	Refurbishment and Rehabilitation	Holy Trinity Secondary School	School - Secondary - Rehab	-26.196	28.128	Final Account	Infrastructure Development
77	Refurbishment and Rehabilitation	HTS Springs	School - Secondary - Rehab	-26.259	28.449	Construction	Infrastructure Development
78	Refurbishment and Rehabilitation	Hugenoot Primary School	School - Primary - Rehab	-26.199	27.992	Construction	Infrastructure Development
79	Refurbishment and Rehabilitation	Ikusasa Secondary	School - Secondary - Rehab	-26.009	28.240	Design	Infrastructure Development
80	Refurbishment and Rehabilitation	Inkukuleko Ye Sizwe	School - Primary - Rehab	-26.378	27.876	Design	Infrastructure Development
81	Refurbishment and Rehabilitation	Inxiweni Primary School (Completion Contract)	School - Primary - Rehab	-26.020	28.218	Design	Infrastructure Development
82	Refurbishment and Rehabilitation	Itireleng Primary School	School - Specialised - Rehab	-26.168	27.790	Design	Infrastructure Development
83	Refurbishment and	Itireleng LSEN School	School - Specialised - Rehab	-25.374	28.265	Tender	Infrastructure Development
84	Refurbishment and Rehabilitation	Jabulani Technical High	School - Secondary - Rehab	-26.245	27.856	Tender	Infrastructure Development
85	Refurbishment and Rehabilitation	Jeppe High Preparatory School	School - Primary - Rehab	-26.201	28.076	Tender	Infrastructure Development
86	Refurbishment and Rehabilitation	Johannesburg Girls Preparotary School	School - Primary - Rehab	-26.184	28.051	Construction	Infrastructure Development
87	Refurbishment and Rehabilitation	Jules High School	School - Secondary - Rehab	-26.205	28.069	Construction	Infrastructure Development
88	Refurbishment and Rehabilitation	Kamohelo Primary	School - Primary - Rehab	-26.319	27.327	Design	Infrastructure Development
89	Refurbishment and Rehabilitation	Katorus College	School - Secondary - Rehab	To be Identified	To be Identified	Design	Infrastructure Development

Total Project Cost	Project Start date	Projected	Development	Funding Source	Programme		nancial Year
		Completion date	Corridor			Main Appropriation	Adjusted Appropriation
17,709,276	15-Jul-11	24-Apr-12	Central	Equitable Share	Program 6	-	26
	Cancelled	Cancelled	Northern	Equitable Share	Program 6	373	-
9,182,144	12-Jun-14	30-Nov-15	Central	Equitable Share	Program 6	-	2,060
15,524,000	20-May-15	5-Feb-16	Eastern	Equitable Share	Program 6	3,734	3,065
5,750,000	15-Jan-16	15-Aug-16	Eastern	Equitable Share	Program 6	2,527	50
26,234,000	2-Dec-14	30-Nov-15	Central	Equitable Share	Program 6	5,526	16,369
5,750,000	15-Jan-16	15-Aug-16	Central	Equitable Share	Program 6	934	47
16,090,883	15-Jan-16	15-Aug-16	Northern	Equitable Share	Program 6	2,527	89
39,859,904	11-May-15	21-Dec-15	Eastern	Equitable Share	Program 6	3,734	26,000
5,240,000	30-0ct-15	30-Apr-16	Eastern	Equitable Share	Program 6	1,597	80
1,386,972	23-Sep-15	30-Dec-16	Northern	Equitable Share	Program 6	1,120	1,300
1,924,000	20-May-15	30-Nov-15	Northern	Equitable Share	Program 6	681	1,924
29,099,543	24-Jun-13	30-Sep-14	Eastern	Equitable Share	Program 6	-	79
11,400,000	30-Aug-15	30-Apr-16	Central	Equitable Share	Program 6	2,913	2,500
6,244,274	21-Nov-11	15-May-15	Northern	Equitable Share	Program 6	-	685
18,054,000	21-Nov-14	30-Nov-15	Eastern	Equitable Share	Program 6	4,481	12,326
7,471,159	25-Mar-15	23-Nov-15	Central	Equitable Share	Program 6	1,956	4,117
70,050,262	30-Nov-15	30-Jul-16	Eastern	Equitable Share	Program 6	2,402	200
105,800,000	30-Nov-15	28-Feb-17	Central	Equitable Share	Program 6	2,614	60
3,500,000	15-0ct-15	31-Mar-16	Eastern	Equitable Share	Program 6	2,151	28
7,130,000	30-Aug-16	30-Apr-17	Northern	Equitable Share	Program 6	3,077	25
7,130,000	30-Nov-15	30-0ct-16	Northern	Education Infrastructure Grant	Program 6	2,511	84
55,200,000	15-0ct-15	15-0ct-16	Central	Equitable Share	Program 6	2,987	287
2,051,252	1-0ct-15	30-Jun-16	Central	Equitable Share	Program 6	681	34
18,774,758	26-Mar-15	30-Apr-16	Central	Equitable Share	Program 6	2,240	10,378
17,107,000	9-Dec-14	30-Apr-16	Central	Equitable Share	Program 6	4,694	5,240
11,500,000	30-Nov-15	30-Jul-16	Western	Equitable Share	Program 6	2,402	78
5,750,000	30-Nov-15	30-Jul-16	Eastern	Equitable Share	Program 6	681	10

No.	Project Classification	Project name	Project description/ type of structure	GIS Co-ordinates (Latitude)	GIS Co-ordinates (Longitude)	Project status	Implementing Department / Agent
90	Refurbishment and	Khanya Lesedi Sec	School - Secondary - Rehab	-26.559	28.324	Construction	Infrastructure Development
91	Rehabilitation Refurbishment and Rehabilitation	Kholwani Primary School	School - Primary - Rehab	-26.243	27.852	Construction	Infrastructure Development
92	Refurbishment and Rehabilitation	Khululekani Primary	School - Primary - Rehab	-26.196	27.769	Design	Infrastructure Development
93	Refurbishment and Rehabilitation	Klipspruit-West Secondary	School - Secondary - Rehab	-25.809	28.711	Design	Infrastructure Development
94	Refurbishment and Rehabilitation	Kondelelani Primary	School - Primary - Rehab	-25.459	28.118	Design	Infrastructure Development
95	Refurbishment and Rehabilitation	Krugerlaan LSEN School	School - Specialised - Rehab	-26.498	27.878	Design	Infrastructure Development
96	Refurbishment and Rehabilitation	Kwadedangendlela Secondary School	School - Secondary - Rehab	-26.514	28.354	Design	Infrastructure Development
97	Refurbishment and Rehabilitation	Laerskool AG Visser	School - Primary - Rehab	-26.527	28.364	Final Account	Infrastructure Development
98	Refurbishment and Rehabilitation	Laerskool Danie Theron	School - Primary - Rehab	-26.317	28.004	Construction	Infrastructure Development
99	Refurbishment and Rehabilitation	Laerskool Frikkie Meyer	School - Primary - Rehab	-26.700	27.827	Design	Infrastructure Development
100	Refurbishment and Rehabilitation	Laerskool Kameelfontein	School - Primary - Rehab	-25.602	28.404	Design	Infrastructure Development
101	Refurbishment and Rehabilitation	Laerskool Louis Leipoldt	School - Primary - Rehab	-25.713	28.142	Design	Infrastructure Development
102	Refurbishment and Rehabilitation	Laerskool Noordhoek	School - Primary - Rehab	-26.199	27.992	Design	Infrastructure Development
103	Refurbishment and Rehabilitation	Laerskool Vaalrivier	School - Primary - Rehab	-26.719	27.753	Design	Infrastructure Development
104	Refurbishment and Rehabilitation	Laerskool Verkenner	School - Primary - Rehab	-26.192	28.324	Design	Infrastructure Development
105	Refurbishment and Rehabilitation	Laerskool Werda	School - Primary - Rehab	-26.257	28.449	Tender	Infrastructure Development
106	Refurbishment and Rehabilitation	Laerskools Drie Riviere	School - Primary - Rehab	-26.657	27.967	Design	Infrastructure Development
107	Refurbishment and Rehabilitation	Lakeside Estate Primary	School - Primary - Rehab	-26.516	27.891	Design	Infrastructure Development
108	Refurbishment and Rehabilitation	Lakeside Primary	School - Primary - Rehab	-26.235	28.233	Design	Infrastructure Development
109	Refurbishment and Rehabilitation	Lenasia South Secondary	School - Secondary - Rehab	-26.225	27.874	Final Account	Infrastructure Development
110	Refurbishment and Rehabilitation	Lethabong Secondary School	School - Secondary - Rehab	-25.506	28.106	Identified	Infrastructure Development
111	Refurbishment and Rehabilitation	Lobone Secondary School	School - Secondary - Rehab	-26.184	28.051	Final Account	Infrastructure Development
112	Refurbishment and Rehabilitation	Lucas Motshabanosi Secondary School	School - Secondary - Rehab	-26.185	28.051	Final Account paid	Infrastructure Development
113	Refurbishment and Rehabilitation	Lyttelton Manor High	School - Secondary - Rehab	-25.835	28.201	Design	Infrastructure Development
114	Refurbishment and Rehabilitation	Lyttelton Primary	School - Primary - Rehab	-25.827	28.200	Design	Infrastructure Development
115	Refurbishment and Rehabilitation	Mahlenga Secondary School	School - Secondary - Rehab	-26.096	28.197	Final Account	Infrastructure Development
116	Refurbishment and Rehabilitation	Makgake Primary School	School - Primary - Rehab	-25.380	28.281	Tender	Infrastructure Development
117	Refurbishment and Rehabilitation	Malvern Primary School	School - Primary - Rehab	-26.317	28.004	Design	Infrastructure Development

	Adjusted Appropriation 8,904 5,000 159 40 25 25 45 4,419
9,486,000 5-Feb-15 7-Sep-15 Southern Equitable Share Program 6 2,987 17,080,451 7-Nov-14 30-May-16 Central Equitable Share Program 6 2,614 57,651,602 30-Nov-15 30-Jul-16 Western Equitable Share Program 6 717 14,610,634 2-Jan-16 24-Oct-17 Central Equitable Share Program 6 373 37,007,423 30-Nov-15 30-Jul-16 Northern Equitable Share Program 6 754 34,500,000 30-Jun-16 30-Jun-17 Southern Equitable Share Program 6 - 7,178,000 10-Dec-14 14-Aug-15 Southern Equitable Share Program 6 2,680 6,895,000 8-May-15 8-Jan-16 Northern Equitable Share Program 6 2,575 5,750,000 15-Aug-16 30-May-17 Northern Equitable Share Program 6 2,575 5,750,000 15-Aug-16 30-May-17 Northern Equitable Share Program 6	8,904 5,000 159 40 25 25 45
57,651,602 30-Nov-15 30-Jul-16 Western Equitable Share Program 6 717 14,610,634 2-Jan-16 24-Oct-17 Central Equitable Share Program 6 373 37,007,423 30-Nov-15 30-Jul-16 Northern Equitable Share Program 6 754 34,500,000 30-Jun-16 30-Jun-17 Southern Equitable Share Program 6 - 7,178,000 10-Dec-14 14-Aug-15 Southern Equitable Share Program 6 2,680 6,895,000 8-May-15 8-Jan-16 Northern Equitable Share Program 6 2,575 5,750,000 15-Aug-16 30-May-17 Northern Equitable Share Program 6 934 5,750,000 15-Aug-16 30-May-17 Northern Equitable Share Program 6 2,263	159 40 25 25 45
14,610,634 2-Jan-16 24-Oct-17 Central Equitable Share Program 6 373 37,007,423 30-Nov-15 30-Jul-16 Northern Equitable Share Program 6 754 34,500,000 30-Jun-16 30-Jun-17 Southern Equitable Share Program 6 - 34,500,000 30-Jun-16 30-Jun-17 Central Equitable Share Program 6 - 7,178,000 10-Dec-14 14-Aug-15 Southern Equitable Share Program 6 2,680 6,895,000 8-May-15 8-Jan-16 Northern Equitable Share Program 6 2,575 5,750,000 15-Aug-16 30-May-17 Northern Equitable Share Program 6 934 5,750,000 15-Aug-16 30-May-17 Northern Equitable Share Program 6 2,263	40 25 25 45
37,007,423 30-Nov-15 30-Jul-16 Northern Equitable Share Program 6 754 34,500,000 30-Jun-16 30-Jun-17 Southern Equitable Share Program 6 - 34,500,000 30-Jun-16 30-Jun-17 Central Equitable Share Program 6 - 7,178,000 10-Dec-14 14-Aug-15 Southern Equitable Share Program 6 2,680 6,895,000 8-May-15 8-Jan-16 Northern Equitable Share Program 6 2,575 5,750,000 15-Aug-16 30-May-17 Northern Equitable Share Program 6 934 5,750,000 15-Aug-16 30-May-17 Northern Equitable Share Program 6 2,263	25 25 45
34,500,000 30-Jun-16 30-Jun-17 Southern Equitable Share Program 6 - 34,500,000 30-Jun-16 30-Jun-17 Central Equitable Share Program 6 - 7,178,000 10-Dec-14 14-Aug-15 Southern Equitable Share Program 6 2,680 6,895,000 8-May-15 8-Jan-16 Northern Equitable Share Program 6 2,575 5,750,000 15-Aug-16 30-May-17 Northern Equitable Share Program 6 934 5,750,000 15-Aug-16 30-May-17 Northern Equitable Share Program 6 2,263	25 45
34,500,000 30-Jun-16 30-Jun-17 Central Equitable Share Program 6 - 7,178,000 10-Dec-14 14-Aug-15 Southern Equitable Share Program 6 2,680 6,895,000 8-May-15 8-Jan-16 Northern Equitable Share Program 6 2,575 5,750,000 15-Aug-16 30-May-17 Northern Equitable Share Program 6 934 5,750,000 15-Aug-16 30-May-17 Northern Equitable Share Program 6 2,263	45
7,178,000 10-Dec-14 14-Aug-15 Southern Equitable Share Program 6 2,680 6,895,000 8-May-15 8-Jan-16 Northern Equitable Share Program 6 2,575 5,750,000 15-Aug-16 30-May-17 Northern Equitable Share Program 6 934 5,750,000 15-Aug-16 30-May-17 Northern Equitable Share Program 6 2,263	
6,895,000 8-May-15 8-Jan-16 Northern Equitable Share Program 6 2,575 5,750,000 15-Aug-16 30-May-17 Northern Equitable Share Program 6 934 5,750,000 15-Aug-16 30-May-17 Northern Equitable Share Program 6 2,263	4,419
5,750,000 15-Aug-16 30-May-17 Northern Equitable Share Program 6 934 5,750,000 15-Aug-16 30-May-17 Northern Equitable Share Program 6 2,263	•
5,750,000 15-Aug-16 30-May-17 Northern Equitable Share Program 6 2,263	5,365
	10
5,000,000 30-Jun-16 30-Jun-17 Northern Equitable Share Program 6	39
	58
34,500,000 30-Jun-16 30-Jun-17 Eastern Equitable Share Program 6 -	25
3,000,000 15-Aug-16 30-May-17 Southern Equitable Share Program 6 718	28
32,200,000 15-Aug-16 30-May-17 Eastern Equitable Share Program 6 717	30
2,300,000 15-Jan-16 30-Sep-16 Central Equitable Share Program 6 1,494	60
5,750,000 15-Aug-16 30-May-17 Southern Equitable Share Program 6 3,771	88
48,272,269 15-Aug-16 30-May-17 Southern Equitable Share Program 6 754	71
5,750,000 15-Aug-16 30-May-17 Southern Equitable Share Program 6 1,449	10
17,513,158 13-Feb-14 7-May-15 Central Equitable Share Program 6 -	1,769
14,000,000 1-Oct-15 31-Mar-17 Northern Equitable Share Program 6 -	50
7,439,504	1,000
6,703,116 12-Sep-12 15-May-13 Northern Equitable Share Program 6 -	564
5,750,000 15-Aug-16 30-May-17 Northern Equitable Share Program 6 681	206
5,750,000 15-Aug-16 30-May-17 Northern Equitable Share Program 6 681	10
2,894,330 27-Aug-12 30-Jul-13 Northern Equitable Share Program 6 -	500
17,250,000 30-Nov-15 30-Sep-16 Northern Equitable Share Program 6 269	73
34,500,000 30-Jun-16 30-Jun-17 Central Equitable Share Program 6 -	35

No.	Project Classification	Project name	Project description/ type of structure	GIS Co-ordinates (Latitude)	GIS Co-ordinates (Longitude)	Project status	Implementing Department / Agent
118	Refurbishment and Rehabilitation	Mamellong Secondary	School - Secondary - Rehab	-26.344	28.379	Final Account	Infrastructure Development
119	Refurbishment and Rehabilitation	Mandlomsobo Primary	School - Primary - Rehab	-26.243	27.852	Final Account paid	Infrastructure Development
120	Refurbishment and Rehabilitation	Mapenane Secondary	School - Secondary - Rehab	-25.589	27.983	Design	Infrastructure Development
121	Refurbishment and Rehabilitation	Marhulana Primary School	School - Primary - Rehab	-25.783	28.061	Final Account paid	Infrastructure Development
122	Refurbishment and Rehabilitation	Mathaga Primary School	School Primary - Storm damage	-26.024	28.201	Final Account paid	Infrastructure Development
123	Refurbishment and Rehabilitation	Matshediso Primary School	School - Primary - Rehab	-26.363	28.370	Design	Infrastructure Development
124	Refurbishment and Rehabilitation	Mayibuye Prim	School - Primary - Rehab	-26.033	28.162	Tender	Infrastructure Development
125	Refurbishment and Rehabilitation	Meetseng Primary School	School - Primary - Rehab	-26.559	28.324	Final Account	Infrastructure Development
126	Refurbishment and Rehabilitation	Meetseng Primary School	School Primary - Storm damage	-26.224	28.254	Final Account	Infrastructure Development
127	Refurbishment and Rehabilitation	Mezodo Vocational LSEN	School - Specialised - Rehab	-26.214	27.871	Construction	Infrastructure Development
128	Refurbishment and Rehabilitation	Minerva Secondary School	School - Secondary - Rehab	-26.374	28.127	Final Account	Infrastructure Development
129	Refurbishment and Rehabilitation	Mmabana Primary	School - Primary - Rehab	-25.461	28.132	Construction	Infrastructure Development
130	Refurbishment and Rehabilitation	Mncube Secondary	School - Secondary - Rehab	-26.273	27.870	Final Account paid	Infrastructure Development
131	Refurbishment and Rehabilitation	Modiselle Primary	School - Primary - Rehab	-25.580	28.018	Construction	Infrastructure Development
132	Refurbishment and Rehabilitation	Moditela Middle School	School Primary - Storm damage	-25.739	28.133	Final Account paid	Infrastructure Development
133	Refurbishment and Rehabilitation	Molefe-Mooke Primary	School - Primary - Rehab	-26.196	28.128	Tender	Infrastructure Development
134	Refurbishment and Rehabilitation	Mondeor Primary	School - Primary - Rehab	-26.277	28.003	Final Account	Infrastructure Development
135	Refurbishment and Rehabilitation	Moriting primary	School - Primary - Rehab	-25.996	28.238	Final Account	Infrastructure Development
136	Refurbishment and Rehabilitation	Motsweding Primary	School - Primary - Rehab	-25.783	28.061	Construction	Infrastructure Development
137	Refurbishment and Rehabilitation	Mqiniswa Primary School	School - Primary - Rehab	-26.292	27.902	Final Account	Infrastructure Development
138	Refurbishment and Rehabilitation	Musi Comprehensive	School - Secondary - Rehab	-26.285	27.856	Final Account	Infrastructure Development
139	Refurbishment and Rehabilitation	Nicolas Smith Primary School	School - Primary - Rehab	-25.716	28.137	Construction	Infrastructure Development
140	Refurbishment and Rehabilitation	Nkumbulo Secondary School		-26.148	28.413	Design	Infrastructure Development
141	Refurbishment and Rehabilitation	Noordgesig Primary	School - Primary - Rehab	-26.231	27.938	Cancelled	Infrastructure Development
142	Refurbishment and Rehabilitation	Noordgesig Secondary	School - Secondary - Rehab	-26.228	27.935	Design	Infrastructure Development
143	Refurbishment and Rehabilitation	Norwood Primary School	School - Primary - Rehab	-26.129	28.472	Tender	Infrastructure Development
144	Refurbishment and Rehabilitation	Ntuthuko Primary School	School - Primary - Rehab	-26.266	28.131	Final Account	Infrastructure Development
145	Refurbishment and Rehabilitation	Pace Secondary School	School - Primary - Rehab	-26.214	27.871	Final Account paid	Infrastructure Development

Total Project Cost	Project Start date	Projected	Development	Funding Source	Programme		inancial Year	
		Completion date	Corridor			Main Appropriation	Adjusted Appropriation	
20,555,000	4-Aug-14	19-May-15	Northern	Equitable Share	Program 6	1,434	3,764	
4,720,385	27-Aug-12	21-Feb-14	Northern	Equitable Share	Program 6	-	191	
8,050,000	15-Aug-16	30-May-17	Northern	Equitable Share	Program 6	538	125	
5,834,519	1-Sep-11	26-Mar-12	Eastern	Equitable Share	Program 6	-	122	
1,432,981	28-Jan-14	15-Apr-14	Northern	Equitable Share	Program 6	-	126	
19,077,594	15-Aug-16	30-May-17	Central	Equitable Share	Program 6	560	130	
8,280,000	15-Jan-16	30-Sep-16	Central	Equitable Share	Program 6	1,494	115	
4,903,721	16-0ct-12	7-Jul-13	Northern	Equitable Share	Program 6	-	60	
3,148,000	28-Jan-14	28-Mar-14	Northern	Equitable Share	Program 6	-	93	
15,406,000	24-Nov-14	30-Aug-16	Central	Equitable Share	Program 6	4,124	2,664	
13,659,000	26-Feb-14	22-0ct-14	Central	Equitable Share	Program 6	-	250	
7,275,255	22-Sep-15	22-Sep-16	Northern	Equitable Share	Program 6	1,554	1,200	
11,266,422	26-Sep-12	31-0ct-13	Central	Equitable Share	Program 6	-	269	
9,129,143	27-Jan-15	30-Sep-15	Northern	Equitable Share	Program 6	1,292	8,929	
3,447,197	28-Jan-14	15-Apr-14	Northern	Equitable Share	Program 6	-	512	
4,240,000	15-Jan-16	30-Sep-16	Northern	Equitable Share	Program 6	1,583	60	
4,000,000	22-May-15	22-Aug-15	Central	Equitable Share	Program 6	1,494	1,200	
11,478,269	9-Apr-1 4	6-Jul-15	Central	Equitable Share	Program 6	2,509	1,066	
7,282,000	12-Feb-15	30-Nov-15	Northern	Equitable Share	Program 6	2,719	5,489	
9,820,040	17-0ct-12	28-Feb-14	Southern	Equitable Share	Program 6	-	646	
8,956,830	24-Aug-12	16-Jan-14	Central	Equitable Share	Program 6	-	2,066	
11,697,004	24-Aug-12	30-Dec-15	Northern	Equitable Share	Program 6	-	500	
5,000,000	30-Jan-16	15-Jan-15	Eastern	Equitable Share	Program 6	-	58	
20,530,000	Cancelled	Cancelled	Central	Equitable Share	Program 6	4,854	2,506	
57,500,000	1-Apr-16	1-Apr-17	Central	Equitable Share	Program 6	5,626	55	
9,925,880	30-0ct-15	30-Jun-16	Central	Equitable Share	Program 6	-	125	
2,417,013	15-0ct-13	15-Mar-14	Eastern	Equitable Share	Program 6	-	300	
7,291,683	18-0ct-12	6-Feb-14	Central	Equitable Share	Program 6	-	988	

No.	Project Classification	Project name	Project description/ type	GIS Co-ordinates	GIS Co-ordinates (Longitude)	Project status	Implementing Department / Agent
			0.0	(20111000)	(20.19.1040)		
146	Refurbishment and	Park Ridge Primary School	School - Primary - Rehab	-26.230	27.914	Tender	Infrastructure Development
147	Rehabilitation Refurbishment and Rehabilitation	Parkview Senior School	School - Secondary - Rehab	-26.259	28.449	Design	Infrastructure Development
148	Refurbishment and Rehabilitation	Paul Mosaka primary	School - Primary - Rehab	-26.270	27.893	Final Account	Infrastructure Development
149	Refurbishment and Rehabilitation	Phalesane Primary	School - Primary - Rehab	-25.483	28.046	Final Account	Infrastructure Development
150	Refurbishment and Rehabilitation	Phelindaba Primary	School - Primary - Rehab	-25.763	28.076	Final Account	Infrastructure Development
151	Refurbishment and Rehabilitation	Phuthanang Primary School	School Primary - Storm damage	-26.205	28.069	Final Account paid	Infrastructure Development
152	Refurbishment and Rehabilitation	Pitseng Primary School	School - Primary - Rehab	-26.134	28.089	Design	Infrastructure Development
153	Refurbishment and Rehabilitation	Pretoria Technical High School	School - Primary - Rehab	-25.750	28.211	Construction	Infrastructure Development
154	Refurbishment and Rehabilitation	Prinshof LSEN School	School - Specialised - Rehab	-25.738	28.194	Construction	Infrastructure Development
155	Refurbishment and Rehabilitation	Pumla School	School - Specialised - Rehab	-26.230	27.914	Construction	Infrastructure Development
156	Refurbishment and Rehabilitation	Qoqa Secondary	School - Secondary - Rehab	-26.498	27.878	Construction	Infrastructure Development
157	Refurbishment and Rehabilitation	Ramabele Primary	School - Primary - Rehab	-25.414	28.139	Construction	Infrastructure Development
158	Refurbishment and Rehabilitation	Randfontein High School	School - Secondary - Rehab	-26.159	27.704	Tender	Infrastructure Development
159	Refurbishment and Rehabilitation	Refithlile primary	School - Primary - Rehab	-25.388	28.264	Tender	Infrastructure Development
160	Refurbishment and Rehabilitation	Reneilwe Primary	School - Primary - Rehab	-25.375	28.263	Final Account	Infrastructure Development
161	Refurbishment and Rehabilitation	Rodney Mokoena Preparotory School	School Primary - Storm damage	-25.738	28.194	Design	Infrastructure Development
162	Refurbishment and Rehabilitation	Rondebult Secondary School (Phase 2)	School - Secondary - Rehab	-25.750	28.131	Final Account	Infrastructure Development
163	Refurbishment and Rehabilitation	Roseneath Primary School	School - Primary - Rehab	-26.186	28.044	Design	Infrastructure Development
164	Refurbishment and Rehabilitation	Rust-Ter-Vaal Primary	School - Primary - Rehab	-26.576	27.947	Cancelled	Infrastructure Development
165	Refurbishment and Rehabilitation	Sandown High School	School - Secondary - Rehab	-26.097	28.059	Design	Infrastructure Development
166	Refurbishment and Rehabilitation	Sekampaneng Primary	School - Primary - Rehab	-25.398	28.234	Design	Infrastructure Development
167	Refurbishment and Rehabilitation	Seotloana Primary School	School - Primary - Rehab	-26.012	28.209	Design	Infrastructure Development
168	Refurbishment and Rehabilitation	Shalimar Ridge	School - Primary - Rehab	-26.514	28.354	Construction	Infrastructure Development
169	Refurbishment and Rehabilitation	Siphiwe Primary	School - Primary - Rehab	-26.024	28.201	Construction	Infrastructure Development
170	Refurbishment and Rehabilitation	Sizwile LSEN	School - Specialised - Rehab	-26.215	27.861	Construction	Infrastructure Development
171	Refurbishment and Rehabilitation	Springs Secondary School	School - Socondary - Rehab	-26.229	28.477	Design	Infrastructure Development
172	Refurbishment and Rehabilitation	St Ansgers	School - Primary - Rehab	-25.933	27.901	Design	Infrastructure Development
173	Refurbishment and Rehabilitation	Thabaneng Primary	School - Primary - Rehab	-26.224	27.909	Construction	Infrastructure Development

Total Project Cost	Project Start date	Projected Completion date	Development Corridor	Funding Source	Programme	2015/16 Financial Year	
						Main Appropriation	Adjusted Appropriation
4,826,000	30-Jun-16	30-Jun-17	Central	Equitable Share	Program 6		10
5,000,000	1-Apr-16	1-Dec-16	Central	Equitable Share	Program 6	-	65
14,650,000	4-0ct-13	12-May-15	Central	Equitable Share	Program 6	3,585	955
10,427,000	10-Apr-14	18-Mar-15	Northern	Equitable Share	Program 6	-	1,500
1,712,855	12-Feb-15	17-Jul-15	Eastern	Equitable Share	Program 6	373	1,240
3,118,272	10-Feb-14	31-0ct-14	Northern	Equitable Share	Program 6	-	213
34,500,000	30-Jun-16	30-Jun-17	Southern	Equitable Share	Program 6	-	25
2,000,000	16-Apr-15	28-Feb-16	Northern	Equitable Share	Program 6	747	1,150
58,967,000	4-Nov-14	4-May-16	Northern	Equitable Share	Program 6	8,754	18,000
16,159,000	24-Nov-14	28-Feb-16	Central	Equitable Share	Program 6	4,381	16,479
5,096,000	14-Apr-15	24-Nov-15	Central	Equitable Share	Program 6	1,680	3,322
11,073,757	9-Feb-15	31-Jan-16	Northern	Equitable Share	Program 6	1,523	4,861
60,699,981	29-Nov-15	30-Sep-17	Western	Equitable Share	Program 6	934	200
8,610,000	28-Feb-16	28-Feb-17	Northern	Equitable Share	Program 6	3,215	50
8,361,929	27-Mar-14	9-Dec-14	Southern	Equitable Share	Program 6	1,076	1,296
8,000,000	30-Jun-16	30-Jun-17	Northern	Equitable Share	Program 6	-	272
18,966,482	2-Apr-14	30-Jan-15	Eastern	Equitable Share	Program 6	-	3,569
34,500,000	30-Jun-16	30-Jun-17	Central	Equitable Share	Program 6	-	25
	Cancelled	Cancelled	Central	Equitable Share	Program 6	1,076	-
34,500,000	30-Jun-16	30-Jun-17	Central	Equitable Share	Program 6	-	50
5,750,000	28-Feb-16	28-Feb-17	Eastern	Equitable Share	Program 6	1,434	35
5,000,000	30-Jun-16	30-Jun-17	Eastern	Equitable Share	Program 6	-	58
4,516,507	5-Mar-15	5-0ct-15	Southern	Equitable Share	Program 6	1,828	3,736
8,191,000	5-Nov-14	31-Aug-15	Eastern	Equitable Share	Program 6	2,862	4,784
23,197,000	24-Nov-14	30-Sep-15	Central	Equitable Share	Program 6	6,289	22,003
5,000,000	30-Jun-16	30-Jun-17	Eastern	Equitable Share	Program 6	-	58
5,750,000	30-Aug-16	30-Aug-17	Central	Equitable Share	Program 6	561	10
21,868,492	28-Sep-15	28-Sep-16	Central	Equitable Share	Program 6	681	2,300

No.	Project Classification	Project name	Project description/ type of structure	GIS Co-ordinates (Latitude)	GIS Co-ordinates (Longitude)	Project status	Implementing Department / Agent
174	Refurbishment and Rehabilitation	Thembinkosi LSEN	School - Specialised - Rehab	-25.991	28.232	Design	Infrastructure Development
175	Refurbishment and Rehabilitation	Thubelihle Primary School	School - Primary - Rehab	-26.254	27.879	Design	Infrastructure Development
176	Refurbishment and Rehabilitation	Thuthong Secondary School	School Secondary - Storm damage	-25.532	28.099	Final Account paid	Infrastructure Development
177	Refurbishment and Rehabilitation	Thuthukani Tswelopele Primary	School - Primary - Rehab	-26.424	27.868	Construction	Infrastructure Development
178	Refurbishment and Rehabilitation	Thutolore Secondary	School - Secondary - Rehab	-26.214	27.904	Final Account	Infrastructure Development
179	Refurbishment and Rehabilitation	Tiyelelani Secondary School	School Secondary - Storm damage	-25.529	28.087	Final Account paid	Infrastructure Development
180	Refurbishment and Rehabilitation	Tlhokomelo Primary	School - Primary - Rehab	-26.220	27.895	Design	Infrastructure Development
181	Refurbishment and Rehabilitation	Transoranje LSEN	School - Specialised - Rehab	-25.750	28.131	Construction	Infrastructure Development
182	Refurbishment and Rehabilitation	Tsako Thaba Secondary	School - Secondary - Rehab	-25.709	28.372	Design	Infrastructure Development
183	Refurbishment and Rehabilitation	Tsaroga-Phoka Primary School	School - Primary - Rehab	-25.491	28.101	Final Account	Infrastructure Development
184	Refurbishment and Rehabilitation	Tshepisa Primary	School - Primary - Rehab	-26.005	28.235	Final Account	Infrastructure Development
185	Refurbishment and Rehabilitation	Tshepisong Primary School	School - Primary - Rehab	-26.193	27.806	Design	Infrastructure Development
186	Refurbishment and Rehabilitation	Umsobomvu Primary School	School - Primary - Rehab	-26.296	28.398	Final Account paid	Infrastructure Development
187	Refurbishment and Rehabilitation	Uvuyo Primary	School - Primary - Rehab	-26.225	27.874	Construction	Infrastructure Development
188	Refurbishment and Rehabilitation	Venterspost (Sinkhole)	School - Primary - Rehab	-26.270	27.628	Tender	Infrastructure Development
189	Refurbishment and Rehabilitation	Laerskool Venterspos	School - Primary - Rehab	-26.270	27.628	Identified	Infrastructure Development
190	Refurbishment and Rehabilitation	Vukani Primary School	School - Primary - Rehab	-26.252	27.879	Final Account	Infrastructure Development
191	Refurbishment and Rehabilitation	Vuwani Primary School	School - Primary - Rehab	-26.285	27.856	Construction	Infrastructure Development
192	Refurbishment and Rehabilitation	W.H. Coetzer	School - Primary - Rehab	-26.246	28.069	Final Account paid	Infrastructure Development
193	Refurbishment and Rehabilitation	Westbury Sekonder	School - Secondary - Rehab	-26.179	27.974	Final Account	Infrastructure Development
194	Refurbishment and Rehabilitation	Westerlig Primary	School - Primary - Rehab	-25.739	28.133	Construction	Infrastructure Development
195	Refurbishment and Rehabilitation	Westonaria Primary	School - Primary - Rehab	-26.329	27.657	Tender	Infrastructure Development
196	Refurbishment and Rehabilitation	Willowmead Secondary School	School - Secondary - Rehab	-26.404	27.863	Final Account	Infrastructure Development
197	Refurbishment and Rehabilitation	Winnie Madikizela Mandela Training Centre	School - Specialised - Rehab	-26.273	27.870	Construction	Infrastructure Development
198	Refurbishment and Rehabilitation	Zuurbekom Inter Primary School	School - Primary - Rehab	-26.304	27.754	Final Account	Infrastructure Development
199	Refurbishment and Rehabilitation	Tiisetsong Secondary School	School - Secondary	-26.361	28.131	Design	Infrastructure Development
Total f	or Refurbishment and R	ehabilitation	•				

Total Project Cost	Project Start date	Projected	Development	Funding Source	Programme		nancial Year
		Completion date	Corridor			Main Appropriation	Adjusted Appropriation
57,500,000	30-Jun-16	30-Jun-17	Eastern	Equitable Share	Program 6	373	62
5,750,000	30-Jun-16	30-Jun-17	Central	Equitable Share	Program 6	934	47
3,672,331	10-Feb-14	31-0ct-14	Northern	Equitable Share	Program 6	-	534
8,154,812	24-Nov-14	30-Sep-15	Eastern	Equitable Share	Program 6	1,358	7,105
12,315,008	28-Mar-14	29-May-15	Southern	Equitable Share	Program 6	-	8,158
2,070,969	10-Feb-14	31-0ct-14	Northern	Equitable Share	Program 6	-	189
13,097,205	28-Feb-16	28-Feb-17	Central	Equitable Share	Program 6	754	73
94,594,000	17-Feb-15	10-Aug-16	Northern	Equitable Share	Program 6	14,963	6,000
11,500,000	30-Jun-16	30-Jun-17	Northern	Equitable Share	Program 6	754	57
6,444,421	26-0ct-12	27-Sep-13	Northern	Equitable Share	Program 6	-	217
9,955,000	3-Mar-14	20-Mar-15	Southern	Equitable Share	Program 6	-	4,412
5,750,000	30-Jun-16	30-Jun-17	Central	Equitable Share	Program 6	2,993	25
5,181,788	16-Sep-11	29-Jun-12	Eastern	Equitable Share	Program 6	1,631	
13,471,054	28-Sep-15	28-Sep-16	Central	Equitable Share	Program 6	2,091	1,750
1,000,000	30-Jun-16	30-Dec-16	Western	Equitable Share	Program 6	986	25
14,000,000	1-0ct-16	31-0ct-17	Western	Equitable Share	Program 6	373	19
5,589,699	26-0ct-12	10-Apr-13	Central	Equitable Share	Program 6	-	350
14,122,255	25-Mar-15	7-0ct-15	Central	Equitable Share	Program 6	3,361	13,122
6,003,965	15-Aug-11	1-Feb-13	Central	Equitable Share	Program 6	-	1,269
14,638,139	19-Nov-14	30-Jun-15	Central	Equitable Share	Program 6	2,654	10,358
14,765,000	6-Nov-14	30-Sep-15	Northern	Equitable Share	Program 6	3,319	12,274
17,250,000	30-Jun-16	30-Jun-17	Western	Equitable Share	Program 6	1,493	108
7,121,973	12-Nov-11	14-Sep-12	Eastern	Equitable Share	Program 6	-	491
11,205,000	19-Nov-14	30-Sep-15	Eastern	Equitable Share	Program 6	3,252	5,819
6,703,239	8-Sep-11	18-May-12	Central	Equitable Share	Program 6	-	200
1,380,000	30-Jan-16	31-Aug-16	Eastern	Equitable Share	Program 6	-	25
				<u> </u>		285,519	466,640

No.	Project Classification	Project name	Project description/ type of structure	GIS Co-ordinates (Latitude)	GIS Co-ordinates (Longitude)	Project status	Implementing Department / Agent		
4. Ma	intenance and Repairs	1					I		
1	Maintenance and Repairs	Ablution repairs	Various	To be Indicated	To be Indicated	Construction	Education		
2	Maintenance and Repairs	General services (Vacant	Various	To be Indicated	To be Indicated	Construction	Education		
		Site Maint, Water supply, Sanitation)							
3	Maintenance and Repairs	ICT classrooms (Grade 12)	Various	To be Indicated	To be Indicated	Construction	Education		
4	Maintenance and Repairs	ICT classrooms (Grade 11)	Various	To be Indicated	To be Indicated	Identified	Education		
5	Maintenance and Repairs	Maintenance Offices	Various	To be Indicated	To be Indicated	Construction	Education		
6	Maintenance and Repairs	Unplanned Maintenance (ABET)	Various	To be Indicated	To be Indicated	Construction	Education		
7	Maintenance and Repairs	Unplanned Maintenance Schools - Dolomite	Various	To be Indicated	To be Indicated	Construction	Education		
8	Maintenance and Repairs	Unplanned Maintenance Schools - EPWP	Various	To be Indicated	To be Indicated	Construction	Education		
9	Maintenance and Repairs	Unplanned Maintenance Schools (Roster)	Various	To be Indicated	To be Indicated	Construction	Education		
10	Maintenance and Repairs	Unplanned Maintenance Schools (Roster)	Various	To be Indicated	To be Indicated	Construction	Education		
Total	Total for New or Replaced Infrastucture Asset								
Total	Total for Upgrading and Additions								
	Total for Refurbishment and Rehabilitation								
Total	Total for Maintenance and Repairs								
Total	otal for Education Budget								

Total Project Cost	Project Start date	Projected	Development	Funding Source	Programme	2015/16 Fi	nancial Year
		Completion date	Corridor			Main Appropriation	Adjusted Appropriation
100,000,000	1-Apr-15	31-Mar-15	Various	Equitable Share	Program 6	-	-
9,222,000	1-Apr-15	31-Mar-15	Various	Equitable Share	Program 6	9,222	9,222
200,000,000	1-Apr-15	31-Mar-15	Various	Equitable Share	Program 6	-	-
50,000,000	1-Nov-15	31-Mar-16	Various	Equitable Share	Program 7	-	-
15,242,000	1-Apr-15	31-Mar-15	Various	Equitable Share	Program 6	15,242	15,242
-	1-Apr-15	31-Mar-15	Various	Equitable Share	Program 6	-	-
2,430,000	1-Apr-15	31-Mar-15	Various	Equitable Share	Program 6	2,430	2,430
2,409,000	1-Apr-15	31-Mar-15	Various	Equitable Share	Program 6	2,409	2,409
387,826,000	1-Apr-15	31-Mar-15	Various	Equitable Share	Program 6	387,826	387,826
4,080,000	1-Apr-15	31-Mar-15	Various	Equitable Share	Program 6	4,080	4,080
						1,613,601	1,091,953
						286,070	193,669
						285,519	466,640
						421,209	421,209
						2,606,399	2,173,470

Adjusted Estimates of Capital Expenditure

VOTE 6

DEPARTMENT OF SOCIAL DEVELOPMENT

Infrastructure to be appropriated by Vote

Responsible MEC

Administering department

Accounting officer

R160 250 000

MEC for Social development
Department of Social development

Head of Department

Table 1: Summary of Infrastructure Allocation

	2015/16 Financial year						
Category	Main Appropriation	Adjusted Appropriation	Decrease	Increase			
	R′000	R′000	R′000	R′000			
Maintenance and Repairs	23,850	29,000	-	5,150			
New or Replaced Infrastructure Asset	99,900	68,800	(31,100)	-			
Renovations & Rehabilitation	7,000	27,100	-	20,100			
Upgrade and Additions	27,500	33,350	-	5,850			
Total	160,250	160,250	(31,100)	31,100			

1 STRATEGIC OVERVIEW OF INFRASTRUCTURE PROGRAMME

Strategic overview

The department seek to align its infrastructure planning with the new provincial strategy framework such as Transformation, Re-industrialization, and Modernization, by moving away from an output-based approach to outcomes relevant to social development. This approach will allow the assessment of qualitative differences resulting from social development policies, legislation and programmes.

The Department continues to engage in a programme of infrastructure development including the construction of new facilities, refurbishment and upgrading, and life-cycle maintenance of its current assets, gurantee the provision of effective and accessible service delivery to the communities of Gauteng.

The Department plan to draw up a long term infrastructure plan guided by the provincial infrastructure strategy such as Transformation, Modernization and Re-Industrialization and ward based model approach. Furthermore, the Department will also look at the viability of alternative construction methods in order to address office space requirements.

Social development seeks to produce the strategy that address the long term vision (2025) of social development infrastructure portfolio through comprehensive planning approach, with all areas of the Gauteng Province including the rural and semi-rural regions under consideration for new development initiatives.

The Department of Social Development is also pursuing and nurturing partnerships to not only improve service delivery, but also reduce overall reliance on the fiscus.

Implementation of the programme is conducted in partnership with the Department of Infrastructure Development, and a selection of Municipal Authorities, with whom Service Agreements have been concluded. In the current year, new infrastructure projects have been initiated in the Southern, Eastern and Tshwane Regions, with a two year delivery timeframe, in accord with the Department's long term infrastructure objectives.

The Department of Infrastructure Development was requested to conduct detailed condition assessments at all the Social Development facilities, commencing with the residential institutions, in order to develop implementation plans for required renovations and upgrading, and progress is now recorded after an initially slow commencement. The effective maintenance of existing facilities and the creation of training and employment opportunities within the communities, will continue to be a Departmental priority.

Legislative mandate

The Department of Social Development is subject, amongst others, to the following Legislative and Policy mandates:

- The Constitution of the Republic of South Africa 1996 Act 108 of 1996
- Older Persons Act, 2006 Act 13 of 2006
- Adoption Matters Amendment Act 1996, No. 56 of 1988
- Probation Service Act, No. 116 of 1991
- Welfare Laws Amendment Act, No. 106 of 1997
- Public Service Act 1994, Act no. 111 of 1994
- Public Finance Management Act 1999, No 1 of 1999
- Prevention and Treatment of Drug Dependency Act, No. 20 of 1992
- Non-Profit Organisation's Act, 1997
- White Paper for Social Welfare (1997)
- White Paper on Population Policy for South Africa (1998)
- Prevention and Combating of Corrupt Activities Act, 2004
- Children's Act, No. 38 of 2005
- Criminal Procedures Act No. 51 of 1977
- Intergovernmental Relations Framework Act, No 13 of 2005)
- Occupational Health and Safety at Work Act 85 of 1993.
- Government Immovable Assets Management Act.

Legislation that regulates the department's infrastructure activities include the following:

- Skills Development Act, 97 of 1998;
- · Occupational Health and Safety Act, 181 of 1993;
- Standards Act, 29 of 1993 and in particular the associated National Building Regulations;
- Architectural Profession Act, 44 of 2000;
- Construction Industry Development Board, 38 of 2000;
- Engineering Profession Act, 46 of 2000;
- Landscape Architectural Profession Act, 45 of 2000;
- Project and Construction Management Professions Act, 48 of 2000;
- Property Valuers Profession Act, 47 of 2000; and
- Quantity Surveyors Profession Act, 49 of 2000.

2. REVIEW OF THE 2015/16FINANCIAL YEAR

2.1 Success Highlights

In 2015/16 financial year, the department has managed to commence with number of projects that are either at adjudication, construction, or near completion. The department has commenced with construction work in Boipatong Social Integrated Facility and Evaton Early Childhood Development Centre. Construction of Bekkersdale Social Integrated Facility and Khutsong Social Integrated Facility will commence before the end of 4^{th} quarter of the faincial year.

Bophelong Social Integrated Facility and Mohlakeng Early Childhood development will be completed in the 3^{rd} quarter of the financial year. Hammanskraal Social Integrated Facility commenced with site establishment, whereas Wintersveld and Mabopane Social integrated Facility will commenced with the construction in the before the end of the 4^{th} quarter of the financial year.

2.2 Mid-Year performance of the portfolio

The capital works programme has registered significant progress with regard to the Early Child Centre at Mohlakeng, and the integrated centre under construction at Bophelong.

Planning has been completed for projects due to commence in the third quarter of the year including integrated centres for Hammanskraal, Evaton, Khutsong, Bekkasdal , Boipatong, and the long awaited new office infrastructure for the Mary Moodley, Desmond Tutu and GarankuwaRearabilwecentre's.

An initiative from the Department, will ensure that all projects valued at sums below the R500k threshold, will be conducted through internal procurement processes, permitting the DID to focus on the more complex and high value projects.

Overview per Development Corridor

In 2015/16 financial year, a budget of R160 million was allocated to address infrastructure needs for the department. The budget allocated for the northen, southern and western corridors was adjusted downwards because of the delay in procurement process whilst the budget for the central and eastern corridors adjusted upwards to address the Occupational health and safety requirements (OHSA). The details for upwards and downwards adjustment per corridor is discussed in section 2.3.

Table 2: Budget per Development Corridor

D. I. G. C.		2015/16 Financial year				
Development Corridor	Main Appropriation	Adjusted Appropriation	Decrease	Increase		
	R′000	R′000	R′000	R′000		
Central Development	5,550	21,300		15,750		
Eastern Development	18,300	24,850		6,550		
Northern Development	64,100	56,900	(7,200)			
Southern Development	54,800	41,650	(13,150)			
Western Development	15,500	13,550	(1,950)			
Across Various Corridors	2,000	2,000	-	-		
Total	160,250	160,250	-	-		

2.3 Performance per corridor

Central Development Corridor:

In 2015/16 financial year, a budget of R5.6 million is allocated towards the central development corridor, this has been adjusted upwards to R21.3 million. The increase is as a result of the Occupational health and safety requirements (OHSA) for the head office and Walter Sisulu as well as the office refuguration for the head office.

Table 3: Central Development Corridor

	2015/16 Financial year					
Developmental Corridor	Main Appropriation	Adjustment	Decrease	Increase		
		Appropriation				
	R′000	R′000	R′000	R′000		
Maintenance and Repairs	2,550	3,900	-	1,350		
New and Replacement Assets	500	800	-	300		
Rehabilitation and Refurbishments	1,900	9,300	-	7,400		
Upgrades and Additions	600	7,300	-	6,700		
Total	5,550	21,300	-	15,750		

Eastern Development Corridor:

In 2015/16 financial year, a budget of R18.3 million is allocated towards the eastern development corridor, this has been adjusted upwards to R24.9 million. The increase is to address the OHSA requirements at regional office and replacement of power cable at Zanele Mbeki frail care.

Table 3: Eastern Development Corridor

	2015/16 Financial year						
Developmental Corridor	Main Appropriation	Adjustment	Decrease	Increase			
		Appropriation					
	R′000	R′000	R′000	R′000			
Maintenance and Repairs	7,350	9,700	-	2,350			
New and Replacement Assets	250	250	-	-			
Rehabilitation and Refurbishments	1,700	6,100	-	4,400			
Upgrades and Additions	9,000	8,800	(200)	-			
Total	18,300	24,850	(200)	6,750			

Northern Development Corridor:

In 2015/16 financial year, a budget of R64.1 million is allocated towards the northern development corridor, this has been adjusted downwards to R56.9 million. The downwards adjustment was due to the delay in tender adjudication for additional office accommodation at Desmond Tutu and Garankuwa Rearabilwe CYCC as well as the Winterveld and Mabopane Social intergrated facility.

Table 3: Northern Development Corridor

		2015/16 Financial year						
Developmental Corridor	Main Appropriation	Adjustment Appropriation	Decrease	Increase				
	R′000	R′000	R′000	R′000				
Maintenance and Repairs	9,250	10,100	-	850				
New and Replacement Assets	35,250	23,250	(12,000)	-				
Rehabilitation and Refurbishments	2,400	8,200	-	5,800				
Upgrades and Additions	17,200	15,350	(1,850)	-				
Total	64,100	56,900	(13,850)	6,650				

Projects SpaningAcross Various Corridor:

In 2015/16 financial year, a budget of R2 millionis allocated towards the Across various development corridor for the implementation of the EPWP jobs creation, this has not been adjusted and remained R2 million.

Table 3: Projects Spanning Across VariousDevelopment Corridor

	2015/16 Financial year						
Category	Main Appropriation	Adjusted Appropriation	Decrease	Increase			
	R′000	R′000	R′000	R′000			
Maintenance and Repairs	2,000	2,000	-				
New or Replaced Infrastructure Asset							
Renovations & Rehabilitation							
Upgrade and Additions							
Total	2,000	2,000	-				

Western Development Corridor:

In 2015/16 financial year, a budget of R15.5 million is allocated towards the westhern development corridor, this has been adjusted downwards to R13.6 million. The decrease was due to the delay in finalising the design of Khutsong Social intergrated facility.

Table 3: Western Development Corridor

	2015/16 Financial year						
Developmental Corridor	Main Appropriation	Adjustment Appropriation	Decrease	Increase			
	R′000	R′000	R′000	R′000			
New and Replacement Assets	12,750	9,850	(2,900)	-			
Upgrades and Additions	200	400	-	200			
Maintenance and Repairs	2,550	2,800	-	250			
Rehabilitation and Refurbishments	-	500	-	500			
Total	15,500	13,550	(2,900)	950			

Southern Development Corridor:

In 2015/16 financial year, a budget of R54.8 million is allocated towards the Southern development corridor, this has been adjusted downwards to R41.7 million. The decrease in due to the delay in tender adjudication for Evaton Early child development and Boipatong Social intergrated facility which lead to the decrease of R16.5 million.

Table 3: Southern Development Corridor

	2015/16 Financial year						
Developmental Corridor	Main Appropriation	Adjustment Appropriation	Decrease	Increase			
	R′000	R′000	R′000	R′000			
Maintenance and Repairs	2,150	3,500	-	1,350			
New and Replacement Assets	51,150	34,650	(16,500)	-			
Rehabilitationand Refurbishments	1,000	3,000	-	2,000			
Upgrades and Additions	500	500	-	-			
Total	54,800	41,650	(16,500)	3,350			

PICTURES

Bophelong Social Integrated facility



Mohlakeng Early Child Development



No.	Project Classification	Project name	Project description/ type of structure	GIS Co-ordinates	GIS Co- ordinates	Project status	Implementing Department /
1 N		A		(Latitude)	(Longitude)		Agent
	w or Replaced Infrastructure		N C C C . F : .	05 500	00 101	DI :	
1	New or Replaced Infrastructure Asset	Soshanguve Secure Care Centre	New Secure Care Centre Equipment	-25.523	28.101	Planning	Infrastructure Development
2	New or Replaced Infrastructure Asset	Ratanda Shelter for Vulnerable Women & Children	Shelter for Vulnerable Women & Children	-26.553	28.320	Construction	Infrastructure Development
3	New or Replaced Infrastructure Asset	Hammanskraal Social Integrated facility	Early Childhood & Aged Care Centres, Regional Offices, Guardhouse, Mini-sub station, Wall & Landscaping	-25.412	28.267	Construction	Northern
4	New or Replaced Infrastructure Asset	Winterveld Social Integrated facility	Early Childhood & Aged Care Centres, Regional Offices, Guardhouse, Mini-sub station, Wall & Landscaping	-25.414	28.007	Construction	Northern
5	New or Replaced Infrastructure Asset	Mabopane Social Integrated facility	Early Childhood & Aged Care Centres, Regional Offices, Guardhouse, Mini-sub station, Wall & Landscaping	-25.513	28.054	Construction	Northern
6	New or Replaced Infrastructure	Evaton	Early Childhood Development Centre	-26.532	27.826	Construction	Southern
7	New or Replaced Infrastructure	Sharpeville ECD and Aged Day Care	Early Childhood Development Centre & Aged Day Care Centre.	-26.688	27.869	Construction	Southern
8	New or Replaced Infrastructure Asset	Sebokeng Inpatient Substance Abuse Centre	Inpatient Substance Rehab Facility	-26.545	27.833	Tender	Infrastructure Development
9	New or Replaced Infrastructure Asset	Bekkersdal Social Integrated facility	Early Childhood & Aged Care Centres, Regional Offices, Guardhouse, Mini-sub station, Wall & Landscaping			Tender	Infrastructure Development
10	New or Replaced Infrastructure	Mohlakeng Early Childhood Centre 2	Early Childhood Development Centre	-26.223	27.696	Construction	Western
11	New or Replaced Infrastructure Asset	Bophelong Social Integrated facility	Early Childhood & Aged Care Centres, Regional Offices, Guardhouse, Mini-sub station, Wall & Landscaping	-26.693	27-77838	Construction	Southern
12	New or Replaced Infrastructure Asset	Boipatong Social Integrated facility	Early Childhood & Aged Care Centres, Regional Offices, Guardhouse, Mini-sub station, Wall & Landscaping	-26.665	27.851	Construction	Southern
13	New or Replaced Infrastructure Asset	Khutsong Social Integrated Facility	Early Childhood & Aged Care Centres, Regional Offices, Guardhouse, Mini-sub station, Wall & Landscaping	-26.331	27.318	Tender	Infrastructure Development
14	New or Replaced Infrastructure Asset	Diepsloot Office Accommodation	Office Accommodation	-25.940	28.013	Planning	Infrastructure Development
15	New or Replaced Infrastructure Asset	Mohlakeng Old Age Home	Old Age Residential Home			Final Account	Western
16	New or Replaced Infrastructure Asset	Kwasokhulumi Early Childhood Centre	Early Childhood Development Centre	-25.808	28.708	Tender	Infrastructure Development
17	New or Replaced Infrastructure Asset	Bantubonke Early Childhood Centre	Early Childhood Development Centre			Tender	Infrastructure Development
18	New or Replaced Infrastructure Asset	Hekpoort Early Childhood Centre	Early Childhood Development Centre	-25.883	27.617	Tender	Infrastructure Development
19	New or Replaced Infrastructure Asset Total for New or Replaced Infrastructure Asset 2. Upgrading and Additions	Devon Early Childhood Centre	Early Childhood Development Centre	-26.359	28.793	Tender	Infrastructure Development
22	Upgrading and Additions	Garankuwa CYCC Office Facility	Office Accommodation	-25.588	28.007	Construction	Infrastructure Development
23	Upgrading and Additions	Desmond Tutu CYCC Office Facility	Office Accommodation	-25.682	28.163	Construction	Infrastructure Development
24	Upgrading and Additions	Mary Moodley CYCC Office Facility	Office Accommodation	-26.233	28.241	Construction	Infrastructure Development

Total	Project	Projected		Funding	Programme	Sub Programme	2015/16 Financial Year		
Project Cost	Start date	Completion date	Corridor	Source			Main Appropriation	Adjustment Appropriation	
	31/21/15	31/3/16	Northern	Equitable share	Restorative Services	Crime Prevention and Support	2,000		
	28/01/16	30/09/17	Southern	Equitable share	Restorative Services	Victim Empowerment	5,000	1,500	
	1/10/2015	30/09/17	Northern	Equitable share	Children & Families	ECD and Partial Care	13,000	13,000	
	1/12/2015	30/09/17	Northern	Equitable share	Children & Families	ECD and Partial Care	10,000	5,000	
	1/12/2015	30/09/17	Northern	Equitable share	Children & Families	ECD and Partial Care	10,000	5,000	
	21/10/2015	30/03/16	Southern	Equitable share	Children & Families	ECD and Partial Care	7,500	6,000	
	21/10/2015	31/03/16	Southern	Equitable share	Children & Families	ECD and Partial Care	4,400	4,400	
	1/2/2016	31/03/18	Southern	Equitable share	Restorative Services	Substance Abuse, Prevention & Rehabilitation	10,000	2,500	
47,847	30/04/16	31/12/17	Western	Equitable share	Children & Families	ECD and Partial Care	500	1,500	
	7/2/2014	31/12/15	Western	Equitable share	Children & Families	ECD and Partial Care	2,000	2,600	
	15/04/2014	30/12/15	Southern	Equitable share	Children & Families	ECD and Partial Care	14,000	14,000	
	21/10/2015	30/03/16	Southern	Equitable share	Children & Families	ECD and Partial Care	10,000	6,000	
	23/2/2016	31/03/17	Western	Equitable share	Children & Families	ECD and Partial Care	10,000	2,500	
	17/01/2016	31/03/18	Central	Equitable share	Children & Families	Child Care & Protection	500	800	
	1/12/2015	30/1/16	Western		Social Welfare Services	Care and Services to Older Persons	-	3,000	
	1/4/2016	31/03/18	Northern	Equitable share	Children & Families	ECD and Partial Care	250	250	
	1/4/2016	31/03/18	Southern	Equitable share	Children & Families	ECD and Partial Care	250	250	
	1/4/2016	31/03/18	Western	Equitable share	Children & Families	ECD and Partial Care	250	250	
	1/4/2016	31/03/18	Eastern	Equitable share	Children & Families	ECD and Partial Care	250	250	
							99,900	68,800	
	1/4/2015	31/03/16	Northern	Equitable share	Children & Families	СҮСС	8,000	4,500	
	1/4/2015	31/03/16	Northern	Equitable share	Children & Families	СҮСС	8,000	4,500	
	1/4/2015	31/03/16	Eastern	Equitable share	Children & Families	СҮСС	8,000	5,300	

Part	No.	Project Classification	Project name	Project description/ type of structure	GIS	GIS Co-	Project	Implementing
	110.	1 Topoti Ciassification	i rojeci name	Troject description, Type of structure			i -	
Uppeding and Additions								
	25	Upgrading and Additions	Desmond Tutu OHSA	Child & Youth Care Centre			Construction	-
Designation of Additions De Rivero OFSA Refusibilitation Centum 25.573 28.574 Construction Informations Designation of Additions Designation of Additions Constitution Designation of Additions Designation of Designation								Development
25 Pageuding and Additions	26	Upgrading and Additions	Don Mattera OHSA	Child & Youth Care Centre	-26.133	28.177	Construction	Infrastructure
Begunding and Additions								Development
28 Ugording and Additions Fr. Michaechwea ORSA Child & Youth Care Centre 25.528 28.007 Construction Infrastructure Development Hindrancture Development	27	Upgrading and Additions	Dr Ribeiro OHSA	Rehabilitation Centre	-25.671	28.524	Construction	Infrastructure
Deputing and Additions Garankown ORSA Child & Youth Care Centre 25.588 28.007 Construction Infrastructure Development Infrastructure Infrastructure Development Infrastructure Infrastructure Development Infrastructure								
25.88 28.007 Construction Infrastructure Development	28	Upgrading and Additions	Fr Mkhatshwa OHSA	Child & Youth Care Centre	-25.523	28.101	Construction	
Deput Depu								
Spending and Additions Spending DISA Clief & Youth Case Centre 26.151 28.370 Construction Informaticum Development	29	Upgrading and Additions	Garankuwa OHSA	Child & Youth Care Centre	-25.588	28.007	Construction	
Upgroding oxid Additions Many Moodley OHSA Clild & Youth Care Centre 25.288 28.2007 Construction Development Infrastructure	00	n h lathe	l l l ouch		0/151	00.070		
Section Department Additions Mine Protective Workshop 25.588 28.007 Construction Development	30	Upgrading and Additions	I Igugulethu UHSA	Child & Youth Care Centre	-26.151	28.370	Construction	
Upgrading and Additions Water Siculu OHSA Upgrading and Additions Upgrading and Additions Upgrading and Additions Utilized Residential Care for Billind and Biochality Construction of store room/ wavelenase, Billind and Biochality Construction of store room/ wavelenase, Billind and Biochality Construction of store room/ wavelenase, Upgrading and Additions Upgrading	21	Unavading and Additions	Hirolona OUCA	Protective Wedgebon	20.00	20 007	Construction	
Upgroding and Additions Mary Moodley OHSA Child & Youth Care Centre 26.233 28.241 Construction Infrastructure Development	31	opgrading and Additions	Illieleng Unsa	Projective workshop	-23.300	20.007	CONSTRUCTION	1
Upgrading and Additions Water Sizulu DHSA Direct South Development Infristructure Development Billind and Disability intelligent Residential Care for Billind and Disability intelligence Residential Care for Billind and Disability CYCC Construction of stone room, wanehouse, 25,588 28,007 Construction Social Development Intelligence Residential Care for Billind and Disability CYCC Construction of indiction Insufatoruse, Construction of Individual Mustar Biolity 25,588 28,007 Construction Social Development CYCC Construction of Individual Mustar Biolity 25,588 28,007 Construction Social Development and Plancial Insufatoruse, Construction of Individual Mustar Biolity 26,233 28,241 Construction Social Development and Insufatoruse, Construction of Individual Mustar Biolity 26,633 28,404 Construction Social Development and Repolations of Insufatoruse, Construction of Individual Care Insufatoruse, Construction Social Development and Repolations of Insufatoruse, Construction Social Development and Repolations Construction Insufatoruse Department of Insufatoruse, Construction Insufatoruse, Construction Social Development Insufatoruse, Construction	32	Ungrading and Additions	Mary Moodley OHSA	Child & Youth Care Centre	-26 233	28 241	Construction	
Upgrading and Additions Violency Soulu OHSA Child & Youth Care Centre -26, 245 27,954 Construction Infrastructure Development	UL	opgrading the Additions	Mary Moduley Orisia	Cinia di Toonii Caro Conno	20.200	20.241	Construction	1
Development	33	Upgrading and Additions	Walter Sisulu OHSA	Child & Youth Care Centre	-26.245	27.954	Construction	
Accordance of the Policy Construction of Stote room/warehouse, listollarion of Electrical Insulations, and Electrical Insulations, and Electrical Insulations, and Electrical Insulations, and Replacement of Electrical Insulations of an Coordination of the Circodification of Electrical Insulations Insulations of Electrical Insulations Insulations Insulations Insulations Insulati		opgraamig and riadinons			20.2.0	27.70		
Upgrading and Additions	46	Upgrading and Additions	Itireleng Residential Care for	Construction of store room/ warehouse,	-25.588	28.007	Construction	· ·
Age Upgrading and Additions Many Moodley CYCC Construction of obditional ablution facility, eartion of covered work ways, poring, and upgrading of all dischold dossoorm, Replacement of list and electrical restructions on and Replacement of list and electrical restructions on and Replacement of Stallen power cable Upgrading and Additions Dr. FF Rebeiro Upgrading of the Kitchen 25.671 28.524 Construction Social Development								·
Page	47	Upgrading and Additions	Garankuwa Rearabilwe CYCC	Construction of medical waste facility	-25.588	28.007	Construction	Social Development
Upgrading and Additions Zamele Mbeki Frail Care Replacement of Iff and electrical reticulation of and Replacement of stollen power cable Upgrading and Additions Dr. FF. Rebeiro Upgrading of the Kirchen -25.671 28.524 Construction Social Development	48	Upgrading and Additions	Mary Moodley CYCC	Construction of additional ablution facility,	-26.233	28.241	Construction	Social Development
Social Development Perm / Thusanong Building Perm / Thusanong Building Perm / Thusanong Building Perm / Thusanong Building Active-tural service (correlline) Active-tural service (correlline) Perm / Thusanong Building Perm / Thusanong Bu				erection of covered walk ways , paving, and				
Development of stollen power cable Upgrading and Additions Seshangave Secure Care Upgrading of the Kirchen 125.671 Upgrading and Additions Seshangave Secure Care Upgrading of water pressure system, and installation of air conditions Reconfiguration of 100 floor, 7th floor, Ground floor, and roof eaves. Upgrading and Additions Johannesburg region Batho Pele (reconfiguration of Upgrading of Beaching and Additions) Johannesburg region Batho Pele (reconfiguration of Upgrading of Beaching) Fele Upgrading and Additions Assessment of Institutions, Regions and Service Pains Additions Actifictural service (compliance and registration) Mathematical Perm / Thusanong Building, and the Institutions in order to camply with children act Total for Upgrading and Additions Water Sizulu CYCC Decommission and demolition of Office Block Accessibility assessment for people living with disobility Total for Upgrading and Additions Accessibility assessment for people living with disobility Total for Upgrading and Additions Accessibility assessment for people living with disobility and the Institutions Total for Upgrading and Additions Accessibility assessment for people living with disobility and the Institutions of Office Block Total for Upgrading and Additions Accessibility assessment for people living with disobility and the Institutions Total for Upgrading and Additions Accessibility assessment for people living with disobility and the Institution and Rehabilitation Total for Upgrading and Additions Accessibility assessment for people living with disobility and the Institution and Rehability								
Upgrading and Additions Dr. FF. Rebeiro Upgrading of the Kirchen -25.671 28.524 Construction Social Development	49	Upgrading and Additions	Zanele Mbeki Frail Care		-26.330	28.404	Construction	Social Development
Upgrading and Additions Sochanguve Secure Care Upgrading of woter pressure system, and installation of air conditions Perm /Thusanong Building Reconfiguration of HDD floor, 7th floor, Ground floor, and roof eaves. Upgrading and Additions Johannesburg region Batho Pele Social Development Social Development Development Social Development Social Development Social Development Social Development Office) Upgrading and Additions Assessment of Institutions, Regions and Service Points Architectural service (compliance and registration) As development descipline) Accessibility assessment for people living with disability Deprading and Additions Walter Sisulu CYCC Decommission and demolition of Office Block Refurbishment and Rehabilitation Refurbishment and Rehabilitation Social Development Frail Care Centre Remountions Office Accommodation Facilities Construction Development Construction Social Development Social Development Social Development Social Development Social Development Construction Social Development Social Dev								
Second process Perm / Thusanong Building Reconfiguration of air conditions Perm / Thusanong Building Reconfiguration of HOD floor, 7th floor , Ground Floor, and roof eoves . Perm / Thusanong Building Reconfiguration of HOD floor, 7th floor , Ground Floor, and roof eoves . Perm / Thusanong Building Pele Pel	50	Upgrading and Additions	Dr FF Rebeiro	Upgrading of the Kitchen	-25.671	28.524	Construction	Social Development
Second process Perm / Thusanong Building Reconfiguration of air conditions Perm / Thusanong Building Reconfiguration of HOD floor, 7th floor , Ground Floor, and roof eoves . Perm / Thusanong Building Reconfiguration of HOD floor, 7th floor , Ground Floor, and roof eoves . Perm / Thusanong Building Pele Pel	53	II b Lathe			05 500	00 101		1.6
Degrading and Additions Perm /Thusanong Building Construction of HOD floor, 7th floor, Ground -26.206 28.038 Construction Social Development	51	Upgrading and Additions	Sosnanguve Secure Care	1	-25.523	28.101	Construction	
Degrading and Additions Johannesburg region Batho Pele Upgrading of Botho Pele (reconfiguration of Office) -26.206 28.038 Construction Infrastructure Development	52	Ungrading and Additions	Porm /Thucanona Building	l .	-24 204	28 038	Construction	
Upgrading and Additions Johannesburg region Batho Pele	JZ	opgrading and Additions	Term / mosumong boliding	l .	20.200	20.000	Construction	Social Development
Pele Assessment of Institutions, Regions and Service Points Architectural service (compliance and registration) Departic For Upgrading and Additions Walter Sisulu CYCC Decommission and demolition of Office Block 3. Refurbishment and Rehabilitation Refurbishment and Rehabil	53	Upgrading and Additions	Johannesburg region Batho	· ·	-26.206	28.038	Construction	Social Development
Detail Conditional Based Assessment (all descipline) Detail Conditional Based Assessment (all descipline) Detail Conditional Based Assessment (all descipline) Development As drawings for institutions in order to comply with children act Development As drawings for institutions in order to comply with children act Development Accessibility assessment for people living with disobility Demolition Demolition Infrastructure Development Accessibility assessment for people living with disobility Demolition Infrastructure Development Total for Upgrading and Additions Demolition Demolition Infrastructure Development Total for Upgrading and Additions Demolition Total for Upgrading and Additions Demolition Demolition Infrastructure Development Frail Care Centre Development Frail Care Centre Construction Infrastructure Development Development Development Construction Social Development Infrastructure Development Infrastructure Development Construction Infrastructure Development	30	opgrading the redinons		''	20.200	20.000	Construction	Social Bovolopinoni
Regions and Service Points Architectural service (compliance and registration) Perm /Thusanong Building, and the Institutions Walter Sisulu CYCC Decommission and demolition of Office Block Total for Upgrading and Additions Walter Sisulu CYCC Decommission and demolition of Office Block Total for Upgrading and Additions Total for Upgrading and Rehabilitation Refrubishment and Rehabilitation Zanele Mbeki Home Renovations Garankuwa Zone 5 Offices Office Accommodation Facilities Prail Care Centre Child & Youth Care Centre Child & Youth Care Centre Refurbishment and Rehabilitation Refurbishment and Rehabilitation Desmond Tutu Child & Youth Care Centre Centre -26.133 28.177 Construction Development	54	Upgrading and Additions		·			Construction	Infrastructure
Construction Construction Perm / Thusanong Building, and the Institutions Perm / Thusanong Building, and the Institution Perm / Thusanong Building and Perm / Perm / Thusanong Building and Perm / Perm / Perm / Thusanong Building and Perm / P								Development
Perm / Thusanong Building, and the Institutions Perm / Thusanong Building, and the Institution Infrastructure Perm / Thusanong Building, and the Institution Perm	55	Upgrading and Additions	Architectural service	AS drawings for institutions in order to comply			Construction	Social Development
and the Institutions disability Walter Sisulu CYCC Decommission and demolition of Office Block -26.245 27.954 Demolition Infrastructure Development Total for Upgrading and Additions 3. Refurbishment and Rehabilitation 8 Refurbishment and Rehabilitation 7 Zanele Mbeki Home Renovations Garankuwa Zone 5 Offices Office Accommodation Facilities -25.580 28.007 Construction Infrastructure Development 60 Refurbishment and Rehabilitation Desmond Tutu Child & Youth Care Centre -25.682 28.163 Construction Infrastructure Development 61 Refurbishment and Rehabilitation Don Materra Child & Youth Care Centre -26.133 28.177 Construction Infrastructure Development 62 Refurbishment and Rehabilitation Dr Ribeiro Rehabilitation Centre -25.671 28.524 Construction Infrastructure			(compliance and registration	with children act				
and the Institutions disability Walter Sisulu CYCC Decommission and demolition of Office Block -26.245 27.954 Demolition Infrastructure Development Total for Upgrading and Additions 3. Refurbishment and Rehabilitation 8 Refurbishment and Rehabilitation 7 Zanele Mbeki Home Renovations Garankuwa Zone 5 Offices Office Accommodation Facilities -25.580 28.007 Construction Infrastructure Development 60 Refurbishment and Rehabilitation Desmond Tutu Child & Youth Care Centre -25.682 28.163 Construction Infrastructure Development 61 Refurbishment and Rehabilitation Don Materra Child & Youth Care Centre -26.133 28.177 Construction Infrastructure Development 62 Refurbishment and Rehabilitation Dr Ribeiro Rehabilitation Centre -25.671 28.524 Construction Infrastructure)					
Upgrading and Additions Walter Sisulu CYCC Decommission and demolition of Office Block -26.245 27.954 Demolition Infrastructure Development Total for Upgrading and Additions 3. Refurbishment and Rehabilitation 8 Refurbishment and Rehabilitation Refurbishment and Rehabilitation 7 Refurbishment and Rehabilitation 8 Refurbishment and Rehabilitation 8 Refurbishment and Rehabilitation 9 Refurbishment and Rehabilitation 10 Refurbishment and Rehabilitation 10 Refurbishment and Rehabilitation 11 Refurbishment and Rehabilitation 12 Refurbishment and Rehabilitation 13 PROBLEM	56	Upgrading and Additions	Perm /Thusanong Building,	Accessibility assessment for people living with	-26.245	27.954	Construction	Social Development
Total for Upgrading and Additions 3. Refurbishment and Rehabilitation 58 Refurbishment and Rehabilitation Frail Care Centre Construction Construction Pevelopment Frail Care Centre Construction Construction Construction Infrastructure Development Child & Youth Care Centre Construction Construction Infrastructure Development Construction Construction Infrastructure Development Child & Youth Care Centre Construction Construction Infrastructure Development Child & Youth Care Centre Construction Construction Infrastructure Development Construction Construction Construction Infrastructure Development Child & Youth Care Centre Construction Construction Construction Construction Infrastructure Development Construction Construction Construction Construction Construction Construction Infrastructure Development Construction Construction Construction Construction Construction Construction Construction Construction Infrastructure Development Construction Const			and the Institutions	disability				
Total for Upgrading and Additions 3. Refurbishment and Rehabilitation 58 Refurbishment and Rehabilitation Frail Care Centre Construction Construction Pevelopment Frail Care Centre Construction Construction Construction Infrastructure Development Child & Youth Care Centre Construction Construction Infrastructure Development Construction Construction Infrastructure Development Child & Youth Care Centre Construction Construction Infrastructure Development Child & Youth Care Centre Construction Construction Infrastructure Development Construction Construction Construction Infrastructure Development Child & Youth Care Centre Construction Construction Construction Construction Infrastructure Development Construction Construction Construction Construction Construction Construction Infrastructure Development Construction Construction Construction Construction Construction Construction Construction Construction Infrastructure Development Construction Const								
Total for Upgrading and Additions 3. Refurbishment and Rehabilitation 58 Refurbishment and Rehabilitation 59 Refurbishment and Rehabilitation 60 Refurbishment and Rehabilitation 60 Refurbishment and Rehabilitation 61 Refurbishment and Rehabilitation 62 Refurbishment and Rehabilitation 63 Refurbishment and Rehabilitation 64 Refurbishment and Rehabilitation 65 Refurbishment and Rehabilitation 66 Refurbishment and Rehabilitation 67 Refurbishment and Rehabilitation 68 Refurbishment and Rehabilitation 69 Refurbishment and Rehabilitation 60 Refurbishment and Rehabilitation 60 Refurbishment and Rehabilitation 60 Refurbishment and Rehabilitation 61 Refurbishment and Rehabilitation 62 Refurbishment and Rehabilitation 63 Refurbishment and Rehabilitation 64 Refurbishment and Rehabilitation 65 Refurbishment and Rehabilitation 66 Refurbishment and Rehabilitation 67 Refurbishment and Rehabilitation 68 Refurbishment and Rehabilitation 69 Refurbishment and Rehabilitation 60 Refurbishment and Rehabilitation 60 Refurbishment and Rehabilitation 60 Refurbishment and Rehabilitation 60 Refurbishment and Rehabilitation 61 Refurbishment and Rehabilitation 62 Refurbishment and Rehabilitation 63 Refurbishment and Rehabilitation 64 Refurbishment and Rehabilitation 65 Refurbishment and Rehabilitation 66 Refurbishment and Rehabilitation 67 Refurbishment and Rehabilitation 68 Refurbishment and Rehabilitation 69 Refurbishment and Rehabilitation 60 Refurbishment and Rehabilitation 60 Refurbishment and Rehabilitation 60 Refurbishment and Rehabilitation 60 Refurbishment and Rehabilitation 61 Refurbishment and Rehabilitation 62 Refurbishment and Rehabilitation 63 Refurbishment and Rehabilitation 64 Refurbishment and Rehabilitation 65 Refurbishment and Rehabilitation 66 Refurbishment and Rehabilitation 67 Refurbishment and Rehabilitation 68 Refurbishment and Rehabilitation 69 Refurbishment and Rehabilitation 60 Refurbishment and Rehabilitation 60 Refurbishment and Rehabilitation 60 Refurbishm	57	Upgrading and Additions	Walter Sisulu CYCC	Decommission and demolition of Office Block	-26.245	27.954	Demolition	
3. Refurbishment and Rehabilitation 8. Refurbishment and Rehabilitation 9. Rehabilitation Centre 1. Refurbishment and Rehabilitation 1. Refurbishment and R	7.10	Latin						Development
Refurbishment and Rehabilitation Renovations Refurbishment and Rehabilitation Refurbishment and Rehabilitation Refurbishment and Rehabilitation Desmond Tutu Child & Youth Care Centre Refurbishment and Rehabilitation Don Materra Child & Youth Care Centre Refurbishment and Rehabilitation Don Materra Child & Youth Care Centre Refurbishment and Rehabilitation Don Rehabilitation Don Rehabilitation Refurbishment and Rehabilitation Dr Ribeiro Refurbishment and Rehabilitation Dr Ribeiro Rehabilitation Centre -26.330 28.404 Construction Infrastructure Development -25.682 28.163 Construction Infrastructure Development -26.133 28.177 Construction Infrastructure Development -27.671 -28.524 Construction Infrastructure								
Refurbishment and Rehabilitation Garankuwa Zone 5 Offices Office Accommodation Facilities -25.580 28.007 Construction Infrastructure Development 60 Refurbishment and Rehabilitation Desmond Tutu Child & Youth Care Centre -25.682 28.163 Construction Infrastructure Development 61 Refurbishment and Rehabilitation Don Materra Child & Youth Care Centre -26.133 28.177 Construction Infrastructure Development 62 Refurbishment and Rehabilitation Dr Ribeiro Rehabilitation Centre -25.671 28.524 Construction Infrastructure			1	Frail Care Centre	-26 330	28 404	Construction	Infractructura
Refurbishment and Rehabilitation Refurbishment and Rehabilitation Desmond Tutu Child & Youth Care Centre Child & Youth Care Centre Pevelopment Child & Youth Care Centre Construction Infrastructure Development Construction Infrastructure Development Construction Infrastructure Development Child & Youth Care Centre Refurbishment and Rehabilitation Don Materra Child & Youth Care Centre Construction Infrastructure Development Construction Construction Infrastructure Development	30	Kelulusiillelii uliu keliubiiliulioli		Truil Cure Cernie	-20.330	20.404	CONSTRUCTION	
Refurbishment and Rehabilitation Desmond Tutu Child & Youth Care Centre -25.682 28.163 Construction Infrastructure Development Refurbishment and Rehabilitation Don Materra Child & Youth Care Centre -26.133 28.177 Construction Infrastructure Development Refurbishment and Rehabilitation Dr Ribeiro Rehabilitation Centre -25.671 28.524 Construction Infrastructure	59	Refurbishment and Rehabilitation		Office Accommodation Facilities	-25 580	28 007	Construction	
Refurbishment and Rehabilitation Desmond Tutu Child & Youth Care Centre -25.682 28.163 Construction Infrastructure Development Refurbishment and Rehabilitation Don Materra Child & Youth Care Centre -26.133 28.177 Construction Infrastructure Development Refurbishment and Rehabilitation Dr Ribeiro Rehabilitation Centre -25.671 28.524 Construction Infrastructure		and nondomination	Zono o onicos					
Refurbishment and Rehabilitation Don Materra Child & Youth Care Centre -26.133 28.177 Construction Infrastructure Development Refurbishment and Rehabilitation Dr Ribeiro Rehabilitation Centre -25.671 28.524 Construction Infrastructure	60	Refurbishment and Rehabilitation	Desmond Tutu	Child & Youth Care Centre	-25.682	28.163	Construction	
Refurbishment and Rehabilitation Don Materra Child & Youth Care Centre -26.133 28.177 Construction Infrastructure Development Refurbishment and Rehabilitation Dr Ribeiro Rehabilitation Centre -25.671 28.524 Construction Infrastructure								
62 Refurbishment and Rehabilitation Dr Ribeiro Rehabilitation Centre -25.671 28.524 Construction Infrastructure	61	Refurbishment and Rehabilitation	Don Materra	Child & Youth Care Centre	-26.133	28.177	Construction	
62 Refurbishment and Rehabilitation Dr Ribeiro Rehabilitation Centre -25.671 28.524 Construction Infrastructure								
	62	Refurbishment and Rehabilitation	Dr Ribeiro	Rehabilitation Centre	-25.671	28.524	Construction	Infrastructure
Development								Development

Total	Project	Projected	Development	Funding	Programme	Sub Programme		nancial Year
Project Cost	Start date	Completion date	Corridor	Source			Main Appropriation	Adjustment Appropriation
COSI	1/4/2015	31/03/16	Northern	Equitable share	Children & Families	СҮСС	200	400
	1/4/2015	31/03/16	Eastern	Equitable share	Children & Families	СУСС	200	400
	1/4/2015	31/03/16	Northern	Equitable share	Restorative Services	Substance Abuse, Prevention & Rehabilitation	200	400
	1/4/2015	31/03/16	Northern	Equitable share	Children & Families	CYCC	200	400
	1/4/2015	31/03/16	Northern	Equitable share	Children & Families	СҮСС	200	400
	1/4/2015	31/03/16	Eastern	Equitable share	Children & Families	СҮСС	200	400
	1/4/2015	31/03/16	Northern	Equitable share	Social Welfare Services	Services to Persons with Disabilities	200	400
	1/4/2015	31/03/16	Eastern	Equitable share	Children & Families	CYCC	200	400
	1/4/2015	31/03/16	Central	Equitable share	Children & Families	CYCC	200	400
	1/12/2015	31/03/2016	Northern	Equitable share	Social Welfare Services	Services to Persons with Disabilities	-	-
	1/12/2015 1/12/2015	31/03/2016 31/03/2016	Northern Eastern	Equitable share Equitable share	Children &Families Children &Families	CYCC CYCC	-	250 500
	1/12/2015	31/03/2016	Eastern	Equitable share	Social Welfare Services	Care and Services to Older Persons	-	1,000
	1/12/2015	31/03/2016	Northern	Equitable share	Restorative Services	Substance Abuse, Prevention & Rehabilitation	-	1,000
	1/12/2015	31/03/2016	Northern	Equitable share	Restorative Services	Crime Prevention & Support	-	500
	1/12/2015	31/03/2016	Central	Equitable share	Children & Families	Child Care & Protection	-	3,000
	1/12/2015	31/03/2016	Central	Equitable share	Administration	District Management	-	500
	1/12/2015	31/03/2016		Equitable share	Children &Families	CYCC	-	500
	1/12/2015	31/03/2016		Equitable share	Children &Families	СУСС	-	500
	1/12/2015	31/03/2016	Central	Equitable share	Children & Families	Child Care & Protection	-	500
	1/12/2015	31/03/2016	Central	Equitable share	Children &Families	СУСС	-	1,000
				•			27,500	33,350
	1/4/2015	31/03/16	Eastern	Equitable share	Social Welfare Services	Care and Services to Older Persons	400	1,000
	1/4/2015	31/03/16	Northern	Equitable share	Programme 3	Child Care & Protection	400	400
	1/4/2015	31/03/16	Northern	Equitable share	Children & Families	СУСС	400	800
	1/4/2015	31/03/16	Eastern	Equitable share	Children & Families	СУСС	400	800
	1/4/2015	31/03/16	Northern	Equitable share	Restorative Services	Substance Abuse, Prevention & Rehabilitation	400	800

No.	Project Classification	Project name	Project description/ type of structure	GIS	GIS Co-	Project	Implementing
NO.	Project Classification	rrojeci name	Project description/ Type of Situatore	Co-ordinates	ordinates	status	Department /
				(Latitude)	(Longitude)	514100	Agent
63	Refurbishment and Rehabilitation	Fr Mkhatshwa Centre	Child & Youth Care Centre	-25.523	28.101	Construction	Infrastructure
							Development
64	Refurbishment and Rehabilitation	Garankuwa Rearabilwe	Child & Youth Care Centre	-25.588	28.007	Construction	Infrastructure
65	Refurbishment and Rehabilitation	Jananlathu	Child & Youth Care Centre	-26.151	28.370	Construction	Development Infrastructure
00	keturdistiment and kenabilitation	Igugulethu	Child & Youth Care Centre	-20.131	20.370	Construction	Development
66	Refurbishment and Rehabilitation	Itireleng Protective Workshop	Protective Workshop	-25.588	28.007	Construction	Infrastructure
			'				Development
67	Refurbishment and Rehabilitation	Mary Moodley	Child & Youth Care Centre	-26.233	28.241	Construction	Infrastructure
							Development
68	Refurbishment and Rehabilitation	Walter Sisulu	Child & Youth Care Centre	-26.245	27.954	Construction	Infrastructure
69	Refurbishment and Rehabilitation	Perm Building and Thusanong	Office Accommodation Facilities	-26.206	28.038	Construction	Development Infrastructure
07	Kelolbisiilleili uliu keliubiiliulioli	Term boliding and mosaliong	Office Accommodution (definites	-20.200	20.000	CONSTRUCTION	Development
70	Refurbishment and Rehabilitation	J.W. Luckhoff	Child & Youth Care Centre	-26.491	28.384	Construction	Infrastructure
							Development
71	Refurbishment and Rehabilitation	Emmasdal	Child & Youth Care Centre	-26.549	28.349	Construction	Infrastructure
							Development
72	Refurbishment and Rehabilitation	Johannesburg Region (batho	Office Accommodation Facilities	-26.205	28.041	Construction	Infrastructure
70		Pele)	Office Accessed by a Figure			Contraction	Development
73	Refurbishment and Rehabilitation	West Rand Region	Office Accommodation Facilities			Construction	Infrastructure Development
74	Refurbishment and Rehabilitation	Eastern Region	Office Accommodation Facilities			Construction	Infrastructure
, ,	Kororbishinom and Konabilitation	Lasion Rogion	onico Accommodunon i dennos			Construction	Development
75	Refurbishment and Rehabilitation	Sedibeng Region	Office Accommodation Facilities			Construction	Infrastructure
							Development
76	Refurbishment and Rehabilitation	Tshwane Region	Office Accommodation Facilities			Construction	Infrastructure
							Development
77	Refurbishment and Rehabilitation	Zanele Mbeki CYCC	Renovation of Dormitories and replacement of	-26.330	28.404	Construction	Social Development
78	Refurbishment and Rehabilitation	Mary Moodley	power skating Renovation of old Secure Care Centre	-26.233	28.241	Construction	Social Development
70 79	Refurbishment and Rehabilitation	Dr FF Rebeiro	Renovation of Dormitories at Protem, renovation	-25.671	28.524	Construction	Social Development
, ,	Kolorbishinoni una Konabilitationi	DITT ROBOTTO	of kitchen, renovation of treatment Centre	25.071	20.321	Construction	Social Dovolopinoni
80	Refurbishment and Rehabilitation	Soshanguve Secure Care	Upgrading of water pressure system, and	-25.523	28.101	Construction	Social Development
			installation of air condition				
81	Refurbishment and Rehabilitation	Creation of New Offices for	Renovation of identified schools for office			Construction	Social Development
00		Johannesburg South Region,	accommodation	0.4.0.45	07.054		C . I D . I
82 83	Refurbishment and Rehabilitation Refurbishment and Rehabilitation	Walter Sisulu CYCC Tshwane Region and Service	Installation of Burglars at girls section Installation of Air-condition Region and Service	-26.245 -25.746	27.954 28.21.2122	Construction	Social Development Social Development
00	kelordistillietti alia keliadililatioti	Points	Points)	-23./40	20.21.2122	Construction	Social Development
84	Refurbishment and Rehabilitation	Katlehong Old Age Home	Renovation of Old Age Home	-26.206	28.384	Construction	Social Development
85	Refurbishment and Rehabilitation	Zonkeziswe Service Point	Renovation of the office block			Construction	Social Development
Total f	or Refurbishment and Rehab	ilitation					
	4. Maintenance and Repairs						
86	Maintenance and Repairs	Johannesburg Region	Office Accommodation Facilities	-26.206	28.384	Construction	Infrastructure
87	Maintenance and Denaire	Fastern Degion	Office Accommodation Facilities	-26.205	28.041	Construction	Development Infrastructure
0/	Maintenance and Repairs	Eastern Region	Office Accommodution rucilities	-20.203	20.041	Construction	Development
88	Maintenance and Repairs	Tshwane Region	Office Accommodation Facilities	-26.226	28.171	Construction	Infrastructure
	and repuls						Development
89	Maintenance and Repairs	Sedibeng Region	Office Accommodation Facilities	-25.746	28.212	Construction	Infrastructure
							Development
90	Maintenance and Repairs	West Rand Region	Office Accommodation Facilities	-26.545	27.833	Construction	Infrastructure
0.7			Offe I I a F disc	0/ 103	07.740		Development
91	Maintenance and Repairs	H/O Perm Building and Thusanong	Office Accommodation Facilities	-26.101	27.768	Construction	Infrastructure Development
92	Maintenance and Repairs	Walter Sisulu CYCC	Child & Youth Care Centre	-26.206	28.038	Construction	Infrastructure
			a 100 card conno		_0.000	20	Development

Total	Project	Projected	Development	Funding	Programme	Sub Programme		nancial Year
Project Cost	Start date	Completion date	Corridor	Source			Main Appropriation	Adjustment Appropriation
403.	1/4/2015	31/03/16	Northern	Equitable share	Children & Families	СҮСС	400	400
	1/4/2015	31/03/16	Northern	Equitable share	Children & Families	CYCC	400	1,400
	1/4/2015	31/03/16	Eastern	Equitable share	Children & Families	СУСС	400	400
	1/4/2015	31/03/16	Northern	Equitable share	Social Welfare Services	Services to Persons with Disabilities	400	600
	1/4/2015	31/03/16	Eastern	Equitable share	Children & Families	СУСС	500	800
	1/4/2015	31/03/16	Central	Equitable share	Children & Families	СУСС	400	3,000
	1/4/2015	31/03/16	Central	Equitable share	Children & Families	Child Care & Protection	1,000	2,000
	1/4/2015	31/03/16	Southern	Equitable share	Children & Families	СУСС	500	500
	1/4/2015	31/03/16	Southern	Equitable share	Children & Families	СУСС	500	1,000
	1/4/2015	31/03/16	Central	Equitable share	Administration	District Management	500	2,500
	1/4/2015	31/03/16	Western	Equitable share	Administration	District Management		500
	1/4/2015	31/03/16	Eastern	Equitable share	Administration	District Management		500
	1/4/2015	31/03/16	Southern	Equitable share	Administration	District Management		1,500
	1/4/2015	31/03/16	Northern	Equitable share	Administration	District Management		500
	1/12/2015	31/03/16	Eastern	Equitable share	Social Welfare Services	Care and Services to Older Persons	-	1,200
	1/12/2015	31/03/16 31/03/16	Eastern Northern	Equitable share	Children & Families Restorative Services	CYCC Substance Abuse, Prevention &		700 1,300
	1/12/2015	31/03/16	Northern	Equitable share	Restorative Services	Rehabilitation Crime Prevention & Support	_	500
	1/12/2015	31/03/16	Central	Equitable share	Children & Families	Child Care & Protection	_	1,500
	1/12/2015	31/03/16 31/03/16	Central Northern	Equitable share Equitable share	Children & Families Children & Families	CYCC Child Care & Protection	-	300 1,500
	1/12/2015	31/03/16	Eastern	Equitable share	Children & Families	Care and Services to Older Persons	-	500
	1/12/2015	31/03/16	Eastern	Equitable share	Children & Families	Child Care & Protection	7,000	200 27,100
	1/4/2014	31/03/19	Central	Equitable share	Administration	District Management	750	100
	1/4/2014	31/03/19	Eastern	Equitable share	Administration	District Management	750	1,200
	1/4/2014	31/03/19	Northern	Equitable share	Administration	District Management	750	800
	1/4/2014	31/03/19	Southern	Equitable share	Administration	District Management	750	800
	1/4/2014	31/03/19	Western	Equitable share	Administration	District Management	750	800
	1/4/2014	31/03/19	Central	Equitable share	Administration	District Management	750	1,500
	1/4/2014	31/03/19	Central	Equitable share	Children & Families	СУСС	750	1,000

	No. Project Classification Project name Project description/type of structure GIS GIS Co- Project Implemen						
No.	Project Classification	Project name	Project description/ type of structure	Co-ordinates	GIS Co- ordinates	Project status	Implementing Department /
				(Latitude)	(Longitude)	Status	Agent
93	Maintenance and Repairs	Mary Moodley CYCC	Child & Youth Care Centre	-26.245	27.954	Construction	Infrastructure
70	Mulificitatice and Repairs	Mary Moduley Cree	Cilia & Toolii Cale Colliic	20.243	21.754	Construction	Development
94	Maintenance and Repairs	Igugulethu CYCC	Child & Youth Care Centre	-26.233	28.241	Construction	Infrastructure
, ,	Mainonalico una Ropulio	I igogolomo e ree	Clinic di 1991iii caro comino	20.200	20.211	construction	Development
95	Maintenance and Repairs	Don Mattera CYCC	Child & Youth Care Centre	-26.151	28.370	Construction	Infrastructure
							Development
96	Maintenance and Repairs	Desmond Tutu CYCC	Child & Youth Care Centre	-26.133	28.177	Construction	Infrastructure
	·						Development
97	Maintenance and Repairs	Fr. Mkhatshwa CYCC	Child & Youth Care Centre	-25.682	28.163	Construction	Infrastructure
							Development
98	Maintenance and Repairs	Ga Rankuwa Rearabilwe	Child & Youth Care Centre	-25.523	28.101	Construction	Infrastructure
		CYCC					Development
99	Maintenance and Repairs	Itireleng Protective Workshop	Protective Workshop	-25.588	28.007	Construction	Infrastructure
							Development
100	Maintenance and Repairs	Dr Ribeiro Center	Rehabilitation Centre	-25.588	28.007	Construction	Infrastructure
							Development
101	Maintenance and Repairs	Zanele Mbeki Home	Frail Care Centre	-25.671	28.524	Construction	Infrastructure
							Development
102	Maintenance and Repairs	Luckhoff CYCC	Child & Youth Care Centre	-26.330	28.404	Construction	Infrastructure
							Development
103	Maintenance and Repairs	Emmasdal CYCC	Child & Youth Care Centre	-26.549	28.349	Construction	Infrastructure
				0,,050	00.070		Development
104	Maintenance and Repairs	David Bopape ECD and Aged	Early Childhood & Aged Care Centres	-26.353	28.373	Construction	Social Development
105	M. i. i I D i .	Day Care		0/ 550	00 000	C	C. d. D. alaman
105	Maintenance and Repairs	Ratanda Integrated Facility	Early Childhood & Aged Care Centres	-26.553	28.320	Construction	Social Development
106	Maintenance and Repairs	Tembisa ECD and Aged Day Care	Early Childhood & Aged Care Centres	-26.000	28.228	Construction	Social Development
107	Maintenance and Repairs	Tembisa Old Age Home	Old Age Home	-26.102	28.226	Construction	Social Development
108	Maintenance and Repairs	Etwatwa ECD	Early Childhood & Aged Care Centres	-26.221	28.300	Construction	Social Development
109	Maintenance and Repairs	Daveyton ECD and Aged	Early Childhood & Aged Care Centres	-26.148	28.429	Construction	Social Development
107	Mullionalico ana Ropalis	Day Care	Eury Childhood & Agod Caro Connos	20.110	20.127	CONSTRUCTION	Social Bovolopinom
110	Maintenance and Repairs	Katlehong ECD	Early Childhood & Aged Care Centres	-26.365	28.153	Construction	Social Development
111	Maintenance and Repairs	Kwathema ECD	Early Childhood & Aged Care Centres	-26.286	28.400	Construction	Social Development
112	Maintenance and Repairs	Protea Glen ECD and Aged	Early Childhood & Aged Care Centres	-26.230	27.806	Construction	Social Development
	'	Day Care	, ,				·
113	Maintenance and Repairs	Garankuwa ECD & Aged	Early Childhood & Aged Care Centres	-25.588	28.007	Construction	Social Development
	·	Day Care					·
114	Maintenance and Repairs	Fr Mkhatshwa ECD and Aged	Early Childhood & Aged Care Centres	-25.523	28.101	Construction	Social Development
		Day Care					
115	Maintenance and Repairs	Soshanguve Secure Care	Secure care centre	-25.523	28.101	Construction	Social Development
		Centre					
116	Maintenance and Repairs	Refilwe ECD and Admin Block	Early Childhood & Aged Care Centres	-25.640	28.530	Construction	Social Development
117	Maintenance and Repairs	Refilwe Substance Abuse	Rehabilitation Centre	-25.640	28.530	Construction	Social Development
		Centre					
118	Maintenance and Repairs	Rethabiseng Integrated	Early Childhood & Aged Care Centres			Construction	Social Development
		Facility					
119	Maintenance and Repairs	Munsieville ECD	Early Childhood & Aged Care Centres	-26.086	27.756	Construction	Social Development
120	Maintenance and Repairs	Munsieville Integrated Facility	Early Childhood & Aged Care Centres	-26.086	27.756	Construction	Social Development
121	Maintenance and Repairs	Kagiso Integrated Facility	Early Childhood & Aged Care Centres	-26.163	27.787	Construction	Social Development
122	Maintenance and Repairs	Mamelodi Integrated Facility	Early Childhood & Aged Care Centres	-25.722	28.399	Construction	Social Development
123	Maintenance and Repairs	Duduza ECD	Early Childhood & Aged Care Centres	-26.373	28.408	Construction	Social Development
124	Maintenance and Repairs	Kagiso ECD	Early Childhood & Aged Care Centres	-26.163	27.787	Construction	Social Development
125	Maintenance and Repairs EPWP	Mohlakeng ECD	Early Childhood & Aged Care Centres	-26.223	27.696	Construction	Social Development
126	or New or Replaced Infrastr	usturo Asset	l	<u> </u>			<u> </u>

Total for New or Replaced Infrastructure Asset

Total for Upgrade and additions

Total for Rehabilitation and refurbishment

Total for Maintenance and repairs

Total for Social Development Budget

Total	Project	Projected	Development	Funding	Programme	Sub Programme		nancial Year
Project Cost	Start date	Completion date	Corridor	Source			Main Appropriation	Adjustment Appropriation
COSI	1/4/2014	31/03/19	Eastern	Equitable share	Children & Families	СУСС	1,000	1,00
	,,,,,,,,,,,,,,,,,,,,,,,,,,,,,,,,,,,,,,,						,,,,,	,,,,,
	1/4/2014	31/03/19	Eastern	Equitable share	Children & Families	СҮСС	1,000	2,000
	1/4/2014	31/03/19	Eastern	Equitable share	Children & Families	СҮСС	1,000	1,000
	1/4/2014	31/03/19	Northern	Equitable share	Children & Families	СҮСС	1,000	500
	1/4/2014	31/03/19	Northern	Equitable share	Children & Families	СҮСС	1,000	2,000
	1/4/2014	31/03/19	Northern	Equitable share	Children & Families	СҮСС	1,000	800
	1/4/2014	31/03/19	Northern	Equitable share	Social Welfare Services	Services to Persons with Disabilities	1,000	600
	1/4/2014	31/03/19	Northern	Equitable share	Restorative Services	Substance Abuse, Prevention &	1,000	1,000
	1/4/2014	31/03/19	Eastern	Equitable share	Social Welfare Services	Rehabilitation Care and Services to Older Persons	1,000	1,500
	1/4/2014	31/03/19	Southern	Equitable share	Children & Families	СҮСС		800
	1/4/2014	31/03/19	Southern	Equitable share	Children & Families	СҮСС	1,000	1,300
	1/4/2014	31/03/19	Eastern	Equitable share	Children & Families	ECD and Partial Care	300	300
	1/4/2014	31/03/19	Southern	Equitable share	Children & Families	ECD and Partial Care	400	600
	1/4/2014	31/03/19	Eastern	Equitable share	Children & Families	ECD and Partial Care	300	500
	1/4/2014	31/03/19	Eastern	Equitable share	Social Welfare Services	Care and Services to Older Persons	300	500
	1/4/2014	31/03/19	Eastern	Equitable share	Children & Families	ECD and Partial Care	300	300
	1/4/2014	31/03/19	Eastern	Equitable share	Children & Families	ECD and Partial Care	800	300
	1/4/2014	31/03/19	Eastern	Equitable share	Children & Families	ECD and Partial Care	800	300
	1/4/2014	31/03/19	Eastern	Equitable share	Children & Families	ECD and Partial Care	300	300
	1/4/2014	31/03/19	Central	Equitable share	Children & Families	ECD and Partial Care	300	800
	1/4/2014	31/03/19	Northern	Equitable share	Children & Families	ECD and Partial Care	300	300
	1/4/2014	31/03/19	Northern	Equitable share	Children & Families	ECD and Partial Care	300	400
	1/4/2014	31/03/17	Normani	Equitable situle	Ciliuleii & Fullilles	LCD und Furnal Care	300	400
	1/4/2014	31/03/19	Northern	Equitable share	Restorative Services	Crime Prevention & Support	500	1,700
	1/4/2014	31/03/19	Northern	Equitable share	Children & Families	ECD and Partial Care	300	300
	1/4/2014	31/03/19	Northern	Equitable share	Restorative Services	Substance Abuse, Prevention &	300	300
	1/ 1/ 2011	01/00/17	Normon	Equitable situle	ROSIOIUNVO SOLVICOS	Rehabilitation	000	000
	1/4/2014	31/03/19	Northern	Equitable share	Children & Families	ECD and Partial Care	400	400
	1/4/2014	31/03/19	Western	Equitable share	Children & Families	ECD and Partial Care	300	200
	1/4/2014	31/03/19	Western	Equitable share	Children & Families	ECD and Partial Care	400	400
	1/4/2014	31/03/19	Western	Equitable share	Children & Families	ECD and Partial Care	400	400
	1/4/2014	31/03/19	Northern	Equitable share	Children & Families	ECD and Partial Care	400	1,000
	1/4/2014	31/03/19	Eastern	Equitable share	Children & Families	ECD and Partial Care	500	500
	1/4/2014	31/03/19	Western	Equitable share	Children & Families	ECD and Partial Care	400	200
	1/4/2014	31/03/19	Western	Equitable share	Children & Families	ECD and Partial Care	300	300
	1/ 7/ 2014	01/00/1/	110310111	Edoumpie Silnie	Ciliuron & Furnilles	LCD una i uniui cuit	2,000	2,00
	<u> </u>		<u>I</u>	1	1	l	99,900	68,800
							27,500	33,350
	-						7,000	27,100
							23,850	29,000
							160,250	160,250

Adjusted Estimates of Capital Expenditure

VOTE 8

DEPARTMENT OF HUMAN SETTLEMENTS

Infrastructure to be appropriated by Vote

Responsible MEC

Administering department

Accounting officer

R5 365 301 000

MEC for Human Settlements
Department of Human Settlements

Head of Department

Table 1: Summary of Infrastructure Allocation

Category	2015/16 Financial year					
	Main Appropriation	Adjusted Appropriation	Decrease	Increase		
	R′000	R′000	R′000	R′000		
Maintenance and Repairs	97 500	206 976		109 476		
New or Replaced Infrastructure Asset	4 452 259	4 294 795	(157 464)			
Renovations & Rehabilitation	240 682	350 814		110 132		
Upgrade and Additions	579 593	512 716	(66 877)			
Total	5 370 034	5 365 301	(224 341)	219 608		

STRATEGIC OVERVIEW OF INFRASTRUCTURE PROGRAMME

Strategic overview

In its endeavour to deliver on its mandate, the Gauteng Department of Humam Settlements (GDHS) is specifically focusing on the provincial adopted programme of transfromation, modernisation and re-industrialisation (TMR). The TMR development trajectory gives more impetus to the National Development Plan: Vision 2030, which amongst other things, emphasizes Outcome 8: "Sustainable human settlements and improved quality of household life." The outcome is very key in how the Department performs its work since it does not only focus on the outputs in a form of physical products produced, but also on the kind of society that is developed through the programmes and policies that seek to address, inter alia: issues relating to poverty, equality, job creation, skills development and women empowerment.

As part of furthering the ideals of the TMR, GDHS bases its work on the following 3 pillars, viz: Decisive Spatial transformation. Modernisation of the public services; and Modernisation of human settlements and urban development. To this end, the Department has developed its new draft strategic plan for the 2014-2019 term in order to align and implement these priorities.

Legislative Mandate

The Gauteng Department of Human Settlements receives its mandates from other spheres of government through the following National, Provincial and Local Legislations (By-Laws):

- Constitution of the Republic of South Africa, 1996 (Act No. 108 of 1996)
- The Housing Act (No. 107 of 1997)
- Social Housing Act (No. 16 of 2008)
- Prevention of Illegal Eviction and Unlawful Occupation of Land Act (No 19, 1998, Amended)
- The Housing Consumers Protection Measures Act of 1998
- The Rental Housing Act (No. 50 of 1999)
- Housing Development Agency Act (No. 23 of 2008)
- Gauteng Land Administration Act (No. 11 of 1996)

- Development Facilitation Act (No. 67 of 1995)
- Less Formal Township Establishment Act (No. 113 of 1991 as amended)
- Alienation of Land Act (No. 68 of 1981 as amended)
- Immovable Assets Management Act (No. 19 of 2007)
- Deeds Registry Act (No. 47 of 1937 as amended)
- Upgrading of Tenure Rights Act (No. 112 of 1991 as amended)
- Conversion of Certain Leasehold Right to Ownership Act (No. 81 of 1988 as amended)
- Land Administration Act (No. 02 of 1995 as amended)
- Expropriation Act (No. 63 of 1975 as amended)
- National Environment Management Act (No. 107 of 1998 as amended)
- Public Finance Management Act (No. 01 of 1999 as amended)
- · Division of Revenue Act as amended
- Promotion of Administrative Justice Act (No. 03 of 2000)
- Preferential Procurement Policy Framework Act (No. 05 of 2000)
- Promotion of Access to Information Act (No 02 of 2000)
- Intergovernmental Relations Framework Act (No. 13 of 2005)

2. REVIEW OF THE 2015/16 FINANCIAL YEAR

2.1 Success Highlights

In 2015/16 financial year, the Department successfully completed a study on the Finance-linked Individual Subsidy Programme (FLISP), which assessed hinderances to the delivery of FLISP. After the study, Stakeholder Engagements were held and an agreement was reached to set up a Working Group which would focus on unblocking hindrances to delivery on FLISP. The Working Group comprises banks, developers (under the umbrella of SAARDA), Metropolitan Councils, the National Housing Finance Corporation (NHFC), which is currently responsible for the financial administration of the programme on behalf of the Department. The Working Group is chaired by the Departmental officials to ensure that it remains focused and true to its mandate of unravelling delivery blockages to delivery on the programme. Through this platform or the Working Group the original business plans have been submitted, indicating a total yield of about 1693 FLISP units in 2015/16 financial year. The application process has been re-worked and currently the intake has increased from 80 applications to 150 applications a month. The Department continues to monitor and review this on a weekly basis and provides required support to both the Working Group and NHFC.

Overall, the Department has exceeded its planned target on the servicing of 4 409 stands where 7 910 stands were serviced at the end of the quarter 2 across the province. The contributing corridor on exceeding the planned target is northern with Soshanguve Extension 19 Phase 1 serviced 940 stands on the planned target of 510 stands to be serviced. Under the Social Housing Capital Grant, the Department had planned to deliver 175 units but achieved a total of 204 units. The Enhanced Extended Discount Benefit Scheme programme (EEDBS) also exceeded the planned target of 1000 residential properties to be transferred to beneficiaries through the EEDBS of which the Department delivered a total of 1 388. The Department further exceeded its target on the number of housing disputes adjudicated over by the Housing Tribunal where 54 were achieved on the planned target of 50 cases. There is also an improvement on the maintenance of the departmental properties, particularly on 11 flats (South Fork Flats in Lenasia; Octavia Hills Flats in Fordsburg; Harlem, Kersidorp, Goud Street, Hillbrow, Dallas and Double Alphabet Flats in Eldorado Park) where 8 of these flats continued to receive their normal day-to-day maintenance (cleaning of all common areas in and around buildings and waste removal, plumbing, electricals repair, etcetera), whilst the other 3 flats were refurbished.

2.2 Mid-Year performance of the portfolio

In 2015/16 financial year, a budget of R5.37 billion was allocated for the provision of sustainable human settlements. Of the allocated budget, R1.65 billion was spent where 7 910 stands were serviced and 7 269 housing units were delivered. The discussion below provides details per corridor:

Central Development Corridor

• Integrated Residential Development Programme (IRDP): Phase 1: Planning and Services Informal Settlements (stands): the planned targets was to service 622 stands and 3 154 stands were serviced. The contributing

- projects are Drieziek, Princess Plot and Golden Triangle.
- IRDP: Phase 2: Top Structure Construction: Informal Settlements: the planned target was to deliver 1 498 housing units however 870 housing units were delivered. Some of the projects contributing to the deliverables are Lawley Ext 3 & 4, Drieziek Ext 1 & Ext 3, Finetown East, Weilersfarm, Elias Motswaledi and Golden Triangle.
- Priority Projects: the target was to service 690 stands and 1 085 housing units, and 1 242 stands were serviced and 461 housing units were delivered. The projects contributing to the deliverables are Fleurhof, Lufhereng Mixed Housing Development and Thulamntwana.
- People's Housing Process: there were no planned targets but 64 housing units were delivered in Orange Farm/Stretford.
- Community Residential Units (CRUs) Converted/Upgraded: the target was to deliver 32 residential units however 271 CRUs were delivered at M2 Nobuhle Hostel Re-development.

Eastern Development Corridor

- IRDP: Phase 1: Planning and Services Informal Settlements: the planned targets was to service 1 345 stands and 174 stands were serviced at Villa Liza Ext 2.
- IRDP: Phase 2: Top Structure Construction: Informal Settlements: the planned target was to deliver 3 668 housing units, however 1 836 housing units were delivered. Some of the projects contributing to the deliverables are Bluegumview Ext 2 & 3, Chief Albert Luthuli Ext 6, Etwatwa Ext 32, Etwatwa Ext 8,21&24, Zonkizizwe Ext 6, Plam Ridge and Villa Liza Ext 3.

Northern Development Corridor

- IRDP: Phase 2: Top Structure Construction: Informal Settlements: the planned target was to deliver 430 housing units and 172 housing units were delivered at Lady Selbourne Phase 2 & 3 and Danville Phase 1.
- Informal Settlements Upgrading: the planned target was to service 410 stands and deliver 1 370 housing units, however 940 stands were serviced and 165 housing units were delivered. The contributing projects towards deliverables are Soshanguve Ex 19, Mamelodi Ext 22 and Soshanguve School Sites.
- Provincial Specific Programmes: the planned target was to deliver 80 housing units, however 108 housing units were delivered for Mamelodi and Atteridgeville backyard rentals.

Western Development Corridor

- IRDP: Phase 2: Top Structure Construction: Informal Settlements: the planned target was to deliver 540 housing units and 44 housing units were delivered at Rietvallei Proper & Ext.1 and Mohlakeng Ext 11.
- Priority Projects Programme: There were no planned deliverables, however 2 400 stands were serviced and 546 housing units were delivered at Khutsong ext 1,2 &3 and Kokosi Ext. 6.

Southern Development Corridor

- IRDP: Phase 2: Top Structure Construction: the planned target was to deliver 1 385 housing units and 351 housing units were delivered at Golden Gardens(Rietkuil) and Obed Mthombeni Nkosi Phase I.
- IRDP: Phase 2: Top Structure Construction: Informal Settlements: the planned target was to deliver 1 377
 housing units and 135 housing units were built at Westside Park ext. 21, Sebokeng Ext 25 & 26 and Sicelo
 Shiceka Ext. 5.

Overview performance per Development Corridor

In 2015/16 financial year, a budget of R5.37 billion was allocated towards the provision of sustainable human settlements of which R4.98 billion is from conditional grant and R390 million from equitable share. The budget allocated for central development corridor, northern development corridor, sorthern development corridor, western development corridor and projects spaning across various corridors is adjusted upwards mainly because of the allocation towards the bulk infrastructure, servicing of stands, construction of houses, rectification of houses due to hail damages and expanded public works projects; the eastern development corridor and across various corridorsis adjusted downwards mainly because of the delays in the procurement processes on the planned projects.

Table 2: Budget per Development Corridor

D		2015/16 Financial year					
Development Corridor	Main Appropriation	Adjusted Appropriation	Decrease	Increase			
Central Development	1 388 550	1 424 244		35 694			
Eastern Development	1 068 561	927 450	(141 111)				
Northern development	981 715	1 036 078		54 363			
Southern Development	909 515	933 848		24 333			
Western Development	769 652	790 189		20 537			
Across Various Corridors	252 041	253 492		1 451			
Total	5 370 034	5 365 301	(141 111)	136 378			

2.3 Performance per corridor

Central Development Corridor:

In 2015/16 financial year, a budget of R1.39 billion was allocated towards the central development corridor, this has been adjusted upwards to R1.42 billion. The upwards adjustments is mainly because of the allocation of bulk infrastructure for Malibongwe Ridge project amounting to R60 million to address the delays on the continuation of the projects where allocations to completed structures cannot be done without the bulk infrastructure services.

Table 3: Central Development Corridor

	2015/16 Financial year						
Category	Main Appropriation	Adjusted Appropriation	Decrease	Increase			
	R′000	R′000	R′000	R′000			
Maintenance and Repairs	61 000	152 470		91 470			
New or Replaced Infrastructure Asset	1 121 675	960 528	(161 147)				
Renovations & Rehabilitation	65 315	70 305		4 990			
Upgrade and Additions	140 560	240 941		100 381			
Total	1 388 550	1 424 244	(161 147)	196 841			

Eastern Development Corridor:

In 2015/16 financial year, a budget of R1.07 billion is allocated towards the eastern development corridor, this has been adjusted downwards to R 927 million. The downwards adjustment is because of the delays in the procurement processes. Even though there is a downwards adjustment within this corridor, there are additional funding towards Tsakane Ext 22 for bulk sewer pipeline and pump station project amounting to R15 million and Clayville Ext 45 for installation of bulk sewer services project amounting to R19 million.

Table 5: Eastern Development Corridor

		2015/16 Financial year		
Category	Main Appropriation	Adjusted Appropriation	Decrease	Increase
	R′000	R′000	R′000	R′000
Maintenance and Repairs	20 000	22 084		2 084
New or Replaced Infrastructure Asset	846 089	819 569	(26 520)	
Renovations & Rehabilitation	12 000	12 000		
Upgrade and Additions	190 472	73 797	(116 675)	
Total	1 068 561	927 450	(143 195)	2 084

Northern Development Corridor:

In 2015/16 financial year, a budget of R982 million is allocated towards the northern development corridor, this has been adjusted upwards to R1.04 billion. The upwards adjustment is maily because of the servicing of stands and construction of houses in Hammanskraal, Soshanguve, Olievenhoutbosch Ext 27 and Heatherly East.

Table 7: Northern Development Corridor

	2015/16 Financial year							
Category	Main Appropriation	Adjusted Appropriation	Decrease	Increase				
	R′000	R′000	R′000	R′000				
Maintenance and Repairs	11 500	32 167		20 667				
New or Replaced Infrastructure Asset	870 582	773 337	(97 245)					
Renovations & Rehabilitation	44 670	190 180		145 510				
Upgrade and Additions	54 963	40 394	(14 569)					
Total	981 715	1 036 078	(111 814)	166 177				

Projects Spaning Across Various Corridor:

In 2015/16 financial year, a budget of R252 million is allocated towards the projects that are cutting across various development corridor, this has been adjusted upwards to R253 million. The upwards adjustment is mainly to accommodate the expanded public works projects.

Table 9: Projects Spanning Across Various Development Corridor

	2015/16 Financial year						
Category	Main Appropriation	Adjusted Appropriation	Decrease	Increase			
	R′000	R'000	R′000	R′000			
Maintenance and Repairs	0	0					
New or Replaced Infrastructure Asset	249 541	250 992		1 451			
Renovations & Rehabilitation	2 500	2 500					
Upgrade and Additions	0	0					
Total	252 041	253 492		1 451			

Western Development Corridor:

In 2015/16 financial year, a budget of R770 million is allocated towards the western development corridor, this has been adjusted upwards to R790 million. The upwards adjustment is mainly for the bulk infrstaructure of Kagiso/Azaadville (Chief Mogale Phase II), construction of houses in Kokosi, construction of houses in Westonaria Borwa and the servicing of stands for Westonaria mining towns.

Table 10: Western Development Corridor

	2015/16 Financial year						
Category	Main Appropriation			Increase			
	R′000	R′000	R′000	R′000			
Maintenance and Repairs	0	0					
New or Replaced Infrastructure Asset	610 805	686 446		75 641			
Renovations & Rehabilitation	116 197	75 829	(40 368)				
Upgrade and Additions	42 650	27 914	(14 736)				
Total	769 652	790 189	(55 104)	75 641			

Southern Development Corridor:

In 2015/16 financial year, a budget of R910 million is allocated towards the southern development corridor, this has been adjusted upwards to R934 million. The upwards adjustment is mainly because of the servicing of stands for Golden Garden (Rietkuil), Ratanda and Savanna City.

Table 12: Southern Development Corridor

	2015/16 Financial year							
Category	Main Appropriation		Decrease	Increase				
	R′000	R′000	R′000	R′000				
Maintenance and Repairs	5 000	255	(4 745)					
New or Replaced Infrastructure Asset	753 567	803 923		50 356				
Renovations & Rehabilitation	0	0						
Upgrade and Additions	150 948	129 670	(21 278)					
Total	909 515	933 848	(26 023)	50 356				

PICTURES

Savanna City





Clayville Ext 45



Fleurhof Project

Chief Albert Luthuli Ext 6



No.	Project Classification	Project name	Project description/ type of structure	GIS Co- ordinates (Latitude)	GS Co- ordinates (Longitude)	Project status	Implementing Department / Agent
1. Nev	v or Replaced Infrastructure	Asset		(Lumbuc)	(Longiloue)		
1	New or Replaced Infrastructure	Individual Walk in South	Individual subsidy application			Construction	Decpartment of Human
	Asset						Settlement
2	New or Replaced Infrastructure	Esselen Park - Witfontein (Mega -	Mixed Housing Developments,	-26.01775	28.2574132	Feasibility	Decpartment of Human
	Asset	Tembisa Triangle)	Bulk Infrastructure				Settlement
3	New or Replaced Infrastructure Asset	Leeuwpoort (Mega Project)	Mixed Housing Developments	-26.2413256		Feasibility	Decpartment of Human Settlement
5	New or Replaced Infrastructure Asset	Ekurhuleni Land parcels procured(IHAHSD)	Land Acquisition	-26.1777025	28.3461948	Identification	Decpartment of Human Settlement
4	New or Replaced Infrastructure Asset	Olifaansfontein 410JR (Clayville x45)	Construction of Houses	-25.951311	28.240207	Feasibility	Decpartment of Human Settlement
6	New or Replaced Infrastructure Asset	Windmill Park Ext. 12 Flisp	Servicing of Stands	-26.28483	28.2538883	Feasibility	Decpartment of Human Settlement
7	New or Replaced Infrastructure	Clayville Ext. 71 (Mega - Tembisa Triangle)	Mixed Housing Developments	-25.9562151	28.215649	Feasibility	Decpartment of Human Settlement
8	New or Replaced Infrastructure Asset	Tembisa Master Plan	Construction of Houses	-26.0063121	28.2108827	Identification	Decpartment of Human
9	New or Replaced Infrastructure Asset	Germiston URP	Urban Renewal Upgrading	-26.2258734	28.1707794	Feasibility	Decpartment of Human Settlement
10	New or Replaced Infrastructure Asset	Esselen Park - Witfontein (Mega - Tembisa Triangle)	Mixed Housing Developments	-26.01775	28.2574132	Design	Decpartment of Human Settlement
11	New or Replaced Infrastructure Asset	Leeuwpoort (Mega Project)	Mixed Housing Developments			Design	Decpartment of Human Settlement
12	New or Replaced Infrastructure Asset	Essellen Park Ext.3	Mixed Housing Development	-26.031158	28.2468148	Tender	Decpartment of Human Settlement
13	New or Replaced Infrastructure Asset	Etwatwa Ext 35	Construction of Houses, Accredited Project	-26.124856	28.4542772	Construction	Decpartment of Human Settlement
14	New or Replaced Infrastructure Asset	Etwatwa Ext. 19	Construction of Houses	-26.124856	28.4542772	Construction	Decpartment of Human Settlement
15	New or Replaced Infrastructure	Rietfontein Kwa Thema	Bulk Infrastructure, Servicing of Stands			Design	Decpartment of Human Settlement
16	New or Replaced Infrastructure Asset	Rondebult 2, 9, 35	Bulk Infrastructure Servicing of Stands	-26.3116291	28.2190365	Feasibility	Decpartment of Human Settlement
17	New or Replaced Infrastructure Asset	Zonkizizwe Ext 6	Construction of Houses	-26.4006487	28.188329	Construction	Decpartment of Human Settlement
18	New or Replaced Infrastructure Asset	Reiger Park Ext 9	Informal Settlements Upgrading, Servicing of Stands	-26.2332011	28.2190365	Tender	Decpartment of Human Settlement
19	New or Replaced Infrastructure Asset	Rietspruit 152 IR Rietfontein	Mixed Housing Development, Servicing of Stands	-26.1580268	28.1780919	Design	Decpartment of Human Settlement
20	New or Replaced Infrastructure Asset	Mayfield Ext 1.	Servicing of Stands, Construction of Services	-26.120301	28.4250726	Construction	Decpartment of Human Settlement
21	New or Replaced Infrastructure Asset	Etwatwa 8,21 &24	Construction of Houses, Project Phasing Out	-26.124856	28.4542772	Construction	Decpartment of Human Settlement
22	New or Replaced Infrastructure Asset	Tswelopele Ext. 5	Construction of Houses, In Situ Upgrade	-26.016933	28.211726	Construction	Decpartment of Human Settlement
23	New or Replaced Infrastructure Asset	Tswelopele 6 & Tswelopele Proper	Construction of Houses, In Situ Upgrade	-26.016933	28.211726	Construction	Decpartment of Human Settlement
23	New or Replaced Infrastructure	Etwatwa 32	Construction of Houses, Project Phasing Out	-26.124856	28.4542772	Construction	Decpartment of Human Settlement
24	New or Replaced Infrastructure Asset	Etwatwa x34 (Karibu)	Construction of Houses	-26.124856	28.4542772	Construction	Decpartment of Human Settlement
25	New or Replaced Infrastructure Asset	Etwatwa x34 (AM sharp)	Construction of Houses	-26.124856	28.4542772	Construction	Decpartment of Human Settlement
26	New or Replaced Infrastructure Asset	Etwatwa x37	Project Phasing Out	-26.124856	28.4542772	Construction	Decpartment of Human Settlement
27	New or Replaced Infrastructure Asset	Umthambeka	Construction of Houses, Project Phasing Out	-26.0256305	28.1897914	Construction	Decpartment of Human Settlement

Total	Project Start	Projected Completion date	Development	Funding Source	Programme		nancial Year
Project Cost	date		Corridor			Main Appropriation	Adjusted Appropriation
-	01 April 2014	Tuesday, March 31, 15	Eastern	Human Settlement Development	Housing Development	-	-
-	01 April 2016	Wednesday, March 31, 21	Eastern	Human Settlement Development Grant	Housing Development	-	-
-	01 April 2016	Wednesday, March 31, 21	Eastern	Human Settlement Development Grant	Housing Development	-	-
-	01 April 2013	Tuesday, March 31, 15	Eastern	Human Settlement Development Grant	Housing Development	-	-
-	01 April 2016	Wednesday, March 31, 21	Eastern	Human Settlement Development Grant	Housing Development	-	-
	01 April 2015	Saturday, March 31, 18	Eastern	Human Settlement Development Grant	Housing Development	2,500	2,500
-	01 April 2016	Wednesday, March 31, 21	Eastern	Human Settlement Development Grant	Housing Development	-	-
67,555	03 April 2016	Friday, April 2, 21	Eastern	Human Settlement Development Grant	Housing Development	-	-
9,329	01 April 2012	Tuesday, March 31, 15	Eastern	Human Settlement Development Grant	Housing Development		
15,305	01 April 2016	Wednesday, March 31, 21	Eastern	Human Settlement Development Grant	Housing Development	-	-
2,530	01 April 2016	Wednesday, March 31, 21	Eastern	Human Settlement Development Grant	Housing Development	-	-
-	31 October 2012	Wednesday, March 31, 21	Eastern	Human Settlement Development Grant	Housing Development	45,506	3,000
73,724	23 February 2003	Saturday, March 31, 18	Eastern	Human Settlement Development Grant	Housing Development	11,787	23,283
17,491	31 March 2003	Thursday, March 31, 16	Eastern	Human Settlement Development Grant	Housing Development	2,000	
1,596	22 July 2008	Thursday, March 31, 16	Eastern	Human Settlement Development Grant	Housing Development	1,000	1,000
-	05 June 2005	Wednesday, March 31, 21	Eastern	Human Settlement Development Grant	Housing Development	3,000	1,000
-	31 March 2003	Tuesday, March 31, 15	Eastern	Human Settlement Development Grant	Housing Development	4,633	10,074
-	01 July 2011	Wednesday, March 31, 21	Eastern	Human Settlement Development Grant	Housing Development	40,916	3,324
	22 July 2008	Wednesday, March 31, 21	Eastern	Human Settlement Development Grant	Housing Development	12,000	10,600
	01 April 2013	Tuesday, March 31, 20	Eastern	Human Settlement Development Grant	Housing Development	11,496	-
-	30 September 2005	Saturday, March 31, 18	Eastern	Human Settlement Development Grant	Housing Development	11,796	22,293
228,612	13 October 2005	Tuesday, March 31, 20	Eastern	Human Settlement Development Grant	Housing Development	11,295	14,774
-	30 September 2005	Sunday, March 31, 19	Eastern	Human Settlement Development Grant	Housing Development	11,295	11,294
-	09 December	Friday, March 31, 17	Eastern	Human Settlement Development Grant	Housing Development	3,000	26,555
393,274	09 December 1998	Friday, March 31, 17	Eastern	Human Settlement Development Grant	Housing Development	10,400	11,996
338,641	09 September 2003	Tuesday, March 31, 20	Eastern	Human Settlement Development Grant	Housing Development	32,502	22,287
338,641	09 September 2003	Tuesday, March 31, 20	Eastern	Human Settlement Development Grant	Housing Development	500	5,685
683,871	31 March 2003	Friday, March 31, 17	Eastern	Human Settlement Development Grant	Housing Development	13,149	14,997

No.	Project Classification	Project name	Project description/ type	GIS Co-	GS Co-	Project	Implementing
			of structure	ordinates	ordinates (Longitude)	status	Department / Agent
28	New or Replaced Infrastructure	Khayelitsha	Construction of Houses, Project	(Latitude)	(Longitude)	Construction	Decpartment of Human
	Asset		Phasing Out				Settlement
29	New or Replaced Infrastructure Asset	Olifaansfontein 410JR (Clayville x45)	Servicing of stands, Construction of Houses	-25.9344832	28.2175744	Construction	Decpartment of Human Settlement
30	New or Replaced Infrastructure Asset	Chief Albert Luthuli Ext. 6	Mixed Housing Development	-26.1609942	28.3840196	Construction	Decpartment of Human Settlement
31	New or Replaced Infrastructure	Bluegumview Ext. 2 & 3, Masechaba proper & Ext. 1	Construction of Houses	-26.3817455	28.3900204	Construction	Decpartment of Human Settlement
32	New or Replaced Infrastructure Asset	Kwa Thema ext 3, 7a, Ekuthuleni	Construction of Houses	-26.2863716	28.4002447	Construction	Decpartment of Human Settlement
33	New or Replaced Infrastructure Asset	Tsakane ext 19	Construction of Houses	-26.362174	28.357305	Construction	Decpartment of Human Settlement
34	New or Replaced Infrastructure Asset	Etwatwa Ext. 9 & 10 REMEDIAL	Rectification of Houses	-26.124856	28.4542772	Construction	Decpartment of Human Settlement
35	New or Replaced Infrastructure Asset	Langaville Ext. 6	Construction of Houses	-26.33108	28.38566	Construction	Decpartment of Human Settlement
36	New or Replaced Infrastructure Asset	John Dube Village	Construction of Houses			Construction	Decpartment of Human Settlement
37	New or Replaced Infrastructure Asset	Kwa Thema Ext. 2. (Scheme 621)	Construction of Houses	-26.2863716	28.4002447	Construction	Decpartment of Human Settlement
38	New or Replaced Infrastructure Asset	Tsakane 22	Construction of Houses	-26.362174	28.357305	Construction	Decpartment of Human Settlement
39	New or Replaced Infrastructure Asset	Phola Park Greenfields	Servicing of Stands	-26.3627655	28.1217773	Design	Decpartment of Human Settlement
40	New or Replaced Infrastructure Asset	Eden Park 5	Servicing of Stands	-26.3798285	28.1210458	Design	Decpartment of Human Settlement
41	New or Replaced Infrastructure Asset	Zonkizizwe 1 & 2 proper	Servicing of stands/ Construction of Houses	-26.4006487	28.188329	Design	Decpartment of Human Settlement
42	New or Replaced Infrastructure Asset	Thintwa Village	Servicing of Stands	-26.3460203	28.1305548	Feasibility	Decpartment of Human Settlement
43	New or Replaced Infrastructure Asset	Zonkizizwex3	Construction of Houses	-26.4006487	28.188329	Construction	Decpartment of Human Settlement
44	New or Replaced Infrastructure Asset	Katlehong south, Vosloorus Ext . 20	Construction of Houses	-26.375794	28.1875978	Design	Decpartment of Human Settlement
45	New or Replaced Infrastructure Asset	Chief Albert Luthuli Ext. 2, 3 & 5	Construction of Houses	-26.1609942	28.3840196	Construction	Decpartment of Human Settlement
46	New or Replaced Infrastructure Asset	Windmill Park Ext. 9	Construction of Houses	-26.2891686	28.2672801	Construction	Decpartment of Human Settlement
47	New or Replaced Infrastructure Asset	Palm ridge Project	Construction of Houses	-26.3973188	28.153228	Construction	Decpartment of Human Settlement
48	New or Replaced Infrastructure Asset	Villa Liza ext 2	Construction of Houses	-26.3241064	28.255586	Construction	Decpartment of Human Settlement
49	New or Replaced Infrastructure Asset	Waterfall (Mega - Palmietfontein)	Construction of Houses			Design	Decpartment of Human Settlement
50	New or Replaced Infrastructure Asset	Villa Liza ext 3	Construction of Houses	-26.3241064	28.255586	Construction	Decpartment of Human Settlement
51	New or Replaced Infrastructure Asset	Tinasonke Ext 4	Construction of Houses			Construction	Decpartment of Human Settlement
52	New or Replaced Infrastructure Asset	Eden Park West & X1	Construction of Houses	-26.3798285	28.1210458	Construction	Decpartment of Human Settlement
53	New or Replaced Infrastructure Asset	Alra Park	Construction of Houses	-26.4358422	28.5082921	Construction	Decpartment of Human Settlement
54	New or Replaced Infrastructure Asset	John Dube Ext. 2 (Mega)	Rectification of houses/ Mixed Housing Development			Design	Decpartment of Human Settlement
55	New or Replaced Infrastructure Asset	Palm Ridge Ext. 10 & 11 (Mega - Palmietfontein)	Mixed Housing Developments	-26.3973188	28.153228	Design	Decpartment of Human Settlement
56	New or Replaced Infrastructure Asset	Palmietfontein Portion 57 & 142 (Mega - Palmietfontein)	Mixed Housing Developments	-26.417056	28.790231	Design	Decpartment of Human Settlement

Total	Project Start	Projected Completion date	Development	Funding Source	Programme		inancial Year	
Project Cost	date		Corridor			Main	Adjusted	
-	31 March 2003	Friday, March 31, 17	Eastern	Human Settlement Development	Housing Development	Appropriation 4,093	Appropriation 3,024	
-	09 September	Wednesday, March 31, 21	Eastern	Grant Human Settlement Development	Housing Development	61,200	23,100	
-	2008 31 March 2003	Friday, March 31, 17	Eastern	Grant Human Settlement Development	Housing Development	104,545	46,772	
-	09 September	Tuesday, March 31, 20	Eastern	Grant Human Settlement Development	Housing Development	39,828	119,217	
-	2008 31 March 2003	Friday, March 31, 17	Eastern	Grant Human Settlement Development	Housing Development	700	84	
-	31 March 2003	Friday, March 31, 17	Eastern	Grant Human Settlement Development	Housing Development	1,500	500	
-	31 March 2003	Tuesday, March 31, 20	Eastern	Grant Human Settlement Development	Housing Development	13,000	286	
10,864	02 August	Friday, March 31, 17	Eastern	Grant Human Settlement Development	Housing Development	750	350	
134,655	2007 31 March 2013	Friday, March 31, 17	Eastern	Grant Human Settlement Development	Housing Development	1,000	480	
54,422	01 June 1994	Friday, March 31, 17	Eastern	Grant Human Settlement Development	Housing Development	12,000	9,772	
J4,422				Grant				
	31 March 2003	Wednesday, March 31, 21	Eastern	Human Settlement Development Grant	Housing Development	90,826	40,211	
13,832	18 December 2007	Friday, March 31, 17	Eastern	Human Settlement Development Grant	Housing Development	151	151	
2,725	31 March 2003	Tuesday, March 31, 20	Eastern	Human Settlement Development Grant	Housing Development	-	1,200	
-	31 March 2003	Wednesday, March 31, 21	Eastern	Human Settlement Development Grant	Housing Development	2,859	2,945	
13,832	18 December 2007	Friday, March 31, 17	Eastern	Human Settlement Development Grant	Housing Development	250	250	
2,725	31 March 2003	Friday, March 31, 17	Eastern	Human Settlement Development Grant	Housing Development	17,844	22,105	
337,092	30 September 2005	Saturday, March 31, 18	Eastern	Human Settlement Development Grant	Housing Development	-	250	
10,618	01 April 2013	Tuesday, March 31, 15	Eastern	Human Settlement Development Grant	Housing Development	-	-	
85,615	05 December 2005	Tuesday, March 31, 20	Eastern	Human Settlement Development Grant	Housing Development	-		
26,817	31 March 2003	Tuesday, March 31, 20	Eastern	Human Settlement Development	Housing Development	24,591	31,000	
67,622	30 September 2005	Wednesday, March 31, 21	Eastern	Grant Human Settlement Development	Housing Development	7,678	27,812	
	01 April 2015	Wednesday, March 31, 21	Eastern	Grant Human Settlement Development	Housing Development	-	-	
55,396	31 March 2003	Friday, March 31, 17	Eastern	Grant Human Settlement Development	Housing Development	21,219	39,260	
25,959	31 March 2003	Friday, March 31, 17	Eastern	Grant Human Settlement Development	Housing Development	21,948	23,086	
59,570	31 March 2003	Tuesday, March 31, 20	Eastern	Grant Human Settlement Development	Housing Development	3,879	10,150	
29,628	02 February	Friday, March 31, 17	Eastern	Grant Human Settlement Development	Housing Development	20,591	33,563	
68,335	2003 01 April 2017	Wednesday, March 31, 21	Eastern	Grant Human Settlement Development	Housing Development		-	
35,767	01 April 2016	Wednesday, March 31, 21	Eastern	Grant Human Settlement Development	Housing Development	-	-	
44,136	01 April 2016	Wednesday, March 31, 21	Eastern	Grant Human Settlement Development	Housing Development		_	
				Grant				

- No	Ducinet Charification	Duningt name	Dunings description / sums	GIS Co-	GS Co-	Duelest	lltinn
No.	Project Classification	Project name	Project description/ type of structure	ordinates	ordinates	Project status	Implementing Department / Agent
			of Structure	(Latitude)	(Longitude)	Status	Department / Agent
57	New or Replaced Infrastructure	Mayfield Ext. 6	Mixed Housing Developments	-26.120301	28.4250726	Construction	Decpartment of Human
31	Asset	Muyliciu Lxi. 0	Mixed Housing Developments	-20.120001	20.4230720	CONSTRUCTION	Settlement
58	New or Replaced Infrastructure	Katlehong South, Vosloorus ext.	Mixed Housing Developments	-26.3806819	28.1868666	Construction	Decpartment of Human
30	Asset	20 and Molelekiext's	Mixed Hoosing Developments	20.0000017	20.1000000	Construction	Settlement
59	New or Replaced Infrastructure	Tembisa Ext. 25 (Mega - Tembisa	Mixed Housing Developments	-26.0063121	28.2108827	Design	Decpartment of Human
,	Asset	Triangle)	Trimou ricesing persispinants	20.0000121	2012100027	200.9	Settlement
60	New or Replaced Infrastructure	Zwartkoppies Land	Mixed Housing Developments	-26.3743067	28.1104391	Design	Decpartment of Human
	Asset						Settlement
61	New or Replaced Infrastructure	Clayville Ext. 71 (Mega - Tembisa	Mixed Housing Developments	-25.9562151	28.215649	Design	Decpartment of Human
	Asset	Triangle) Flips					Settlement
62	New or Replaced Infrastructure	Magagula Heights	Mixed Housing Developments	-26.4243565	28.1912538	Construction	Decpartment of Human
	Asset						Settlement
62	New or Replaced Infrastructure	Reiger Park Ext. 5	Mixed Housing Developments	-26.2332011	28.2190365	Construction	Decpartment of Human
	Asset						Settlement
63	New or Replaced Infrastructure	Vosloorus Ext.28 (CBP)	Servicing of Stands	-26.343656	28.1861354	Design	Decpartment of Human
	Asset						Settlement
64	New or Replaced Infrastructure	Vosloorus Ext.28 (Pilot)	Servicing of Stands	-26.343656	28.1861354	Design	Decpartment of Human
	Asset						Settlement
65	New or Replaced Infrastructure	Chris Hani Proper Ext. 1&2	Construction of Houses	-26.134219	28.4389454	Construction	Decpartment of Human
	Asset						Settlement
66	New or Replaced Infrastructure	Zwaartkoopies	Bulk Infrastructure	-26.3743067	28.1104391	Feasibility	Decpartment of Human
	Asset						Settlement
67	New or Replaced Infrastructure	Etwatwa 30 & 31	Mixed Housing Developments	-26.124856	28.4542772	Construction	Decpartment of Human
	Asset						Settlement
68	New or Replaced Infrastructure	Langaville Ext. 4	Mixed Housing Developments	-26.3277323	28.3900204	Construction	Decpartment of Human
	Asset						Settlement
69	New or Replaced Infrastructure	Mooifontein	Mixed Housing Developments	-26.0377365	28.2029523	Construction	Decpartment of Human
	Asset						Settlement
70	New or Replaced Infrastructure	Payneville Ext. 3	Mixed Housing Developments	-26.2383038	28.4542772	Construction	Decpartment of Human
	Asset			0,0,1,0,0			Settlement
71	New or Replaced Infrastructure	Geluksdal 3	Mixed Housing Developments	-26.3448109	28.3608046	Construction	Decpartment of Human
70	Asset	W I C d	I C I C III I I	0/ 0705/0/	00.1400000		Settlement
72	New or Replaced Infrastructure	Kwenele South	Informal Settlement Upgrading	-26.3725606	28.1488399	Construction	Decpartment of Human
73	Asset New or Replaced Infrastructure	 Villa Liza ext 2	Informal Cattlement Unavadina	-26.3241064	28.255586	Feasibility	Settlement
/3	Asset	VIIIU LIZU EXI Z	Informal Settlement Upgrading	-20.3241004	20.233300	reusibility	Decpartment of Human Settlement
74	New or Replaced Infrastructure	Tinasonke Ext 3	Mixed Housing Developments			Construction	Decpartment of Human
74	Asset	TITIUSOTING EXT. O	Mixed Housing Developments			Construction	Settlement
75	New or Replaced Infrastructure	Mayfield 5	Mixed Housing Developments	-26.120301	28.4250726	Construction	Decpartment of Human
, ,	Asset	maynoid 5	Trimou ricesing persispinants	201120001	2011200720		Settlement
76	New or Replaced Infrastructure	Esselen Park - Witfontein (Mega -	Mixed Housing Developments	-26.01775	28.2574132	Design	Decpartment of Human
	Asset	Tembisa Triangle)					Settlement
77	New or Replaced Infrastructure	Leeuwpoort (Mega Project)	Mixed Housing Developments			Design	Decpartment of Human
	Asset						Settlement
78	New or Replaced Infrastructure	Clayville Ext. 71 (Mega - Tembisa	Mixed Housing Developments	-25.9562151	28.215649	Design	Decpartment of Human
	Asset	Triangle)					Settlement
79	New or Replaced Infrastructure	Olifaansfontein 410JR (Clayville	Mixed Housing Developments	-25.951311	28.240207	Design	Decpartment of Human
	Asset	x45)					Settlement
80	New or Replaced Infrastructure	Dukathole/Robertstrachen	Mixed Housing Developments	-26.22487	28.190333	Design	Decpartment of Human
	Asset						Settlement
81	New or Replaced Infrastructure	Goodhope	Mixed Housing Developments			Design	Decpartment of Human
	Asset						Settlement
82	New or Replaced Infrastructure	Germiston Rental including	Mixed Housing Developments	-26.2258734	28.1707794	Design	Decpartment of Human
	Asset	Pirrowville					Settlement
83	New or Replaced Infrastructure	Balmoral Ext. 4 & 5 (Mega -	Mixed Housing Developments	-26.238402	28.158518	Design	Decpartment of Human
	Asset	Germiston)	_ , , ,				Settlement
84	New or Replaced Infrastructure	Delville ext 9 Erf948	Bulk Infrastructure	-26.228379	28.1780919	Design	Decpartment of Human
	Asset						Settlement

Total	Project Start	Projected Completion date	Development	Funding Source	Programme	2015/16 Fi	nancial Year
Project Cost	date		Corridor			Main	Adjusted
						Appropriation	Appropriation
-	01 April 2014	Wednesday, March 31, 21	Eastern	Human Settlement Development Grant	Housing Development	3,200	5,163
26,956	01 April 2013	Tuesday, March 31, 20	Eastern	Human Settlement Development Grant	Housing Development	-	-
	01 April 2016	Tuesday, March 31, 20	Eastern	Human Settlement Development Grant	Housing Development	-	-
-	01 April 2013	Wednesday, March 31, 21	Eastern	Human Settlement Development Grant	Housing Development	7,000	2,000
64,633	01 April 2015	Wednesday, March 31, 21	Eastern	Human Settlement Development Grant	Housing Development	5,000	-
126,180	01 April 2015	Friday, March 31, 17	Eastern	Human Settlement Development Grant	Housing Development	12,972	-
345,846			Eastern	Human Settlement Development	Housing Development	6,901	7,807
57,269	01 April 2015	Wednesday, March 31, 21	Eastern	Grant Human Settlement Development	Housing Development	-	-
56,194	01 April 2015	Wednesday, March 31, 21	Eastern	Grant Human Settlement Development	Housing Development	38,570	56,853
-	01 April 2013	Tuesday, March 31, 20	Eastern	Grant Human Settlement Development	Housing Development	11,500	5,078
-	01 April 2013	Tuesday, March 31, 15	Eastern	Grant Human Settlement Development	Housing Development		
-			Eastern	Grant Human Settlement Development	Housing Development		1,825
92,398			Eastern	Grant Human Settlement Development	Housing Development	-	-
204,161			Eastern	Grant Human Settlement Development	Housing Development		-
181,470			Eastern	Grant Human Settlement Development	Housing Development		-
33,976			Eastern	Grant Human Settlement Development	Housing Development		1,203
-			Eastern	Grant Human Settlement Development Grant	Housing Development	-	-
121,740	12 June 2008	Friday, March 31, 17	Eastern	Human Settlement Development Grant	Housing Development	-	-
577	22 November 2003	Friday, March 31, 17	Eastern	Human Settlement Development Grant	Housing Development	-	1,165
-	2003		Eastern	Human Settlement Development Grant	Housing Development	-	-
125,898	01 April 2016	Wednesday, March 31, 21	Eastern	Human Settlement Development Grant	Housing Development	-	-
1,192	01 April 2016	Wednesday, March 31, 21	Eastern	Human Settlement Development	Housing Development	-	-
16,800	09 September	Wednesday, March 31, 21	Eastern	Grant Human Settlement Development	Housing Development	-	-
	2003 09 September 2008	Wednesday, March 31, 21	Eastern	Grant Human Settlement Development	Housing Development		-
748,975	01 April 2017	Wednesday, March 31, 21	Eastern	Grant Human Settlement Development Grant	Housing Development		-
162,218	01 April 2016	Wednesday, March 31, 21	Eastern	Grant Human Settlement Development Grant	Housing Development		-
38,466	01 April 2016	Wednesday, March 31, 21	Eastern	Grant Human Settlement Development	Housing Development		-
206,556	01 April 2016	Wednesday, March 31, 21	Eastern	Grant Human Settlement Development	Housing Development		-
144,103	01 April 2015	Wednesday, March 31, 21	Eastern	Grant Human Settlement Development Grant	Housing Development	12,227	-

No.	Project Classification	Project name	Project description/ type of structure	GIS Co- ordinates	GS Co- ordinates	Project status	Implementing Department / Agent
				(Latitude)	(Longitude)		
85	New or Replaced Infrastructure Asset	Germiston South Erf 808	Bulk Infrastructure	-26.2258734	28.1707794	Design	Decpartment of Human Settlement
86	New or Replaced Infrastructure Asset	Johandeo Phase II (Golden Highway Mega)	Top Structure Construction	-26.5988613	27.8091614	Design	Decpartment of Human Settlement
87	New or Replaced Infrastructure Asset	Obed Mthombeni Nkosi Phase I (Mose) (Ratanda Precinct Mega)	Servicing of stands, Construction of Houses	-26.5534557	28.319894	Construction	Decpartment of Human Settlement
88	New or Replaced Infrastructure Asset	Savannah City (Vaal Triangle Mega)	Construction of Top Structures	-26.712158	27.824037	Construction	Decpartment of Human
89	New or Replaced Infrastructure Asset	Tshepiso North Ext. 4 (Vereeniging Mega)	Construction of Top Structures	-26.6714306	27.8692376	Construction	Decpartment of Human
90	New or Replaced Infrastructure Asset	Tshephong Proper, Phase 3 (Tshepong Ext.1)	Construction of Houses			Design	Decpartment of Human Settlement
91	New or Replaced Infrastructure Asset	Unitas Park Ext.3 (1367 stands)	Bulk Infrastructure	-26.6391932	27.9000006	Identification	Decpartment of Human
92	New or Replaced Infrastructure	Bophelong Chris Hani (LA)	Servicing of Stands	-26.6933767	27.7783831	Design	Decpartment of Human Settlement
93	Asset New or Replaced Infrastructure	Bophelong Chris Hani (LA)	Servicing of Stands	-26.6933767	27.7783831	Design	Decpartment of Human
94	Asset New or Replaced Infrastructure Asset	Cyferpan	Sites Services			Design	Settlement Decpartment of Human Settlement
95	New or Replaced Infrastructure Asset	Evaton & Kanana (Not part of the Mega)	Construction of Top Structures	-26.4052074	27.9021978	Construction	Decpartment of Human Settlement
96	New or Replaced Infrastructure Asset	Evaton West	Sites Services	-26.4052074	27.9021978	Pre-Feasibility	Decpartment of Human Settlement
97	New or Replaced Infrastructure Asset	Golden Gardens(Rietkuil) (5000) (Golden Highway Mega)	Sites Services, Mixed Housing Development	-26.614083	27.813316	Construction	Decpartment of Human Settlement
98	New or Replaced Infrastructure Asset	Golden Gardens(Rietkuil) (5000) (Golden Highway Mega)	Mixed Housing Development, Construction of Top Structures	-26.614083	27.813316	Construction	Decpartment of Human Settlement
99	New or Replaced Infrastructure Asset	Houtkop (1800)	Servicing of Stands	-26.5977509	27.8912117	Design	Decpartment of Human Settlement
100	New or Replaced Infrastructure Asset	Houtkop (1800)	Servicing of stands, Construction of Houses	-26.5977509	27.8912117	Design	Decpartment of Human Settlement
101	New or Replaced Infrastructure Asset	Houtkop- Farm Portion 55 (594 IQ) (2500)	Site Services	-26.5977509	27.8912117	Design	Decpartment of Human Settlement
101	New or Replaced Infrastructure Asset	Impumelelo Ext. 3 (2000)	Site Services			Pre-Feasibility	Decpartment of Human Settlement
102	New or Replaced Infrastructure Asset	Impumelelo Ext. 3 (2000)	Servicing of stands, Construction of Houses			Pre-Feasibility	Decpartment of Human Settlement
103	New or Replaced Infrastructure Asset	Impumelelo Extension 2	Site Services			Construction	Decpartment of Human Settlement
104	New or Replaced Infrastructure Asset	Johandeo Phase II (Golden Highway Mega)	Servicing of Stands	-26.5988613	27.8091614	Design	Decpartment of Human Settlement
105	New or Replaced Infrastructure Asset	Johandeo Phase II	Construction of Houses	-26.5988613	27.8091614	Design	Decpartment of Human Settlement
106	New or Replaced Infrastructure Asset	Kaalplaats (Barrage)	Servicing of Stands			Pre-Feasibility	Decpartment of Human Settlement
107	New or Replaced Infrastructure Asset	Kaalplaats (Barrage)	Servicing of Stands			Pre-Feasibility	Decpartment of Human Settlement
108	New or Replaced Infrastructure Asset	Lakeside Ext. 4	Construction of Top Structures	-26.5077516	27.8750976	Construction	Decpartment of Human Settlement
109	New or Replaced Infrastructure Asset	Lakeside Proper	Construction of Units	-26.5077516	27.8750976	Construction	Decpartment of Human Settlement
110	New or Replaced Infrastructure Asset	Leeuwkuil (5000) (Evaton Mega)	Servicing of Stands	-26.675212	27.9087891	Design	Decpartment of Human Settlement
111	New or Replaced Infrastructure Asset	Leeuwkuil (5000)	Site Services	-26.675212	27.9087891	Design	Decpartment of Human Settlement
112	New or Replaced Infrastructure Asset	Leeuwkuil (5000)	Construction of Houses	-26.675212	27.9087891	Construction	Decpartment of Human Settlement

Total	Project Start	Projected Completion date	Development	Funding Source	Programme		nancial Year	
Project Cost	date		Corridor			Main	Adjusted	
101,697	01 April 2015	Wednesday, March 31, 21	Eastern	Human Settlement Development	Housing Development	Appropriation 16,852	Appropriation	
101,077	017pm 2013	Troundsday, March 61, 21	Lusioni	Grant	Trocoming Dovolopmoni	10,032		
161,183	01 April 2014	Saturday, March 31, 18	Southern	Human Settlement Development Grant	Housing Development	-	-	
224,674	01 April 2014	Saturday, March 31, 18	Southern	Human Settlement Development Grant	Housing Development		21,305	
135,517	01 April 2014	Saturday, March 31, 18	Southern	Human Settlement Development Grant	Housing Development	25,518	25,518	
-	22 December 1997	Tuesday, March 31, 15	Southern	Human Settlement Development Grant	Housing Development	-	-	
238,261	01 April 2014	Tuesday, March 31, 15	Southern	Human Settlement Development Grant	Housing Development	-	-	
196,959	01 April 2014	Saturday, March 31, 18	Southern	Human Settlement Development Grant	Housing Development		-	
1,647	01 April 2014	Saturday, March 31, 18	Southern	Human Settlement Development Grant	Housing Development		-	
832	01 April 2014	Saturday, March 31, 18	Southern	Human Settlement Development	Housing Development	1,000	1,000	
33,565	01 April 2014	Saturday, March 31, 18	Southern	Grant Human Settlement Development	Housing Development	1,000	1,000	
136,899	01 April 2014	Saturday, March 31, 18	Southern	Grant Human Settlement Development	Housing Development	2,901	2,901	
-	01 April 2014	Saturday, March 31, 18	Southern	Grant Human Settlement Development	Housing Development		-	
26,091	14 October 2008	Tuesday, March 31, 15	Southern	Grant Human Settlement Development	Housing Development	10,688	33,139	
74,654	01 April 2014	Saturday, March 31, 18	Southern	Grant Human Settlement Development	Housing Development	48,957	72,431	
4,938	01 April 2014	Saturday, March 31, 18	Southern	Grant Human Settlement Development Grant	Housing Development	1,500	1,500	
43,364	01 April 2014	Saturday, March 31, 18	Southern	Human Settlement Development Grant	Housing Development	-	-	
5,133	01 April 2014	Saturday, March 31, 18	Southern	Human Settlement Development Grant	Housing Development	-	-	
-	01 April 2014	Saturday, March 31, 18	Southern	Human Settlement Development Grant	Housing Development	1,550	5,050	
-	01 April 2014	Saturday, March 31, 18	Southern	Human Settlement Development Grant	Housing Development		-	
-	01 April 2014	Saturday, March 31, 18	Southern	Human Settlement Development Grant	Housing Development	-	500	
-	09 September 2003	Tuesday, March 31, 15	Southern	Human Settlement Development Grant	Housing Development	6,000	-	
-	01 April 2014	Saturday, March 31, 18	Southern	Human Settlement Development Grant	Housing Development		-	
-	10 December	Thursday, March 31, 16	Southern	Human Settlement Development Grant	Housing Development	1,500	1,500	
-	01 April 2014	Saturday, March 31, 18	Southern	Human Settlement Development Grant	Housing Development	-	-	
-	01 April 2014	Saturday, March 31, 18	Southern	Human Settlement Development	Housing Development	4,400	4,400	
-	01 April 2014	Saturday, March 31, 18	Southern	Grant Human Settlement Development Grant	Housing Development	500	500	
-	01 April 2014	Tuesday, March 31, 15	Southern	Grant Human Settlement Development	Housing Development	1,500	1,500	
-	31 March 2003	Tuesday, March 31, 15	Southern	Grant Human Settlement Development	Housing Development		-	
-	01 April 2014	Saturday, March 31, 18	Southern	Grant Human Settlement Development Grant	Housing Development		_	

No.	Project Classification	Project name	Project description/ type	GIS Co-	GS Co-	Project	Implementing
			of structure	ordinates (Latitude)	ordinates (Longitude)	status	Department / Agent
113	New or Replaced Infrastructure Asset	New Village (Project 56)	Servicing of Stands			Construction	Decpartment of Human Settlement
114	New or Replaced Infrastructure Asset	New Village (Project 56)	Construction of Top Structures			Construction	Decpartment of Human Settlement
115	New or Replaced Infrastructure Asset	Obed Mthombeni Nkosi Phase I (Mose)	Construction of Houses	-26.5534557	28.319894	Construction	Decpartment of Human Settlement
116	New or Replaced Infrastructure Asset	Obed Mthombeni Nkosi Phase I (Mose) (Ratanda Precinct Mega)	Servicing of Stands	-26.5534557	28.319894	Construction	Decpartment of Human Settlement
117	New or Replaced Infrastructure Asset	Palm Springs	ulk Infrastructure, Servicing of 26.5279369 27.8986652 Feasibility rands		Feasibility	Decpartment of Human Settlement	
118	New or Replaced Infrastructure Asset	Quaggasfontein(2500)	Servicing of Stands			Design	Decpartment of Human Settlement
119	New or Replaced Infrastructure Asset	Quaggasfontein-Farm Portion 4(Kawa-Masiza Node) (16000)	Servicing of Stands			Design	Decpartment of Human Settlement
120	New or Replaced Infrastructure Asset	Quaggasfontein-Rem Farm Portion 548IQ(Rethabong) (3500)	Servicing of Stands			Design	Decpartment of Human Settlement
121	New or Replaced Infrastructure Asset	Ratanda Ext. 1,3,5,6,7&8	Servicing of Stands	-26.5534557	28.319894	Feasibility	Decpartment of Human Settlement
122	New or Replaced Infrastructure Asset	Ratanda Ext. 1,3,5,6,7&8	Servicing of Stands	-26.5534557	28.319894	Feasibility	Decpartment of Human Settlement
123	New or Replaced Infrastructure Asset	Ratanda Ext. 1,3,5,6,7&8	Bulk Infrastructure, Servicing of Stands	-26.5534557	28.319894	Feasibility	Decpartment of Human Settlement
124	New or Replaced Infrastructure Asset	Ratanda Ext. 1,3,5,6,7&8	Bulk Infrastructure, Servicing of Stands	-26.5534557	28.319894	Feasibility	Decpartment of Human Settlement
125	New or Replaced Infrastructure Asset	Rust ter Vaal (3500)	Servicing of Stands			Design	Decpartment of Human Settlement
126	New or Replaced Infrastructure Asset	Rust ter Vaal (3500)	Bulk Infrastructure			Design	Decpartment of Human Settlement
127	New or Replaced Infrastructure Asset	Savannah City (Vaal Triangle Mega)	Servicing of Stands	-26.712158	27.824037	Design	Decpartment of Human Settlement
128	New or Replaced Infrastructure Asset	Sebokeng Ext. 20	Servicing of stands, Construction of Houses	-26.5768466	27.8428651	Construction	Decpartment of Human Settlement
129	New or Replaced Infrastructure Asset	Sebokeng Ext. 24 (354)	Construction of Houses	-26.5768466	27.8428651	Construction	Decpartment of Human Settlement
130	New or Replaced Infrastructure Asset	Sebokeng Ext. 28 (Boiketlong Mega)	Servicing of Stands, Mixed Housing Development	-26.5768466	27.8428651	Construction	Decpartment of Human Settlement
131	New or Replaced Infrastructure Asset	Sebokeng Ext. 28 (Boiketlong Mega)	Construction of Houses	-26.5768466	27.8428651	Construction	Decpartment of Human Settlement
132	New or Replaced Infrastructure Asset	Sedibeng Regional Planning (Emfuleni)	Servicing of Stands	-26.6833196	28.2058768	Feasibility	Decpartment of Human Settlement
133	New or Replaced Infrastructure Asset	Sedibeng Regional Planning (Midvaal and Lesedi)	Servicing of Stands	-26.6833196	28.2058768	Construction	Decpartment of Human Settlement
134	New or Replaced Infrastructure Asset	Sicelo Shiceka Ext. 5	Site Services			Feasibility	Decpartment of Human Settlement
135	New or Replaced Infrastructure Asset	Sicelo Shiceka Ext. 5	Bulk Infrastructure, Servicing of Stands			Construction	Decpartment of Human Settlement
136	New or Replaced Infrastructure Asset	Sonderwater (935)	Servicing of stands, Construction of Houses			Construction	Decpartment of Human Settlement
137	New or Replaced Infrastructure Asset	Sonderwater Phase 2 (480)	Site Services			Construction	Decpartment of Human Settlement
138	New or Replaced Infrastructure Asset	Sonderwater Phase 2 (480)	Construction of Houses			Construction	Decpartment of Human Settlement
139	New or Replaced Infrastructure Asset	Tshephong Proper, Phase 3 (Tshepong Ext.1)	Servicing of Stands			Design	Decpartment of Human Settlement
140	New or Replaced Infrastructure Asset	Tshephong Proper, Phase 3 (Tshepong Ext. 1)	Construction of Houses			Construction	Decpartment of Human Settlement

Total	Project Start	Projected Completion date	Development	Funding Source	Programme		nancial Year
Project Cost	date		Corridor			Main Appropriation	Adjusted Appropriation
-	22 December	Thursday, March 31, 16	Southern	Human Settlement Development Grant	Housing Development	6,584	6,584
-	01 April 2014	Saturday, March 31, 18	Southern	Human Settlement Development Grant	Housing Development	18,962	18,047
-	24 November 2004	Tuesday, March 31, 15	Southern	Human Settlement Development Grant	Housing Development	-	-
-	01 April 2014	Saturday, March 31, 18	Southern	Human Settlement Development Grant	Housing Development	71,555	21,813
-	01 April 2014	Saturday, March 31, 18	Southern	Human Settlement Development	Housing Development	2,500	2,500
-	26 July 2004	Tuesday, March 31, 15	Southern	Human Settlement Development Grant	Housing Development		-
-	09 September 2003	Thursday, March 31, 16	Southern	Human Settlement Development Grant	Housing Development		-
-	01 April 2014	Saturday, March 31, 18	Southern	Human Settlement Development Grant	Housing Development	-	-
-	27 October 2004	Monday, March 31, 14	Southern	Human Settlement Development Grant	Housing Development		28,009
-	01 April 2014	Saturday, March 31, 18	Southern	Human Settlement Development Grant	Housing Development	-	-
-	01 April 2014	Saturday, March 31, 18	Southern	Human Settlement Development Grant	Housing Development	7,045	1,260
-	01 April 2014	Saturday, March 31, 18	Southern	Human Settlement Development Grant	Housing Development	-	1,541
-	31 March 2003	Tuesday, March 31, 15	Southern	Human Settlement Development Grant	Housing Development	6,000	6,000
-	01 April 2014	Saturday, March 31, 18	Southern	Human Settlement Development Grant	Housing Development	-	-
-	01 April 2014	Saturday, March 31, 18	Southern	Human Settlement Development Grant	Housing Development	183,326	231,990
-	01 June 1994	Tuesday, March 31, 15	Southern	Human Settlement Development Grant	Housing Development	3,864	3,864
-	31 March 2003	Tuesday, March 31, 15	Southern	Human Settlement Development Grant	Housing Development	27,580	604
-	01 April 2014	Saturday, March 31, 18	Southern	Human Settlement Development Grant	Housing Development	47,600	27,895
-	01 April 2014	Saturday, March 31, 18	Southern	Human Settlement Development Grant	Housing Development	28,580	38,669
-	22 December 1997	Thursday, March 31, 16	Southern	Human Settlement Development Grant	Housing Development		-
-	01 April 2014	Saturday, March 31, 18	Southern	Human Settlement Development Grant	Housing Development	-	-
-	01 April 2014	Saturday, March 31, 18	Southern	Human Settlement Development Grant	Housing Development		10,858
-	01 April 2014	Saturday, March 31, 18	Southern	Human Settlement Development Grant	Housing Development	26,513	7,343
-	27 October 2004	Tuesday, March 31, 15	Southern	Human Settlement Development Grant	Housing Development	38,869	38,869
-	01 April 2014	Saturday, March 31, 18	Southern	Human Settlement Development Grant	Housing Development	1,000	1,000
-	01 April 2014	Saturday, March 31, 18	Southern	Human Settlement Development Grant	Housing Development		-
-	01 April 2014	Tuesday, March 31, 15	Southern	Human Settlement Development Grant	Housing Development		-
-	01 April 2014	Saturday, March 31, 18	Southern	Human Settlement Development Grant	Housing Development		-

No.	Project Classification	Project name	Project description/ type	GIS Co-	GS Co-	Project	Implementing
	Troject diassintation	Trojeti namo	of structure	ordinates	ordinates	status	Department / Agent
				(Latitude)	(Longitude)		
140	New or Replaced Infrastructure	Tshepiso North Ext. 3	Road and Storm Water	-26.6714306	27.8692376	Construction	Decpartment of Human
	Asset	(Vereeniging Mega)					Settlement
141	New or Replaced Infrastructure	Tshepiso North Ext. 4	Servicing of Stands	-26.6714306	27.8692376	Construction	Decpartment of Human
	Asset						Settlement
142	New or Replaced Infrastructure	Tshepiso North Ext. 4	Construction of Top Structures			Construction	Decpartment of Human
	Asset						Settlement
143	New or Replaced Infrastructure	Westside Park	Site Services			Tender	Decpartment of Human
	Asset						Settlement
144	New or Replaced Infrastructure	Westside Park(1461)	Bulk Infrastructure			Tender	Decpartment of Human
	Asset						Settlement
145	New or Replaced Infrastructure	Kwa-Zenzele Phase 1 (Rural)	Site Services			Pre-Feasibility	Decpartment of Human
	Asset						Settlement
146	New or Replaced Infrastructure	Kwa-Zenzele Phase 2 (2500)	Servicing of stands, Construction			Pre-Feasibility	Decpartment of Human
	Asset	(Rural)	of Houses				Settlement
147	New or Replaced Infrastructure	Mamello (1000) (Rural)	Site Services	-26.579069	27.833527	Tender	Decpartment of Human
	Asset						Settlement
148	New or Replaced Infrastructure	Mamello (1000) (Rural) (Not	Servicing of Stands	-26.579069	27.833527	Feasibility	Decpartment of Human
	Asset	part of the Mega)					Settlement
149	New or Replaced Infrastructure	Tokolohong (Rural)	Site Services			Feasibility	Decpartment of Human
	Asset						Settlement
150	New or Replaced Infrastructure	Savannah City	FLISP	-26.712158	27.824037	Construction	Decpartment of Human
	Asset						Settlement
151	New or Replaced Infrastructure	Vereeniging Inner City	FLISP	-26.5969312	27.9014654	Construction	Decpartment of Human
	Asset						Settlement
152	New or Replaced Infrastructure	3 FI Fleurhof (FLISP)	FLISP	-26.021968	28.087682	Construction	Decpartment of Human
	Asset						Settlement
153	New or Replaced Infrastructure	3 FI Flisp Johannesburg Region	FLISP	-26.2041028	28.0473051	Construction	Decpartment of Human
	Asset	Secondary Market					Settlement
154	New or Replaced Infrastructure	3 Fl Botlhabela (FLISP) (NHFC	Construction of Houses			Construction	Decpartment of Human
	Asset	(H))					Settlement
155	New or Replaced Infrastructure	3 Fl Cosmo City (FLISP) (NHFC	Construction of Units	-26.0218177	27.9307584	Construction	Decpartment of Human
	Asset	(Codevco) (H))					Settlement
156	New or Replaced Infrastructure	3 FL Jabulani FLISP (NHFC	Construction of Houses	-26.2459192	27.857517	Construction	Decpartment of Human
1.57	Asset	(Calgro M3) (H))	DI . (F 440	Settlement
157	New or Replaced Infrastructure	Joburg Region Land parcels	Planning of sites			Feasibility	Decpartment of Human
1.50	Asset	procured(IHAHSD) (Various)	D. officer of Leave			Control	Settlement
158	New or Replaced Infrastructure	Jabulani CBD Parcel K FLISP	Rectification of houses			Construction	Decpartment of Human
150	Asset	(Calgro Turnkey) Development Planning Research	Diagning and Construction of			Construction	Settlement
159	New or Replaced Infrastructure	and Development Studies	Planning and Construction of Houses			Construction	Decpartment of Human Settlement
160	Asset	3 D Lenasia Ext. 13 FLISP		-26.3153468	27.8560518	Docian	
100	New or Replaced Infrastructure Asset	3 D TGURIN EXIT 19 LEISE	Planning of sites services	-20.3133400	27.0300310	Design	Decpartment of Human Settlement
161		3 D Doornkop - Phase 2	Diagning of sites consises	-26.2363219	27.8062304	Docian	
101	New or Replaced Infrastructure Asset	3 D DOOTTIKOP - FITUSE Z	Planning of sites services	-20.2303217	27.0002304	Design	Decpartment of Human Settlement
162		3 D Ennerdale South - Phase 3	Diagning of Houses	-26.4277321	27 0402274	Eogoibility	
102	New or Replaced Infrastructure Asset	2 D CHIHAIANA 200111 - LIIASA 2	Planning of Houses	-20.42//321	27.8692376	Feasibility	Decpartment of Human Settlement
163	New or Replaced Infrastructure	3 D Kya Sands	Planning and Contruction of	-26.0256649	27.9512607	Feasibility	Decpartment of Human
103	Asset	3 D Kyu Sulius	Houses	-20.0230047	27.7312007	reusibility	Settlement
164	New or Replaced Infrastructure	3 D Lenasia Ext. 11	Construction of Houses	-26.3330383	27.8571049	Construction	Decpartment of Human
104	Asset	U D LGIIUSIU LAI. I I	CONSTRUCTION OF HOUSES	20.000000	27.03/1047	CONSTRUCTION	Settlement
165	New or Replaced Infrastructure	3 D Naledi - Greenfields	Planning and Construction of	-26.237467	27.872981	Feasibility	Decpartment of Human
103	Asset	(Dobsonville Ext.9)	Services	20.23/40/	27.072/01	1 GUSIDIIIIY	Settlement
166	New or Replaced Infrastructure	3 D New Claremont	Construction of Houses			Construction	Decpartment of Human
100	Asset	O D NEW CIUICIIIOIII	CONSTRUCTION OF LIDES A			CONSTRUCTION	Settlement
167	New or Replaced Infrastructure	3 D President Park (COJ (H))	Planning and Contruction of	-26.0076276	28.153228	Construction	Decpartment of Human
10/	Asset	O D LIGOUGHI LUIK (COJ (II))	Houses	20.00/02/0	20.133220	CONSTRUCTION	Settlement
168	New or Replaced Infrastructure	3 D Slovo Park (Crosby)	Construction of Houses	-26.2161225	28.4915056	Construction	Decpartment of Human
100	Asset	O D SIGNO LAIK (CIOSDA)	CONSTRUCTION OF HOUSES	20.2101223	20.7/13030	CONSTRUCTION	Settlement
	LYNOI			1	1	1	Johnshie

Total	Project Start	Projected Completion date	Development	Funding Source	Programme	2015/16 Fi	nancial Year
Project Cost	date		Corridor			Main	Adjusted
						Appropriation	Appropriation
-	01 April 2014	Saturday, March 31, 18	Southern	Human Settlement Development Grant	Housing Development	20,935	31,300
-	16 September 2008	Tuesday, March 31, 15	Southern	Human Settlement Development Grant	Housing Development	-	1,000
-	01 April 2014	Saturday, March 31, 18	Southern	Human Settlement Development Grant	Housing Development	5,516	-
840	01 April 2014	Saturday, March 31, 18	Southern	Human Settlement Development Grant	Housing Development	-	
-	27 October 2004	Tuesday, March 31, 15	Southern	Human Settlement Development Grant	Housing Development	8,716	6,949
-	01 April 2014	Saturday, March 31, 18	Southern	Human Settlement Development	Housing Development	100	1,791
-	01 April 2014	Saturday, March 31, 18	Southern	Grant Human Settlement Development	Housing Development	500	2,140
31,783	01 April 2014	Saturday, March 31, 18	Southern	Grant Human Settlement Development	Housing Development		14,357
-	01 April 2014	Saturday, March 31, 18	Southern	Grant Human Settlement Development	Housing Development	19,190	4,968
7,244	01 April 2014	Saturday, March 31, 18	Southern	Grant Human Settlement Development	Housing Development	100	191
-	01 April 2014	Saturday, March 31, 18	Southern	Grant Equitable Share	Housing Development	102,900	102,900
-	01 January	Friday, March 31, 17	Southern	Equitable Share	Housing Development	6,615	6,615
-	2005 01 February	Tuesday, March 31, 15	Central	Human Settlement Development	Housing Development	10,120	3,756
	2013 16 August	Friday, March 31, 17	Central	Grant Human Settlement Development	Housing Development		100
	2011 01 December 2012	Sunday, November 30, 14	Central	Grant Human Settlement Development	Housing Development	2,093	-
-	01 April 2015	Thursday, March 31, 16	Central	Grant Human Settlement Development	Housing Development		-
-	01 February 2013	Friday, March 31, 17	Central	Grant Human Settlement Development Grant	Housing Development	2,024	-
16,446	14 October 2008	Friday, March 31, 17	Central	Human Settlement Development Grant	Housing Development	-	-
86	01 April 2014	Tuesday, March 31, 20	Central	Human Settlement Development	Housing Development	400	-
170	01 April 2004	Thursday, March 13, 14	Central	Grant Human Settlement Development	Housing Development	-	-
43,270	28 November 2013	Thursday, March 31, 16	Central	Grant Human Settlement Development	Housing Development	-	-
1,387	05 November	Monday, March 31, 14	Central	Grant Human Settlement Development	Housing Development	27,518	22,505
	2003 01 April 2014	Saturday, March 31, 18	Central	Grant Human Settlement Development	Housing Development		-
41,418	16 September	Tuesday, March 31, 15	Central	Grant Human Settlement Development	Housing Development		-
3,397	2004 02 February	Thursday, March 31, 16	Central	Grant Human Settlement Development	Housing Development		-
	2005 31 March 2003	Tuesday, March 31, 15	Central	Grant Human Settlement Development	Housing Development	1,000	1,000
38,656	01 December	Tuesday, March 31, 15	Central	Grant Human Settlement Development	Housing Development	14,719	1,664
105,680	1998 17 February	Monday, March 31, 14	Central	Grant Human Settlement Development	Housing Development	-	-
9,285	2009 19 December 2002	Tuesday, March 31, 15	Central	Grant Human Settlement Development	Housing Development	8,654	18,525

	D:	D	D	CIC.C	CC C-	D	II
No.	Project Classification	Project name	Project description/ type of structure	GIS Co- ordinates (Latitude)	GS Co- ordinates (Longitude)	Project status	Implementing Department / Agent
169	New or Replaced Infrastructure	3 S Bramfischerville	Installation of sites services,water	-26.202977	27.856301	Feasibility	Decpartment of Human
	Asset		and sewer and Construction of houses and stands				Settlement
170	New or Replaced Infrastructure Asset	3 D Drieziek Ext. 1	Construction of Houses	-25.939615	28.013837	Construction	Decpartment of Human Settlement
171	New or Replaced Infrastructure Asset	3 D Drieziek Ext.3	Construction of Houses	-25.939615	28.013837	Construction	Decpartment of Human Settlement
172	New or Replaced Infrastructure Asset	3 D Drieziek Ext.4	Planning of sites services, Construction of houses and stands	-25.939615	28.013837	Design	Decpartment of Human Settlement
173	New or Replaced Infrastructure Asset	3 D Elias Motsoaledi	Planning of Houses(layout),Construction of houses	-26.2347299	27.8771663	Construction	Decpartment of Human Settlement
174	New or Replaced Infrastructure	3 D Finetown East Phase 2	Planning of Houses	-26.4164674	27.8648424	Feasibility	Decpartment of Human Settlement
175	New or Replaced Infrastructure Asset	3 D Holomisa	Planning and Construction of Houses	-26.2485377	27.8540323	Construction	Decpartment of Human Settlement
176	New or Replaced Infrastructure Asset	3 D Hospital Hill	Planning of Houses	-26.320739	27.823851	Construction	Decpartment of Human Settlement
177	New or Replaced Infrastructure Asset	3 D Kaalfontein Ext.22 (Miriting) - Phase 2	Planning of Houses	-26.035772	28.254272	Feasibility	Decpartment of Human Settlement
178	New or Replaced Infrastructure	3 D Lawley Ext.3 & 4	Planning of Houses	-26.39123	27.81719	Feasibility	Decpartment of Human Settlement
179	New or Replaced Infrastructure	3 D Lawley Station	Planning of sites services	-26.3804479	27.8106269	Feasibility	Decpartment of Human Settlement
179	New or Replaced Infrastructure	3 D Lenasia Ext. 13	Planning of Houses	-26.3153468	27.8560518	Design	Decpartment of Human
180	New or Replaced Infrastructure Asset	3 D Lenasia Ext. 4	Planning and Construction of Houses	-26.3292313	27.8318755	Construction	Decpartment of Human Settlement
181	New or Replaced Infrastructure Asset	3 D Lenasia South Ext 4	Planning and Construction of Houses	-26.3292313	27.8318755	Construction	Decpartment of Human Settlement
182	New or Replaced Infrastructure Asset	3 D Nomzamo	Construction of Houses			Construction	Decpartment of Human Settlement
183	New or Replaced Infrastructure Asset	3 D Orange Farm Ext. 3	Planning of Houses	-26.48848	27.86822	Feasibility	Decpartment of Human Settlement
184	New or Replaced Infrastructure Asset	3 D Orange Farm Ext. 4	Planning of sites services	-26.48848	27.86822	Feasibility	Decpartment of Human Settlement
185	New or Replaced Infrastructure Asset	3 D Orange Farm Ext. 9 (COJ	Planning, Construction services on units and stands	-26.48893	27.86903	Feasibility	Decpartment of Human Settlement
186	New or Replaced Infrastructure Asset	3 D Orange Farm Stretford (th)	Planning and Contruction of Houses	-26.474015	27.847973	Feasibility	Decpartment of Human Settlement
187	New or Replaced Infrastructure Asset	3 D Princess Plot - Phase 1	Planning and Contruction of Houses			Feasibility	Decpartment of Human Settlement
188	New or Replaced Infrastructure Asset	3 D Princess Plot - Phase 3	Planning and Contruction of Houses			Feasibility	Decpartment of Human Settlement
189	New or Replaced Infrastructure Asset	3 D Stretford Ext. 2	Planning and Contruction of Houses	-26.474015	27.847973	Feasibility	Decpartment of Human Settlement
190	New or Replaced Infrastructure Asset	3 D Stretford Ext. 3	Construction of Houses	-26.474015	27.847973	Construction	Decpartment of Human Settlement
191	New or Replaced Infrastructure Asset	3 D Stretford Ext. 4	Planning and Contruction of Houses	-26.474015	27.847973	Feasibility	Decpartment of Human Settlement
192	New or Replaced Infrastructure Asset	3 D Stretford Ext. 6	Construction of Houses	-26.474015	27.847973	Construction	Decpartment of Human Settlement
193	New or Replaced Infrastructure Asset	3 D Stretford Ext. 9	Construction of Houses	-26.474015	27.847973	Construction	Decpartment of Human Settlement
194	New or Replaced Infrastructure Asset	3 D Tshepisong West Ext.1 & 2	Construction of Houses	-26.0963217	27.8076959	Construction	Decpartment of Human Settlement
195	New or Replaced Infrastructure Asset	3 D Vlakfontein Ext.1, 2 & 3	Construction of Houses	26.3734882	27.8921488	Construction	Decpartment of Human Settlement

Total	Project Start	Projected Completion date	Development	Funding Source	Programme	2015/16 Fi	nancial Year
Project Cost	date		Corridor			Main	Adjusted
122,032	06 February	Monday, March 31, 14	Central	Human Settlement Development	Housing Development	Appropriation	Appropriation
122,002	2007	Moliday, Marci 31, 14	Centrul	Grant	Housing Development		
-	31 March 2003	Monday, March 31, 14	Central	Human Settlement Development Grant	Housing Development	18,052	13,593
28,469	23 November 2001	Monday, March 31, 14	Central	Human Settlement Development Grant	Housing Development	6,379	11,221
94,998	24 June 2004	Monday, March 31, 14	Central	Human Settlement Development Grant	Housing Development	17,512	15,544
-	31 March 2001	Tuesday, March 31, 15	Central	Human Settlement Development Grant	Housing Development	9,569	8,757
-	10 October 2004	Monday, March 31, 14	Central	Human Settlement Development Grant	Housing Development	2,552	2,060
-	31 March 2003	Monday, March 31, 14	Central	Human Settlement Development Grant	Housing Development	4,208	1,700
-	21 March 2003	Monday, March 31, 14	Central	Human Settlement Development Grant	Housing Development	6,618	2,280
-	15 February 2008	Friday, March 31, 17	Central	Human Settlement Development Grant	Housing Development	2,000	-
-	15 September 2004	Monday, March 31, 14	Central	Human Settlement Development Grant	Housing Development	28,118	46,379
-	01 September 2012	Friday, March 31, 17	Central	Human Settlement Development Grant	Housing Development	1,600	3,100
-	15 May 2004	Monday, March 31, 14	Central	Human Settlement Development Grant	Housing Development	500	300
-	07 December 1999	Monday, March 31, 14	Central	Human Settlement Development Grant	Housing Development		-
-	02 February 2005	Monday, March 31, 14	Central	Human Settlement Development Grant	Housing Development	500	500
-	18 November 2011	Monday, March 31, 14	Central	Human Settlement Development Grant	Housing Development	3,600	4,800
-	07 August 2003	Monday, March 31, 14	Central	Human Settlement Development Grant	Housing Development	1,376	1,296
-	03 April 2003	Monday, March 31, 14	Central	Human Settlement Development Grant	Housing Development	1,376	-
-	23 November 2001	Monday, March 31, 14	Central	Human Settlement Development Grant	Housing Development	2,219	2,060
-	08 August 2008	Monday, March 31, 14	Central	Human Settlement Development Grant	Housing Development	-	-
-	01 March 2003	Tuesday, March 31, 15	Central	Human Settlement Development Grant	Housing Development	1,900	1,900
-	23 October 2012	Tuesday, March 31, 15	Central	Human Settlement Development Grant	Housing Development	8,350	10,958
-	02 June 2005	Monday, March 31, 14	Central	Human Settlement Development Grant	Housing Development	2,752	2,593
-	03 April 2005	Monday, March 31, 14	Central	Human Settlement Development Grant	Housing Development	2,752	2,593
-	12 April 2011	Monday, March 31, 14	Central	Human Settlement Development Grant	Housing Development	2,676	1,950
-	09 February 2005	Monday, March 31, 14	Central	Human Settlement Development Grant	Housing Development	6,904	7,078
-	20 August 2012	Monday, March 31, 14	Central	Human Settlement Development Grant	Housing Development	2,219	2,060
-	26 January 2004	Tuesday, March 31, 15	Central	Human Settlement Development Grant	Housing Development	1,255	1,239
-	15 September 1999	Monday, March 31, 14	Central	Human Settlement Development Grant	Housing Development	2,218	2,060

					_		
No.	Project Classification	Project name	Project description/ type of structure	GIS Co- ordinates (Latitude)	GS Co- ordinates (Longitude)	Project status	Implementing Department / Agent
196	New or Replaced Infrastructure Asset	3 D Weilersfarm	Construction of Houses	-26.4052074	27.9021978	Construction	Decpartment of Human
197	New or Replaced Infrastructure Asset	3 D Weilersfarm (kanana Park Ext.2)	Construction of Houses	-26.4052074	27.9021978	Construction	Decpartment of Human Settlement
198	New or Replaced Infrastructure Asset	3 MEC Golden Triangle MEC Priority - Phase 1	Construction of Houses			Construction	Decpartment of Human
199	New or Replaced Infrastructure Asset	3 MEC Golden Triangle MEC Priority - Phase 2 & 3	Planning of Houses			Feasibility	Decpartment of Human Settlement
200	New or Replaced Infrastructure Asset	3 MEC Golden Triangle MEC Priority - Phase 4 & 5	Planning and Contruction of Houses			Construction	Decpartment of Human
201	New or Replaced Infrastructure Asset	3 MEC Vlakfontein Focus Area (West)	Planning of Houses	-26.3806833	27.8868171	Identification	Decpartment of Human Settlement
202	New or Replaced Infrastructure Asset	Ekuphumleni (Blackhead PRT (PF))	Construction of Houses			Construction	Decpartment of Human Settlement
203	New or Replaced Infrastructure Asset	3 D Diepsloot West (ABT) (Black Royalty	Construction of Houses	-25.92833	28.024321	Construction	Decpartment of Human Settlement
204	New or Replaced Infrastructure Asset	3 D Ivory Park (New Infill)	Construction of Houses	-25.99566	28.1971031	Construction	Decpartment of Human Settlement
205	New or Replaced Infrastructure Asset	3 D Ivory Park 77/78/79 (COJ (H))	Construction of Houses	-25.99566	28.1971031	Construction	Decpartment of Human Settlement
206	New or Replaced Infrastructure Asset	3 D Kaalfontein Ext.22 (Miriting) - Phase 1 (Tebcon Developers (H))	Construction of Houses	-26.035772	28.254272	Construction	Decpartment of Human Settlement
207	New or Replaced Infrastructure Asset	3 D Rabie Ridge Ext.4 & 5 (COJ (H))	Construction of Houses	-26.0222605	28.1737044	Construction	Decpartment of Human Settlement
208	New or Replaced Infrastructure Asset	3 D Rabie Ridge Portions (COJ (H))	Construction of Houses	-26.0222605	28.1737044	Construction	Decpartment of Human Settlement
209	New or Replaced Infrastructure Asset	Commercia Ext 34 (COJ (H))	Construction of Houses, Stands and Units			Construction	Decpartment of Human Settlement
210	New or Replaced Infrastructure Asset	Ennerdale South (Mountain View)-Phase 2	Planning of sites	-26.4101352	27.8370041	Feasibility	Decpartment of Human Settlement
211	New or Replaced Infrastructure Asset	3 D Zandspruit	Construction of Houses, Stands and Units	-26.0101842	27.9410098	Construction	Decpartment of Human Settlement
212	New or Replaced Infrastructure Asset	Goudrand Ext.4 DRD	Construction of houses	-26.124315	27.897563	Construction	Decpartment of Human Settlement
213	New or Replaced Infrastructure Asset	Wenela 65	Plannign of houses			Construction	Decpartment of Human Settlement
214	New or Replaced Infrastructure Asset	Witpoortjie Housing Mixed Development	Construction of Houses			Construction	Decpartment of Human Settlement
215	New or Replaced Infrastructure Asset	3 D Drieziek Ext.5 - Phase 1	Construction of Houses and Units	-25.939615	28.013837	Construction	Decpartment of Human Settlement
216	New or Replaced Infrastructure Asset	3 D Eldorado Park Ext.5 - Phase 1	Construction of Houses	-26.289587	27.911616	Construction	Decpartment of Human Settlement
217	New or Replaced Infrastructure Asset	3 D Finetown Proper (COJ (H))	Rectification of walls due to soil erosion	-26.4164674	27.8648424	Construction	Decpartment of Human Settlement
218	New or Replaced Infrastructure Asset	3 D Klipspruit Ext.6 (COJ (H))	Planning and Consruction of houses	-26.2565333	27.9102538	Construction	Decpartment of Human Settlement
218	New or Replaced Infrastructure Asset	3 D Matholesville (COJ (H)	Construction of Houses	-26.169962	27.8479934	Construction	Decpartment of Human Settlement
219	New or Replaced Infrastructure Asset	3 D Orange Farm Ext.7	Construction of Houses	-26.48893	27.86903	Construction	Decpartment of Human Settlement
220	New or Replaced Infrastructure Asset	3 D Orange Farm Ext.8 - A	Planning of Houses	-26.48893	27.86903	Feasibility	Decpartment of Human Settlement
221	New or Replaced Infrastructure Asset	3 D Orange Farm Ext.1 & 2	Construction of Houses	-26.48893	27.86903	Construction	Decpartment of Human Settlement
222	New or Replaced Infrastructure Asset	3 D Poortjie (COJ (H)) - Phase 1	Planning of Houses	-26.2041028	28.0473051	Design	Decpartment of Human Settlement
223	New or Replaced Infrastructure Asset	3 D Skoonplaas Village (COJ (H)	Planning of Houses	-26.2707593	28.1122679	Feasibility	Decpartment of Human Settlement

Total	Project Start	Projected Completion date	Development	Funding Source	Programme		nancial Year
Project Cost	date		Corridor			Main Appropriation	Adjusted Appropriation
377,537	26 July 1999	Friday, March 31, 17	Central	Human Settlement Development	Housing Development	2,219	13,898
·				Grant			
-	15 April 2013	Monday, March 31, 14	Central	Human Settlement Development Grant	Housing Development	2,552	-
-	25 October 2002	Tuesday, March 31, 15	Central	Human Settlement Development Grant	Housing Development	4,466	4,635
-	16 February 2004	Tuesday, March 31, 15	Central	Human Settlement Development Grant	Housing Development	6,379	5,665
55,811	01 December	Tuesday, March 31, 15	Central	Human Settlement Development Grant	Housing Development	6,379	5,665
-	10 November 2003	Monday, March 31, 14	Central	Human Settlement Development Grant	Housing Development	2,219	2,060
	01 December 1998	Friday, March 31, 17	Central	Human Settlement Development Grant	Housing Development	-	
-	15 July 2009	Sunday, March 31, 13	Central	Human Settlement Development	Housing Development	9,455	9,455
-	08 April 2005	Tuesday, March 31, 15	Central	Grant Human Settlement Development	Housing Development	2,500	4,231
-	01 July 2010	Friday, March 31, 17	Central	Grant Human Settlement Development	Housing Development	3,190	3,991
-	06 January	Monday, March 31, 14	Central	Grant Human Settlement Development	Housing Development	382	1,000
	2008			Grant			
-	27 October 2000	Friday, March 31, 17	Central	Human Settlement Development Grant	Housing Development	3,190	-
29,507	11 June 2011	Monday, March 31, 14	Central	Human Settlement Development Grant	Housing Development	-	
-	06 August 1998	Friday, March 31, 17	Central	Human Settlement Development Grant	Housing Development	3,190	-
-	21 February 2006	Tuesday, March 31, 20	Central	Human Settlement Development Grant	Housing Development	-	270
20,119	01 December 1998	Monday, March 31, 14	Central	Human Settlement Development Grant	Housing Development	-	-
	01 April 2014	Tuesday, March 31, 20	Central	Human Settlement Development Grant	Housing Development	76,120	-
-	01 April 2014	Thursday, March 31, 16	Central	Human Settlement Development Grant	Housing Development	2,000	-
-	13 November 2006	Tuesday, March 31, 20	Central	Human Settlement Development Grant	Housing Development	2,508	-
-	23 August 2001	Monday, March 31, 14	Central	Human Settlement Development Grant	Housing Development	2,552	2,060
-	30 October 2007	Saturday, March 31, 18	Central	Human Settlement Development Grant	Housing Development	1,500	2,500
-	26 June 1997	Monday, March 31, 14	Central	Human Settlement Development Grant	Housing Development	2,219	2,060
-	01 April 2014	Thursday, March 31, 16	Central	Human Settlement Development Grant	Housing Development	6,751	2,204
-	01 August	Tuesday, March 31, 15	Central	Human Settlement Development Grant	Housing Development	2,000	2,000
-	24 October 2003	Thursday, March 31, 16	Central	Human Settlement Development	Housing Development	1,309	1,364
-	26 January	Monday, March 31, 14	Central	Grant Human Settlement Development	Housing Development	-	1,301
-	2005 15 January	Monday, March 31, 14	Central	Grant Human Settlement Development	Housing Development	-	
-	1999 18 June 2009	Friday, March 31, 17	Central	Grant Human Settlement Development	Housing Development	2,552	2,393
-	08 May 2013	Tuesday, March 31, 15	Central	Grant Human Settlement Development Grant	Housing Development	100	-

No.	Project Classification	Project name	Project description/ type	GIS Co-	GS Co-	Project	Implementing
			of structure	ordinates	ordinates	status	Department / Agent
224	New or Replaced Infrastructure	3 D Vlakfontein Proper (COJ	Planning of services	(Latitude) -26.3806833	(Longitude) 27.8868171	Design	Decpartment of Human
224	Asset	(H)) - Phase 1	Training or services	20.3000033	27.0000171	Design	Settlement
225	New or Replaced Infrastructure Asset	3 D Protea Glen Ext.23 (Proposed)	Construction of Houses	-26.2755261	27.7690334	Construction	Decpartment of Human Settlement
226	New or Replaced Infrastructure	3 P Zandspruit Ext. 9 & 10 (Prev. G98120372)	Construction of Houses	-26.060306	27.9087891	Construction	Decpartment of Human Settlement
227	New or Replaced Infrastructure Asset	Tshepisong	Construction of Houses			Construction	Decpartment of Human
228	New or Replaced Infrastructure Asset	3 X Alex Far East Bank Ext.7 & 10 - Ext. 10 (Katavi (H))	Construction of Houses	-26.0989449	28.110865	Construction	Decpartment of Human
229	New or Replaced Infrastructure Asset	3 D Kaalfontein Ext.23 (Ivory Park Prt 6) (GT Masilela (H))	Planning of services	-26.035772	28.254272	Feasibility	Decpartment of Human Settlement
230	New or Replaced Infrastructure Asset	3 X Alex Far East Bank Ext.7 & 10 - Ext. 7 (Katavi (H))	Planning and Construction of Units	-26.0989449	28.110865	Construction	Decpartment of Human
231	New or Replaced Infrastructure Asset	3 D Hospital Hill Urban Dynamics	Planning and Construction of Units	-26.320739	27.823851	Construction	Decpartment of Human
232	New or Replaced Infrastructure	Alex Ext 31	Construction of Units	-26.1033012	28.0976369	Construction	Decpartment of Human
233	New or Replaced Infrastructure	Linbro Park Housing	Construction of Houses	-26.08753	28.1210458	Construction	Decpartment of Human
234	Asset New or Replaced Infrastructure Asset	3 D Fleurhof Rdp	Planning of services	-26.021968	28.087682	Feasibility	Decpartment of Human Settlement
235	New or Replaced Infrastructure Asset	3 D Lion Park	Underground services and link	-25.99314	27.930164	Construction	Decpartment of Human Settlement
236	New or Replaced Infrastructure Asset	3 X Cosmo City Phase 1	Planning of services	-26.0218177	27.9307584	Feasibility	Decpartment of Human
237	New or Replaced Infrastructure Asset	3 X Cosmo City - Phase 2 Malibongwe Ridge	Construction of Houses	-26.0218177	27.9307584	Construction	Decpartment of Human
238	New or Replaced Infrastructure Asset	3 D Diepsloot East	Construction of Houses	-25.92833	28.024321	Construction	Decpartment of Human
239	New or Replaced Infrastructure Asset	3 D Lufhereng Mixed Housing Development (Doornkop Greenfields) - Phase 3	Construction of services	-26.236252	27.800203	Construction	Decpartment of Human Settlement
240	New or Replaced Infrastructure	3 D Sweetwaters	Planning of services	-26.377221	28.241149	Design	Decpartment of Human Settlement
241	New or Replaced Infrastructure Asset	3 MEC Thulamntwana	Construction of Houses	-26.46999	27.8645	Construction	Decpartment of Human Settlement
242	New or Replaced Infrastructure Asset	Northern Works	Rectification of houses			Construction	Decpartment of Human Settlement
243	New or Replaced Infrastructure Asset	Syferfontein (PF)	Rectification of houses	-26.1388354	28.0639811	Feasibility	Decpartment of Human Settlement
244	New or Replaced Infrastructure Asset	Marlboro Transit Village	Planning and Construction of rental			Construction	Decpartment of Human Settlement
245	New or Replaced Infrastructure Asset	Syferfontein Phase 1	Rectification of houses	-26.1388354	28.0639811	Feasibility	Decpartment of Human Settlement
246	New or Replaced Infrastructure Asset	Syferfontein Phase 2	Planning of Roads	-26.1388354	28.0639811	Feasibility	Decpartment of Human Settlement
247	New or Replaced Infrastructure Asset	Land Acquisition (Kruishoek Ext. 2)	Rectification of houses			Construction	Decpartment of Human Settlement
248	New or Replaced Infrastructure Asset	Wintervellt Urban Renewal	Informal Settlement Upgrading	-25.4144615	28.0068979	Identification	Decpartment of Human Settlement
249	New or Replaced Infrastructure Asset	Hlano Relocation Assistance	Mixed Housing Developments			Construction	Decpartment of Human Settlement
250	New or Replaced Infrastructure Asset	Heatherly East (Nellmepius Ext 22) FLISP	Mixed Housing Developments	-25.735795	28.3637264	Construction	Decpartment of Human Settlement
251	New or Replaced Infrastructure Asset	Land Acquisition (Soshanguve TT (Erf 2 & 3))	Mixed Housing Developments	-25.5226464	28.1005726	Construction	Decpartment of Human Settlement
252	New or Replaced Infrastructure Asset	Olievenhoutbosch Ext 27(Gamont Housing) (48 hr)	Mixed Housing Developments			Construction	Decpartment of Human Settlement

Total	Project Start	Projected Completion date	Development	Funding Source	Programme		nancial Year
Project Cost	date		Corridor			Main	Adjusted
-	30 October	Monday, March 31, 14	Central	Human Settlement Development	Housing Development	Appropriation 2,219	Appropriation 2,060
	2000	monacy, march 61, 11		Grant	Treesing Development		2,000
-	20 December 2013	Saturday, March 31, 18	Central	Human Settlement Development Grant	Housing Development	5,000	2,000
-	26 May 2010	Tuesday, March 31, 15	Central	Human Settlement Development Grant	Housing Development	-	-
-	01 April 2014	Thursday, March 31, 16	Central	Human Settlement Development Grant	Housing Development	7,000	-
-	29 July 2009	Monday, March 31, 14	Central	Human Settlement Development Grant	Housing Development	2,000	1,500
-	23 February 2003	Monday, March 31, 14	Central	Human Settlement Development Grant	Housing Development	-	500
-	27 January 2005	Monday, March 31, 14	Central	Human Settlement Development Grant	Housing Development	1,000	1,200
-	25 June 2013	Monday, March 31, 14	Central	Human Settlement Development Grant	Housing Development	6,379	-
137	01 April 2012	Tuesday, March 31, 15	Central	Human Settlement Development Grant	Housing Development	26,200	8,400
31,146	01 April 2014	Tuesday, March 31, 15	Central	Human Settlement Development	Housing Development		-
8,700	07 December	Tuesday, March 31, 15	Central	Grant Human Settlement Development	Housing Development	63,794	84,535
-	2011 17 October	20157/03/31	Central	Grant Human Settlement Development	Housing Development	29,500	5,000
-	2008 26 April 2001	Tuesday, March 31, 15	Central	Grant Human Settlement Development	Housing Development	500	14,460
-	05 December	Tuesday, March 31, 15	Central	Grant Human Settlement Development	Housing Development	88,879	57,343
68,136	2008 02 October 2008	Friday, March 31, 17	Central	Grant Human Settlement Development	Housing Development	72,323	41,500
-	01 September 1998	Tuesday, March 31, 20	Central	Grant Human Settlement Development Grant	Housing Development	88,879	84,310
53,485	15 April 2005	Monday, March 31, 14	Central	Human Settlement Development Grant	Housing Development	10,000	23,741
41,366	31 March 2003	Friday, March 31, 17	Central	Human Settlement Development Grant	Housing Development	2,219	47,664
141,876	01 August 2008	Friday, March 31, 17	Central	Human Settlement Development Grant	Housing Development	-	-
-	28 July 2004	Friday, March 31, 17	Central	Human Settlement Development Grant	Housing Development	37,651	21,833
85,921	01 April 2014	Sunday, March 15, 15	Central	Human Settlement Development Grant	Housing Development	5,900	7,000
4,021	28 July 2004	Friday, March 31, 17	Central	Equitable Share	Housing Development	74,060	74,060
305,389	01 April 2014	Saturday, March 31, 18	Central	Equitable Share	Housing Development	200,000	100,000
252,477	01 April 2014	Saturday, March 31, 18	Northern	Human Settlement Development Grant	Housing Development	-	-
-	30 August 2007	Friday, March 31, 17	Northern	Human Settlement Development Grant	Housing Development	5,000	3,000
4,952	29 July 2004	Friday, March 31, 17	Northern	Human Settlement Development Grant	Housing Development	1,500	1,500
22,652	22 December	Friday, March 31, 17	Northern	Human Settlement Development Grant	Housing Development	-	-
204,161	01 June 2012	Friday, March 31, 17	Northern	Human Settlement Development Grant	Housing Development	-	-
181,470	26 June 2004	Friday, March 31, 17	Northern	Human Settlement Development Grant	Housing Development	30,963	80,794

No.	Project Classification	Project name	Project description/ type of structure	GIS Co-	GS Co- ordinates	Project status	Implementing Department / Agent
253	New or Replaced Infrastructure	Soutpan Phase 1 & 2	Mixed Housing Developments	(Latitude)	(Longitude)	Construction	Decpartment of Human
254	Asset New or Replaced Infrastructure Asset	Heatherly East (Nellmepius Ext 22)	Mixed Housing Developments	-25.735795	28.3637264	Construction	Settlement Decpartment of Human Settlement
255	New or Replaced Infrastructure Asset	Lady Selbourne Phase 1	Mixed Housing Developments			Construction	Decpartment of Human Settlement
256	New or Replaced Infrastructure Asset	Danville Phase 2	Mixed Housing Developments	-25.7407403	28.1210458	Construction	Decpartment of Human Settlement
257	New or Replaced Infrastructure Asset	Thorntreeview New-Phase 1	Mixed Housing Developments			Construction	Decpartment of Human Settlement
257	New or Replaced Infrastructure Asset	Danville Unfill Site(Planning)	Mixed Housing Developments	-25.7407403	28.1210458	Feasibility	Decpartment of Human Settlement
258	New or Replaced Infrastructure Asset	New Eesturus	Mixed Housing Developments			Feasibility	Decpartment of Human Settlement
259	New or Replaced Infrastructure Asset	Zandfontein (Booyzen Exct 3) (Planning)	Informal Settlement Upgrading			Construction	Decpartment of Human Settlement
260	New or Replaced Infrastructure Asset	Kruishoek Ext 2 (Planning)	Mixed Housing Developments			Construction	Decpartment of Human Settlement
261	New or Replaced Infrastructure Asset	Danville Phase 1	Mixed Housing Developments	-25.7407403	28.1210458	Design	Decpartment of Human Settlement
262	New or Replaced Infrastructure Asset	Regional Planning (*See Annaxure A)	Informal Settlement Upgrading			Feasibility	Decpartment of Human Settlement
263	New or Replaced Infrastructure Asset	Danville Phase 2/ Elandspoort Ext 3-GIBB	Mixed Housing Developments	-25.7407403	28.1210458	Design	Decpartment of Human Settlement
264	New or Replaced Infrastructure Asset	Zithobeni Ext. 9 -SCIP Engeneering Group	Mixed Housing Developments			Design	Decpartment of Human Settlement
265	New or Replaced Infrastructure Asset	Zandfontein/ Andeon Ext 37-LTE Consulting	Mixed Housing Developments	-25.7101167	28.0859313	Design	Decpartment of Human Settlement
266	New or Replaced Infrastructure Asset	Lotus Garden West Ext. 2-Skhevo Consulting	Complete Town Planning	-25.7513993	28.0830047	Design	Decpartment of Human Settlement
267	New or Replaced Infrastructure Asset	Zithobeni Ext 8 -SCIP Engeneering Group	Complete Town Planning			Design	Decpartment of Human Settlement
268	New or Replaced Infrastructure Asset	Mahube Valley Ext 15 -Phumaf Consulting	Mixed Housing Developments	-25.712919	28.425243	Design	Decpartment of Human Settlement
269	New or Replaced Infrastructure Asset	Fortwest Phase 1-Arengo Six	Complete Town Planning			Design	Decpartment of Human Settlement
270	New or Replaced Infrastructure Asset	Soutpan Phase 3 - 7-MDP Consulting	Informal Settlement Upgrading			Design	Decpartment of Human Settlement
271	New or Replaced Infrastructure Asset	Lady Selborn Phase 3 - 8-KTI/ Bagale Consulting	Informal Settlement Upgrading	-25.6971935	28.1283605	Feasibility	Decpartment of Human Settlement
272	New or Replaced Infrastructure Asset	Soshanguve Precinct Development/Infill-GIBB	Mixed Housing Developments	-25.5226464	28.1005726	Feasibility	Decpartment of Human Settlement
273	New or Replaced Infrastructure Asset	Danville infill sites -GIBB	Mixed Housing Developments	-25.7407403	28.1210458	Feasibility	Decpartment of Human Settlement
274	New or Replaced Infrastructure Asset	Amandasig infill sites -GIBB	Informal Settlement Upgrading	-25.6785583	28.1137309	Design	Decpartment of Human Settlement
275	New or Replaced Infrastructure Asset	Crossboarder mpumalanga	Informal Settlement Upgrading			Design	Decpartment of Human Settlement
276	New or Replaced Infrastructure Asset	Soshanguve Block TT	Informal Settlement Upgrading	-25.5226464	28.1005726	Design	Decpartment of Human Settlement
277	New or Replaced Infrastructure Asset	Louwsbaken 476 JR/Refilwe Ext.8	Informal Settlement Upgrading			Feasibility	Decpartment of Human Settlement
278	New or Replaced Infrastructure Asset	Roodeplaat Development	Accruals/ Informal Settlements Upgrading	-25.6449912	28.3578828	Design	Decpartment of Human Settlement
279	New or Replaced Infrastructure Asset	Doornkraal (Refilwe Ext. 7)-BVI Consulting	Informal Settlement Upgrading	-25.639953	28.529666	Feasibility	Decpartment of Human Settlement
280	New or Replaced Infrastructure Asset	Boekenhoutkloof (Refilwe Ext.10)-MDP	Informal Settlement Upgrading	-25.949946	28.228315	Design	Decpartment of Human Settlement

Total	Project Start	Projected Completion date	Development	Funding Source	Programme	_	nancial Year
Project Cost	date		Corridor			Main	Adjusted
178,546	17 January	Friday, March 31, 17	Northern	Human Settlement Development	Housing Development	Appropriation 6,000	Appropriation 2,517
	2007			Grant			
121,740	01 September 1994	Friday, March 31, 17	Northern	Human Settlement Development Grant	Housing Development	64,671	76,185
	12 April 2007	Friday, March 31, 17	Northern	Human Settlement Development Grant	Housing Development	7,489	9,404
1,263	01 April 2014	Saturday, March 31, 18	Northern	Human Settlement Development Grant	Housing Development	13,868	2,000
153,242	14 December 2005	Friday, March 31, 17	Northern	Human Settlement Development Grant	Housing Development	13,868	-
	04 January 2013	Friday, March 31, 17	Northern	Human Settlement Development Grant	Housing Development	-	-
121,740	30 June 2011	Friday, March 31, 17	Northern	Human Settlement Development Grant	Housing Development	2,000	1,000
85,700		Friday, March 31, 17	Northern	Human Settlement Development	Housing Development	-	-
		Friday, March 31, 17	Northern	Grant Human Settlement Development	Housing Development	-	
125,898	17 January	Friday, March 31, 17	Northern	Grant Human Settlement Development	Housing Development	6,935	4,822
577	2007 31 March 2003	Friday, March 31, 17	Northern	Grant Human Settlement Development	Housing Development		-
16,800	01 April 2013	Friday, March 31, 17	Northern	Grant Human Settlement Development	Housing Development	-	-
		Friday, March 31, 17	Northern	Grant Human Settlement Development	Housing Development	13,868	11,095
	01 December	Friday, March 31, 17	Northern	Grant Human Settlement Development	Housing Development	814	-
46,532	2013 12 March 2004	Friday, March 31, 17	Northern	Grant Human Settlement Development	Housing Development	2,100	_
				Grant		2,100	
134,489	05 August 2008	Friday, March 31, 17	Northern	Human Settlement Development Grant	Housing Development	-	-
179,270	24 June 2004	Friday, March 31, 17	Northern	Human Settlement Development Grant	Housing Development	1,100	-
-	03 March 2009	Friday, March 31, 17	Northern	Human Settlement Development Grant	Housing Development	1,800	-
	23 December 2009	Friday, March 31, 17	Northern	Human Settlement Development Grant	Housing Development	2,000	2,000
104,310	03 March 2005	Friday, March 31, 17	Northern	Human Settlement Development Grant	Housing Development	4,000	1,991
748,975	31 March 2003	Friday, March 31, 17	Northern	Human Settlement Development	Housing Development	2,600	2,600
104,310		Friday, March 31, 17	Northern	Grant Human Settlement Development	Housing Development	10,087	1,000
748,975	22 May 2008	Friday, March 31, 17	Northern	Grant Human Settlement Development	Housing Development	180	180
144,103	23 May 2008	Saturday, April 1, 17	Northern	Grant Human Settlement Development	Housing Development	1,000	-
101,697		Friday, March 31, 17	Northern	Grant Human Settlement Development	Housing Development	2,000	
62,779	08 September	Friday, March 31, 17	Northern	Grant Human Settlement Development	Housing Development	1,400	1,563
224,674	2011 22 March 2012	Friday, March 31, 17	Northern	Grant Human Settlement Development	Housing Development		-
135,517	30 September	Friday, March 31, 17	Northern	Grant Human Settlement Development	Housing Development	1,000	1,000
•	2008 30 September	Friday, March 31, 17	Northern	Grant Human Settlement Development	Housing Development	1,000	1,000
	2008	mady, march 01, 17	Homolii	Grant	Trooping povolobilicili	1,000	1,000

					_		
No.	Project Classification	Project name	Project description/ type of structure	GIS Co- ordinates (Latitude)	GS Co- ordinates (Longitude)	Project status	Implementing Department / Agent
281	New or Replaced Infrastructure Asset	Boikhutsong/Orange Farm	Informal Settlement Upgrading	-26.889027	26.591047	Design	Decpartment of Human Settlement
282	New or Replaced Infrastructure Asset	Fort West Phase 2	Informal Settlement Upgrading			Construction	Decpartment of Human Settlement
283	New or Replaced Infrastructure Asset	Marokolong	Informal Settlement Upgrading	-25.3790017	28.2892046	Design	Decpartment of Human Settlement
284	New or Replaced Infrastructure Asset	Ramotse Township	Informal Settlement Upgrading	-25.3675503	28.2921276	Construction	Decpartment of Human Settlement
285	New or Replaced Infrastructure Asset	Steve bikoville Phase 1 (Remedial)	Informal Settlement Upgrading			Design	Decpartment of Human Settlement
286	New or Replaced Infrastructure Asset	Steve bikoville Phase 2 (W & S)	Informal Settlement Upgrading			Construction	Decpartment of Human Settlement
287	New or Replaced Infrastructure Asset	Steve bikoville Phase 2 (Bulk Infra & Professional fees)	Informal Settlement Upgrading			Construction	Decpartment of Human Settlement
288	New or Replaced Infrastructure Asset	Rethabiseng Ext. 5	Informal Settlement Upgrading	-25.7228592	28.716885	Construction	Decpartment of Human Settlement
289	New or Replaced Infrastructure Asset	Olievenhoutbosch Ext 36 (Acquisition of services stands)	Accruals/ Informal Settlements Upgrading	-25.8970749	28.0895894	Construction	Decpartment of Human Settlement
290	New or Replaced Infrastructure Asset	Kudube 1 & 2	Accruals/ Informal Settlements Upgrading	-25.3702062	28.2468148	Construction	Decpartment of Human Settlement
291	New or Replaced Infrastructure Asset	Mamelodi Ext 8	Informal Settlement Upgrading	-25.7234441	28.4221519	Construction	Decpartment of Human Settlement
292	New or Replaced Infrastructure Asset	Soshanguve V Ext 1	Informal Settlement Upgrading	-25.5226464	28.1005726	Construction	Decpartment of Human Settlement
293	New or Replaced Infrastructure Asset	Soshanguve Ext 1,2 & 3	Informal Settlement Upgrading	-25.5226464	28.1005726	Construction	Decpartment of Human Settlement
294	New or Replaced Infrastructure Asset	Soshanguve Ext KK	Informal Settlement Upgrading	-25.5226464	28.1005726	Feasibility	Decpartment of Human Settlement
295	New or Replaced Infrastructure Asset	Soshanguve Ext 4 & 5	Informal Settlement Upgrading	-25.5226464	28.1005726	Construction	Decpartment of Human Settlement
296	New or Replaced Infrastructure Asset	Soshanguve M Ext 1	Informal Settlement Upgrading	-25.5226464	28.1005726	Design	Decpartment of Human Settlement
296	New or Replaced Infrastructure Asset	Soshanguve Ext 19 Phase 1	Informal Settlement Upgrading	-25.5226464	28.1005726	Construction	Decpartment of Human Settlement
297	New or Replaced Infrastructure Asset	Soshanguve Ext 19 Phase 2	Mixed Housing Developments	-25.5226464	28.1005726	Construction	Decpartment of Human Settlement
298	New or Replaced Infrastructure Asset	(Thorntree View)Soshanguve South Ext 6	Informal Settlement Upgrading	-25.525355	28.100563	Construction	Decpartment of Human Settlement
299	New or Replaced Infrastructure Asset	(Thorntree View)Soshanguve South Ext 7	Informal Settlement Upgrading	-25.525355	28.100563	Construction	Decpartment of Human Settlement
300	New or Replaced Infrastructure Asset	Cross Boarder Projects North West	Informal Settlement Upgrading			Construction	Decpartment of Human Settlement
301	New or Replaced Infrastructure Asset	Cross Boarder Projects:	Informal Settlement Upgrading			Construction	Decpartment of Human Settlement
302	New or Replaced Infrastructure Asset	Soshanguve Block 1 A & NN (Industrial)	Informal Settlement Upgrading	-25.5226464	28.1005726	Construction	Decpartment of Human Settlement
303	New or Replaced Infrastructure Asset	Hammanskraal West Ext 2	Informal Settlement Upgrading	-25.4120326	28.2672801	Construction	Decpartment of Human Settlement
304	New or Replaced Infrastructure Asset	Hammanskraal West Ext 2 (Bulk Infrastructure)	Informal Settlement Upgrading	-25.4120326	28.2672801	Construction	Decpartment of Human Settlement
305	New or Replaced Infrastructure Asset	Soshanguve School Sites(HH,JJ & R&S)	Informal Settlement Upgrading	-25.5226464	28.1005726	Construction	Decpartment of Human Settlement
306	New or Replaced Infrastructure Asset	Soshanguve MM	Informal Settlement Upgrading	-25.5226464	28.1005726	Construction	Decpartment of Human Settlement
307	New or Replaced Infrastructure Asset	Soshanguve SS Ext 1	Informal Settlement Upgrading	-25.5226464	28.1005726	Construction	Decpartment of Human Settlement
308	New or Replaced Infrastructure Asset	Itsoseng	Informal Settlement Upgrading			Construction	Decpartment of Human Settlement

Total	Project Start	Projected Completion date	Development	Funding Source	Programme		nancial Year
Project Cost	date		Corridor			Main Appropriation	Adjusted Appropriation
	03 February 2006	Friday, March 31, 17	Northern	Human Settlement Development	Housing Development	3,000	1,000
238,261	20 May 2004	Friday, March 31, 17	Northern	Human Settlement Development Grant	Housing Development	-	-
196,959	17 April 2009	Friday, March 31, 17	Northern	Human Settlement Development Grant	Housing Development	17,146	1,816
1,647	20 May 2004	Friday, March 31, 17	Northern	Human Settlement Development Grant	Housing Development	20,000	-
832	31 March 2003	Friday, March 31, 17	Northern	Human Settlement Development Grant	Housing Development	10,750	4,000
33,565	31 March 2003	Friday, March 31, 17	Northern	Human Settlement Development Grant	Housing Development	6,450	2,732
136,899	03 December 2007	Friday, March 31, 17	Northern	Human Settlement Development Grant	Housing Development	5,000	-
84,474	05 November 2008	Friday, March 31, 17	Northern	Human Settlement Development Grant	Housing Development	13,868	25,518
26,091	26 February	Friday, March 31, 17	Northern	Human Settlement Development Grant	Housing Development	10,760	8,657
74,654	02 March 2009	Friday, March 31, 17	Northern	Human Settlement Development Grant	Housing Development	15,534	3
4,938	06 March 2009	Friday, March 31, 17	Northern	Human Settlement Development Grant	Housing Development	3,000	2,910
14,000	03 March 2009	Friday, March 31, 17	Northern	Human Settlement Development Grant	Housing Development	13,868	11,256
750,520	15 August	Friday, March 31, 17	Northern	Human Settlement Development Grant	Housing Development	13,868	11,146
162,211	02 May 2006	Friday, March 31, 17	Northern	Human Settlement Development Grant	Housing Development	13,868	2,000
224,609	17 November	Friday, March 31, 17	Northern	Human Settlement Development Grant	Housing Development	13,868	11,095
39,986	24 July 2008	Friday, March 31, 17	Northern	Human Settlement Development Grant	Housing Development	13,868	13,837
328,761	25 July 2008	Saturday, April 1, 17	Northern	Human Settlement Development Grant	Housing Development	22,469	51,174
68,114	01 October 2013	Friday, March 31, 17	Northern	Human Settlement Development Grant	Housing Development	10,600	8,600
175,879	08 November 2011	Friday, March 31, 17	Northern	Human Settlement Development Grant	Housing Development	13,868	23,171
224,674	08 November 2011	Friday, March 31, 17	Northern	Human Settlement Development Grant	Housing Development	13,868	11,289
136,292	2011	Friday, March 31, 17	Northern	Human Settlement Development Grant	Housing Development	1,500	750
	12 May 2008	Friday, March 31, 17	Northern	Human Settlement Development Grant	Housing Development	-	-
	12 February 2006	Friday, March 31, 17	Northern	Human Settlement Development	Housing Development	13,868	23,384
238,261	06 June 2005	Friday, March 31, 17	Northern	Grant Human Settlement Development	Housing Development	36,337	89,069
211,574	06 June 2005	Friday, March 31, 17	Northern	Grant Human Settlement Development	Housing Development	38,967	38,191
	16 March 2003	Thursday, November 1, 12	Northern	Grant Human Settlement Development Grant	Housing Development	6,934	11,951
832	24 June 2004	Friday, March 31, 17	Northern	Grant Human Settlement Development	Housing Development	13,868	11,095
1,711	03 May 2011	Friday, March 31, 17	Northern	Grant Human Settlement Development	Housing Development	13,868	11,095
26,261	17 May 2009	Friday, March 31, 17	Northern	Grant Human Settlement Development Grant	Housing Development	13,868	

No.	Project Classification	Project name	Project description/ type of structure	GIS Co-	GS Co- ordinates	Project status	Implementing Department / Agent
				(Latitude)	(Longitude)		
309	New or Replaced Infrastructure Asset	Soshanguve Block X Ext 1	Informal Settlement Upgrading	-25.5226464	28.1005726	Construction	Decpartment of Human Settlement
310	New or Replaced Infrastructure Asset	Kudube unit 5	Informal Settlement Upgrading	-25.3702062	28.2468148	Feasibility	Decpartment of Human Settlement
311	New or Replaced Infrastructure Asset	Kudube Unit 10	Informal Settlement Upgrading	-25.3702062	28.2468148	Construction	Decpartment of Human Settlement
312	New or Replaced Infrastructure Asset	Refilwe Ext 1,2,3 4 & 5	Informal Settlement Upgrading			Construction	Decpartment of Human Settlement
313	New or Replaced Infrastructure Asset	Kudube Unit 11	Mixed Housing Developments	-25.3702062	28.2468148	Construction	Decpartment of Human Settlement
314	New or Replaced Infrastructure Asset	Rethabiseng Proper	Mixed Housing Developments			Construction	Decpartment of Human Settlement
315	New or Replaced Infrastructure Asset	Soshanguve Plot 67	Construction of houses	-25.5226464	28.1005726	Construction	Decpartment of Human Settlement
316	New or Replaced Infrastructure Asset	Kameelsdrift(Planning)	FLISP and Mixed Housing Developments	-25.7118625	28.0020052	Feasibility	Decpartment of Human
317	New or Replaced Infrastructure Asset	Ga-Tsebe	Informal Settlement Upgrading			Feasibility	Decpartment of Human Settlement
318	New or Replaced Infrastructure Asset	Mabopane Block M Ext 2 (Morula View)	Informal Settlement Upgrading	-25.5258105	28.04276	Feasibility	Decpartment of Human
319	New or Replaced Infrastructure Asset	Mabopane Block S	Informal Settlement Upgrading	-25.5231271	28.0786148	Construction	Decpartment of Human
320	New or Replaced Infrastructure Asset	Lady Selbourne Phase 2 & 3	Informal Settlement Upgrading	-25.6971935	28.1283605	Construction	Decpartment of Human Settlement
321	New or Replaced Infrastructure Asset	Benevolence HSC Ph 2	Informal Settlement Upgrading			Construction	Decpartment of Human
322	New or Replaced Infrastructure Asset	West Fort/ Fort west Ext. 5	Informal Settlement Upgrading			Construction	Decpartment of Human
323	New or Replaced Infrastructure Asset	Soshanguve L ext 1	Informal Settlement Upgrading	-25.5226464	28.1005726	Construction	Decpartment of Human
324	New or Replaced Infrastructure Asset	Slovoville (Remedial Work)	Informal Settlement Upgrading			Construction	Decpartment of Human
325	New or Replaced Infrastructure Asset	Kudube Unit 9	Informal Settlement Upgrading	-25.3702062	28.2468148	Construction	Decpartment of Human Settlement
326	New or Replaced Infrastructure Asset	Mandelavillage (Stevebiko/ Marokolong)	Informal Settlement Upgrading	-25.3950959	28.2965121	Construction	Decpartment of Human Settlement
327	New or Replaced Infrastructure Asset	Mamelodi Ext 11	Informal Settlement Upgrading	-25.7234441	28.4221519	Construction	Decpartment of Human Settlement
328	New or Replaced Infrastructure Asset	Soshanguve BB, FF & GG	Informal Settlement Upgrading	-25.5226464	28.1005726	Construction	Decpartment of Human Settlement
329	New or Replaced Infrastructure Asset	Mamelodi Ext 10	Informal Settlement Upgrading	-25.7234441	28.4221519	Construction	Decpartment of Human Settlement
330	New or Replaced Infrastructure Asset	Mamelodi Ext 5	Informal Settlement Upgrading	-25.7234441	28.4221519	Construction	Decpartment of Human Settlement
331	New or Replaced Infrastructure Asset	Nellmapius Ext 24	Rural Housing Development	-25.735795	28.3637264	Construction	Decpartment of Human Settlement
332	New or Replaced Infrastructure Asset	Thembaview Ext 1	Informal Settlement Upgrading			Construction	Decpartment of Human Settlement
333	New or Replaced Infrastructure Asset	Orchards 59	Informal Settlement Upgrading	-25.6513398	28.0947106	Construction	Decpartment of Human Settlement
334	New or Replaced Infrastructure Asset	Orchards 60	Informal Settlement Upgrading	-25.6513398	28.0947106	Construction	Decpartment of Human Settlement
335	New or Replaced Infrastructure Asset	Olievenhoutbosch ext 42	Informal Settlement Upgrading	-25.8970749	28.0895894	Construction	Decpartment of Human Settlement
335	New or Replaced Infrastructure Asset	Farm Hamanskraal 112 JR(hamanskraal Ext 3)	Construction of houses	-25.4120326	28.2672801	Design	Decpartment of Human Settlement
336	New or Replaced Infrastructure Asset	Refilwe Manor	Mixed Housing Developments			Feasibility	Decpartment of Human Settlement

Total	Project Start	Projected Completion date	Development	Funding Source	Programme		nancial Year
Project Cost	date		Corridor			Main	Adjusted
80,317	26 February	Friday, March 31, 17	Northern	Human Settlement Development	Housing Development	Appropriation 13,868	Appropriation 22,189
00,017	2009	Thudy, Mutch 61, 17	Normoni	Grant	Trousing Development	10,000	22,107
9,339	23 April 2009	Friday, March 31, 17	Northern	Human Settlement Development Grant	Housing Development	6,934	1,500
62,438	03 April 2004	Friday, March 31, 17	Northern	Human Settlement Development Grant	Housing Development	6,934	-
62,438	01 April 2014	Saturday, March 31, 18	Northern	Human Settlement Development Grant	Housing Development	-	463
5,133	04 August 2008	Friday, March 31, 17	Northern	Human Settlement Development Grant	Housing Development	6,934	-
221,879	04 August 2008	Friday, March 31, 17	Northern	Human Settlement Development Grant	Housing Development	-	-
2,915	13 December 2012	Friday, March 31, 17	Northern	Human Settlement Development	Housing Development	8,600	-
4,375	29 March 2007	Friday, March 31, 17	Northern	Grant Human Settlement Development	Housing Development	10,000	-
	08 November	Friday, March 31, 17	Northern	Grant Human Settlement Development	Housing Development	17,308	2,000
	2005 30 January	Friday, March 31, 17	Northern	Grant Human Settlement Development	Housing Development	_	_
	2007	Triday, Marci 31, 17	Nonnem	Grant	Hoosing Development		-
	01 April 2014	Saturday, March 31, 18	Northern	Human Settlement Development Grant	Housing Development	-	-
191	01 April 2014	Saturday, March 31, 18	Northern	Human Settlement Development Grant	Housing Development	14,460	13,121
	01 April 2014	Saturday, March 31, 18	Northern	Human Settlement Development	Housing Development	-	-
	15 September	Thursday, March 31, 16	Northern	Human Settlement Development Grant	Housing Development	2,000	1,767
	05 November 2011	Friday, March 31, 17	Northern	Human Settlement Development Grant	Housing Development	-	5,505
	2011		Northern	Human Settlement Development Grant	Housing Development	-	-
			Northern	Human Settlement Development	Housing Development	13,868	1,000
	25 August	Thursday, March 31, 16	Northern	Grant Human Settlement Development	Housing Development	6,934	5,547
51,184	21 March 1994	Thursday, March 31, 16	Northern	Grant Human Settlement Development	Housing Development		-
	01 April 2014	Saturday, March 31, 18	Northern	Grant Human Settlement Development	Housing Development	13,868	11,094
	01 April 2014	Saturday, March 31, 18	Northern	Grant Human Settlement Development	Housing Development	11,484	9,759
	01 April 2014	Saturday, March 31, 18	Northern	Grant Human Settlement Development	Housing Development	-	
140,611	01 April 2014	Saturday, March 31, 18	Northern	Grant Human Settlement Development	Housing Development	13,868	-
8,625	01 April 2014	Saturday, March 31, 18	Northern	Grant Human Settlement Development	Housing Development	13,868	_
	01 April 2014	Saturday, March 31, 18	Northern	Grant Human Settlement Development	Housing Development	1,000	1,000
	01 April 2014	Saturday, March 31, 18	Northern	Grant Human Settlement Development	Housing Development	1,000	1,000
				Grant			,,,,,
-	01 April 2014	Saturday, March 31, 18	Northern	Human Settlement Development Grant	Housing Development	13,868	-
	01 April 2014	Saturday, March 31, 18	Northern	Human Settlement Development Grant	Housing Development	-	-
	01 April 2014	Saturday, March 31, 18	Northern	Human Settlement Development Grant	Housing Development	13,868	-

No.	Project Classification	Project name	Project description/ type of structure	GIS Co- ordinates (Latitude)	GS Co- ordinates (Longitude)	Project status	Implementing Department / Agent
337	New or Replaced Infrastructure Asset	Mabopane EW	Construction of houses	-25.5133602	28.0537367	Construction	Decpartment of Human Settlement
338	New or Replaced Infrastructure Asset	Thembelihle	Construction of houses			Construction	Decpartment of Human Settlement
339	New or Replaced Infrastructure Asset	Kopanong Ext 1	Construction of houses	-25.7117337	28.4176288	Construction	Decpartment of Human Settlement
340	New or Replaced Infrastructure Asset	Refilwe Hostel -	Hostel Upgrading/ Refurbishment			Construction	Decpartment of Human Settlement
341	New or Replaced Infrastructure Asset	New eersterus/Soutpan Phase 1 & 2-MDP Consulting	Rural Housing Development	-25.705664	28.3140488	Construction	Decpartment of Human Settlement
342	New or Replaced Infrastructure Asset	Sokhulumi Rural Development	Complete Town Planning			Construction	Decpartment of Human Settlement
343	New or Replaced Infrastructure Asset	Wintervelt 3 phase 1	Urban Renewal Development	-25.4144615	28.0068979	Design	Decpartment of Human Settlement
344	New or Replaced Infrastructure Asset	Wintervelt 3 phase 2	Rectification of houses	-25.4144615	28.0068979	Construction	Decpartment of Human Settlement
345	New or Replaced Infrastructure Asset	Inner city project	Services of Stands, Construction Houses			Feasibility	Decpartment of Human Settlement
346	New or Replaced Infrastructure Asset	Vermuelen Inner City Project-MIH Holdings	Construction of Houses			Construction	Decpartment of Human Settlement
347	New or Replaced Infrastructure Asset	Bekkersdal Urban Renewal	Sites Services	-26.2821607	27.7036143	Design	Decpartment of Human Settlement
348	New or Replaced Infrastructure Asset	Merafong City	Construction of houses	-26.3745696	27.4086488	Construction	Decpartment of Human Settlement
349	New or Replaced Infrastructure Asset	Munsieville Ext. 2	Construction of Top Structures	-26.0736832	27.7534635	Construction	Decpartment of Human Settlement
350	New or Replaced Infrastructure Asset	Randfontein	Construction of Houses	-26.1991505	27.6786847	Construction	Decpartment of Human Settlement
351	New or Replaced Infrastructure Asset	Westonaria mining town	Services of Stands	-26.3142974	27.6480347	Construction	Decpartment of Human Settlement
352	New or Replaced Infrastructure Asset	Badirile phase 1 and 2 - Portion 18	Services of Stands	-26.1403823	27.5855361	Construction	Decpartment of Human Settlement
353	New or Replaced Infrastructure Asset	Dr, Sefolaro	Bulk Infrastructure	-26.7258539	27.020035	Construction	Decpartment of Human Settlement
354	New or Replaced Infrastructure Asset	Kagiso Ext 12	Services of Stands, Construction Houses	-26.1629979	27.7871774	Design	Decpartment of Human Settlement
355	New or Replaced Infrastructure Asset	Kagiso Ext.13 (Mega)	Construction of Houses	-26.1629979	27.7871774	Construction	Decpartment of Human Settlement
356	New or Replaced Infrastructure Asset	Kagiso/Azaadville (Chief Mogale Phase II)	Bulk Infrastructure	-26.1629979	27.7871774	Design	Decpartment of Human Settlement
357	New or Replaced Infrastructure Asset	Leratong Node 7000 (Mega Project)	Construction of Houses	-26.1720606	27.8054976	Construction	Decpartment of Human Settlement
358	New or Replaced Infrastructure Asset	Mohlakeng 90 houses	Construction of Top Structures	-26.2226329	27.6962824	Construction	Decpartment of Human Settlement
359	New or Replaced Infrastructure Asset	Mohlakeng Ext. 11(12926) PF	Bulk Infrastructure	-26.2226329	27.6962824	Design	Decpartment of Human Settlement
360	New or Replaced Infrastructure Asset	Mohlakeng Ext.11	Construction of houses	-26.2226329	27.6962824	Construction	Decpartment of Human Settlement
361	New or Replaced Infrastructure Asset	Mohlakeng Ext.12 (4000)PF	Construction of Top Structures	-26.2226329	27.6962824	Construction	Decpartment of Human Settlement
362	New or Replaced Infrastructure Asset	Moth Site (3500)	Bulk Infrastructure	-26.2226329	27.6962824	Design	Decpartment of Human Settlement
363	New or Replaced Infrastructure Asset	Munsieville Ext 5	Construction of Houses	-26.0736832	27.7534635	Construction	Decpartment of Human Settlement
364	New or Replaced Infrastructure Asset	Munsieville Ext 6	Construction of Houses	-26.0736832	27.7534635	Construction	Decpartment of Human Settlement
365	New or Replaced Infrastructure Asset	Nooidgedacht	Bulk Infrastructure	-26.0008812	27.9202318	Feasibility	Decpartment of Human Settlement

Total	Project Start	Projected Completion date	Development	Funding Source	Programme	2015/16 Fi	
Project Cost	date		Corridor			Main Appropriation	Adjusted Appropriation
	01 April 2014	Saturday, March 31, 18	Northern	Human Settlement Development	Housing Development	6,934	- Арргорпинон
	01 April 2014	Saturday, March 31, 18	Northern	Grant Human Settlement Development Grant	Housing Development	5,000	-
	01 April 2014	Saturday, March 31, 18	Northern	Human Settlement Development Grant	Housing Development	10,868	-
	01 April 2014	Saturday, March 31, 18	Northern	Human Settlement Development Grant	Housing Development	4,000	9,060
	01 January 2009	Friday, March 31, 17	Northern	Human Settlement Development Grant	Housing Development		6,189
16,800	07 December 2013	Monday, March 31, 14	Northern	Human Settlement Development Grant	Housing Development	8,083	6,467
	31 March 2003	Friday, March 31, 17	Northern	Human Settlement Development Grant	Housing Development	13,868	20,126
	31 March 2003	Friday, March 31, 17	Northern	Human Settlement Development Grant	Housing Development	20,803	7,411
60,000	02 June 2012	Saturday, April 1, 17	Northern	Human Settlement Development Grant	Housing Development	1,200	-
	22 August 2009	Friday, March 31, 17	Northern	Human Settlement Development Grant	Housing Development	31,056	-
	19 June 2012	Tuesday, March 31, 15	Western	Human Settlement Development Grant	Housing Development		-
-			Western	Human Settlement Development Grant	Housing Development		-
			Western	Human Settlement Development Grant	Housing Development	5,135	-
660			Western	Human Settlement Development Grant	Housing Development		-
178,546	01 January 2009	Thursday, March 31, 16	Western	Human Settlement Development Grant	Housing Development		12,759
99,936	01 January 2009	Thursday, March 31, 16	Western	Human Settlement Development Grant	Housing Development	16,780	1,000
349,132	2007		Western	Human Settlement Development Grant	Housing Development	10,350	-
98,458			Western	Human Settlement Development Grant	Housing Development	7,336	6,102
			Western	Human Settlement Development Grant	Housing Development	10,350	-
194,756			Western	Human Settlement Development Grant	Housing Development	34,957	75,352
372,314			Western	Human Settlement Development Grant	Housing Development	13,800	-
47,234			Western	Human Settlement Development Grant	Housing Development	13,205	11,095
			Western	Human Settlement Development Grant	Housing Development		-
23,934			Western	Human Settlement Development Grant	Housing Development	29,335	25,518
			Western	Human Settlement Development Grant	Housing Development	2,500	-
			Western	Human Settlement Development	Housing Development	2,450	-
	22 December	Thursday, March 31, 16	Western	Grant Human Settlement Development Grant	Housing Development	32,631	55,474
	1997		Western	Grant Human Settlement Development Grant	Housing Development	2,000	-
95,812	01 April 2014	Tuesday, March 31, 15	Western	Grant Human Settlement Development	Housing Development	10,350	-

No.	Project Classification	Project name	Project description/ type	GIS Co-	GS Co-	Project	Implementing
110.	Troject classification	i rojeti name	of structure	ordinates	ordinates	status	Department / Agent
				(Latitude)	(Longitude)		
366	New or Replaced Infrastructure Asset	Rietvalle Proper, Ext 1	Bulk Infrastructure	-26.2004437	27.7637249	Design	Decpartment of Human Settlement
367	New or Replaced Infrastructure Asset	Thusanang/Modderfontein (1500) Mega Project	Construction of houses	-26.386589	27.603864	Construction	Decpartment of Human Settlement
368	New or Replaced Infrastructure	Wagterskop (Mega)	Bulk Infrastructure	-26.359239	27.6332163	Feasibility	Decpartment of Human Settlement
369	New or Replaced Infrastructure	Westonaria Borwa (Mega)	Construction of Houses	-26.3142974	27.6480347	Construction	Decpartment of Human Settlement
370	New or Replaced Infrastructure	Westonaria Borwa(48) PF	Bulk Infrastructure, Construction of Houses	-26.3142974	27.6480347	Feasibility	Decpartment of Human
371	New or Replaced Infrastructure Asset	Deelkraal CRU (Harmony Mine)	Bulk Infrastructure, Servicing of Stands	-26.35727	27.40515	Feasibility	Decpartment of Human Settlement
372	New or Replaced Infrastructure Asset	Ithembalethu (Rural)	Bulk Infrastructure	-26.00713	28.1162	Construction	Decpartment of Human Settlement
373	New or Replaced Infrastructure Asset	Khutsong South Ext. 1,2,3	Construction of Roads	-26.3307969	27.3175737	Construction	Decpartment of Human Settlement
374	New or Replaced Infrastructure Asset	Kokosi Ext 6	Construction of Houses	-26.5003297	27.4703209	Construction	Decpartment of Human Settlement
374	New or Replaced Infrastructure Asset	Bekkersdal Afganistan ,X and Z Section(Mining Towns)	Servicing of Stands	-26.2821607	27.7036143	Construction	Decpartment of Human
375	New or Replaced Infrastructure Asset	Bekkersdal Urban Programme	Bulk Infrastructure, Servicing of Stands	-26.2821607	27.7036143	Feasibility	Decpartment of Human Settlement
376	New or Replaced Infrastructure Asset	Bulk Water Resevoiur (Droogeheuvel) (Mining Town)	Bulk Infrastructure	-26.192588	27.998607	Construction	Decpartment of Human Settlement
377	New or Replaced Infrastructure Asset	Construction of Roads Mohlakeng Ext 11 (Mining Town)	Construction of roads	-26.2226329	27.6962824	Construction	Decpartment of Human Settlement
378	New or Replaced Infrastructure Asset	Khutsong Ext.3 (Mining Town)	Construction of houses	-26.3307969	27.3175737	Construction	Decpartment of Human Settlement
379	New or Replaced Infrastructure Asset	Kokosi Ext 7	Transfer of Title Deeds	-26.5003297	27.4703209	Construction	Decpartment of Human Settlement
380	New or Replaced Infrastructure Asset	Militery Veterans Housing (Mining Town)	Construction of houses			Construction	Decpartment of Human Settlement
381	New or Replaced Infrastructure Asset	Krugersdorp Innercity Regeneration	Construction of Houses	-26.0963217	27.8076959	Construction	Decpartment of Human Settlement
382	New or Replaced Infrastructure Asset	Krugersdorp	Planning maintenance and repairs on state property	-26.0963217	27.8076959	Construction	Decpartment of Human Settlement
383	New or Replaced Infrastructure Asset	Krugersdorp	Construction of Houses	-26.0963217	27.8076959	Feasibility	Decpartment of Human Settlement
384	New or Replaced Infrastructure Asset	NHBRC (Ekuhruleni)	Housing Enrolment			Construction	Decpartment of Human Settlement
385	New or Replaced Infrastructure Asset	NHBRC Enrolment Fee (Tshwane)	Housing Enrolment			Construction	Decpartment of Human Settlement
386	New or Replaced Infrastructure Asset	Joburg NHBRC enrolment (Various)	Housing Enrolment	-26.2041028	28.0473051	Construction	Decpartment of Human Settlement
387	New or Replaced Infrastructure Asset	OPSCAP	Rectification of houses			Construction	Decpartment of Human Settlement
388	New or Replaced Infrastructure Asset	Sedibeng General NHBRC	Housing Enrolment	-26.6833196	28.2058768	Construction	Decpartment of Human Settlement
389	New or Replaced Infrastructure Asset	NHBRC registration (westrand)	Housing Enrolment			Construction	Decpartment of Human Settlement
390	New or Replaced Infrastructure Asset	Gauteng Partnership Fund (Ekurhuleni) Springs	Construction of Houses	-26.1777025	28.3461948	Construction	Decpartment of Human Settlement
391	New or Replaced Infrastructure Asset	Affordable Rental (Gauteng Partnership Fund (GPF) (U)) (JHB)	Social Housing Development			Construction	Decpartment of Human Settlement
392	New or Replaced Infrastructure Asset	Dobsonville Ext.2 (Joshco (GPF) (U)) (JHB)	Social Housing Development	-26.2233613	27.848726	Construction	Decpartment of Human Settlement

Total	Project Start	Projected Completion date	Development	Funding Source	Programme		nancial Year
Project Cost	date		Corridor			Main Appropriation	Adjusted Appropriation
			Western	Human Settlement Development	Housing Development	7,336	6,102
			Western	Grant Human Settlement Development Grant	Housing Development	2,500	1,000
			Western	Human Settlement Development Grant	Housing Development	20,125	-
9,351			Western	Human Settlement Development Grant	Housing Development	86,461	135,170
-	31 October 2003	Friday, March 31, 17	Western	Human Settlement Development Grant	Housing Development	-	119,793
-	2000		Western	Human Settlement Development Grant	Housing Development	34,500	-
134,890			Western	Human Settlement Development Grant	Housing Development	3,500	3,500
			Western	Human Settlement Development Grant	Housing Development	40,250	27,063
	01 December	Tuesday, March 31, 15	Western	Human Settlement Development Grant	Housing Development	14,673	72,433
	1774		Western	Human Settlement Development Grant	Housing Development	14,833	3,758
			Western	Human Settlement Development Grant	Housing Development	50,000	41,000
			Western	Human Settlement Development Grant	Housing Development	40,500	40,500
28,376			Western	Human Settlement Development Grant	Housing Development	11,500	-
45,521			Western	Human Settlement Development Grant	Housing Development	33,747	19,113
-	22 July 2008	Tuesday, March 31, 15	Western	Human Settlement Development Grant	Housing Development	16,253	20,599
			Western	Human Settlement Development Grant	Housing Development	14,833	-
			Western	Human Settlement Development Grant	Housing Development	20,000	500
	01 March 2003	Friday, March 31, 17	Western	Equitable Share	Housing Development		-
	01 March 2003	Friday, March 31, 17	Western	Equitable Share	Housing Development	6,615	6,615
	01 April 2013	Tuesday, March 31, 15	Eastern	Human Settlement Development Grant	Housing Development	10,000	10,000
	16 May 2008	Friday, March 31, 17	Northern	Human Settlement Development Grant	Housing Development	6,000	6,000
	14 October 2008	Friday, March 31, 17	Central	Human Settlement Development Grant	Housing Development	14,000	14,000
56,194	2000		Various	Human Settlement Development	Housing Development	249,541	248,992
92,398			Southern	Grant Human Settlement Development Grant	Housing Development	2,000	2,000
178,546			Western	Human Settlement Development	Housing Development	2,000	2,000
	01 April 2015	Thursday, March 31, 16	Eastern	Grant Human Settlement Development Grant	Housing Development	42,640	42,640
			Central	Grant Human Settlement Development Grant	Housing Development	6,000	6,000
	01 April 2014	Tuesday, March 31, 20	Central	Human Settlement Development Grant	Housing Development	6,380	6,379

No.	Project Classification	Project name	Project description/ type	GIS Co-	GS Co-	Project	Implementing
			of structure	ordinates	ordinates	status	Department / Agent
393	New or Replaced Infrastructure	Nancefield (Joshco (GPF) (U))	Social Housing Development	(Latitude)	(Longitude)	Construction	Decpartment of Human
394	Asset New or Replaced Infrastructure	(JHB) Pennyville (Toproot Property)	Social Housing Development			Construction	Settlement Decpartment of Human
395	Asset New or Replaced Infrastructure	(GPF) Riverlea (Toproot Property (GPF)	Social Housing Development			Design	Settlement Decpartment of Human
396	Asset New or Replaced Infrastructure	(JHB) Gauteng Partnership Fund (GPF)	Social Housing Development	-26.6833196	28.2058768	Design	Settlement Decpartment of Human
	Asset	(Sedibeng)		-25.6975497 28.1590786			Settlement
397	New or Replaced Infrastructure Asset	Gauteng Partnerhsip Fund (Tshwane)	Mixed Housing Developments			Design	Decpartment of Human Settlement
398	New or Replaced Infrastructure Asset	Gauteng Partnership Fund (GPF) (JHB)	Social Housing Development	-26.2041028	28.0473051	Design	Decpartment of Human Settlement
399	New or Replaced Infrastructure	Gauteng Partnership Fund (GPF)	Social Housing Development	-26.3213939	27.4556388	Design	Decpartment of Human
400	Asset New or Replaced Infrastructure	(Westrand) Roodeport Alex URP Bothlabela Phase 2	Rectification of Houses	-26.1033012	28.0976369	Construction	Settlement Decpartment of Human
401	Asset New or Replaced Infrastructure	Riverlea (Toproof SHI)	Project Phasing Out	-26.2121298	27.9732248	Construction	Settlement Decpartment of Human
402	Asset New or Replaced Infrastructure	Pennyville	Project Phasing Out	-26.2064126	27.9529081	Construction	Settlement Decpartment of Human
403	Asset New or Replaced Infrastructure	Goudrand Ext.4 DRD	Project Phasing Out	-26.1716031	27.8417662	Construction	Settlement Decpartment of Human
404	Asset New or Replaced Infrastructure	Winterveldt/Slovoville	Project Phasing Out	-25.4144615	28.0068979	Construction	Settlement Decpartment of Human
405	Asset New or Replaced Infrastructure	(Completion of Top structure) Bonevolence Trust (Final Claims)	Mixed Housing Developments			Design	Settlement Decpartment of Human
406	Asset	Tsakane Ext. 10		-26.362174	28.357305		Settlement
	New or Replaced Infrastructure Asset	ISUKUIIE EXI. 10	Mixed Housing Developments			Design	Decpartment of Human Settlement
407	New or Replaced Infrastructure Asset	Vlakfontein Portion 35 & 36 Langaville Ext.10	Bulk Infrastructure, Construction of Houses	-26.3806833	27.8868171	Design	Decpartment of Human Settlement
408	New or Replaced Infrastructure Asset	Tamboville Proper Wattville	Mixed Housing Developments	-26.2308347	28.3030886	Design	Decpartment of Human Settlement
409	New or Replaced Infrastructure Asset	Somalia Park	Informal Settlement Upgrading			Construction	Decpartment of Human Settlement
410	New or Replaced Infrastructure Asset	Balmoral Ext. 4 & 5 (Mega - Germiston)	Construction of houses	-26.238402	28.158518	Feasibility	Decpartment of Human Settlement
411	New or Replaced Infrastructure Asset	Delville Ext. 9 Erf 948 (Mega - Germiston)	Bulk Infrastructure	-26.228379	28.1780919	Feasibility	Decpartment of Human Settlement
412	New or Replaced Infrastructure Asset	Dukhatole / Robertstrachen (Mega - Germiston)	Formalise Informal Settlement	-26.22487	28.190333	Feasibility	Decpartment of Human Settlement
413	New or Replaced Infrastructure	Germiston South Erf 808 (Mega Germiston)	Bulk Infrastructure	-26.2258734		Feasibility	Decpartment of Human Settlement
413	Asset New or Replaced Infrastructure	Goodhope (Mega - Germiston)	Formalise Informal Settlement	-26.2258734		Feasibility	Decpartment of Human
414	Asset New or Replaced Infrastructure	Palm Ridge Ext. 9	Mixed Housing Developments			Construction	Settlement Decpartment of Human
415	Asset New or Replaced Infrastructure	Chief Luthuli Ext. 6(Mega)	Formalise Informal Settlement	-26.1609942	28.3840196	Construction	Settlement Decpartment of Human
416	Asset New or Replaced Infrastructure	Akasia Place	Construction of houses			Feasibility	Settlement Decpartment of Human
417	Asset New or Replaced Infrastructure	Vermeulen Point City (GPF)	Social Housing Development			Design	Settlement Decpartment of Human
	Asset	Project (Mega-Tshwane Central) G					Settlement
418	New or Replaced Infrastructure Asset	Thembalihle (GPF)	Social Housing Development			Design	Decpartment of Human Settlement
419	New or Replaced Infrastructure Asset	Expanded Public Works	Mixed Housing Development			Construction	Decpartment of Human Settlement

Total	Project Start	Projected Completion date	Development	Funding Source	Programme		nancial Year
Project Cost	date		Corridor			Main Appropriation	Adjusted Appropriation
	01 April 2014	Tuesday, March 31, 20	Central	Human Settlement Development	Housing Development	6,379	6,379
	01 April 2014	Thursday, March 31, 16	Central	Grant Human Settlement Development Grant	Housing Development	8,293	8,293
	01 April 2014	Tuesday, March 31, 15	Central	Human Settlement Development Grant	Housing Development	7,655	7,655
			Southern	Human Settlement Development Grant	Housing Development	10,003	10,003
			Northern	Human Settlement Development Grant	Housing Development		-
			Central	Human Settlement Development Grant	Housing Development		-
			Western	Human Settlement Development Grant	Housing Development		-
			Central	Human Settlement Development Grant	Housing Development	-	9,400
			Central	Human Settlement Development Grant	Housing Development		-
			Central	Human Settlement Development Grant	Housing Development		-
			Central	Human Settlement Development Grant	Housing Development		-
			Northern	Human Settlement Development Grant	Housing Development		19,098
			Northern	Human Settlement Development Grant	Housing Development	-	1,500
			Eastern	Human Settlement Development Grant	Housing Development		500
			Eastern	Human Settlement Development Grant	Housing Development	-	255
			Eastern	Human Settlement Development Grant	Housing Development	-	1,000
			Eastern	Human Settlement Development Grant	Housing Development	-	2,270
			Eastern	Human Settlement Development Grant	Housing Development		-
			Eastern	Human Settlement Development Grant	Housing Development	-	11,531
			Eastern	Human Settlement Development Grant	Housing Development		-
			Eastern	Human Settlement Development Grant	Housing Development	-	16,782
			Eastern	Human Settlement Development Grant	Housing Development		-
			Eastern	Human Settlement Development Grant	Housing Development		
			Eastern	Human Settlement Development Grant	Housing Development		
			Northern	Human Settlement Development Grant	Housing Development	-	11,095
			Northern	Human Settlement Development Grant	Housing Development	-	31,056
			Central	Human Settlement Development Grant	Housing Development	-	4,993
			Various	EPWP Integrated Grant	Housing Development	-	2,000

No.	Project Classification	Project name	Project description/ type	GIS Co-	GS Co-	Project	Implementing
	-		of structure	ordinates	ordinates	status	Department / Agent
				(Latitude)	(Longitude)		
20	New or Replaced Infrastructure	Tsakane Ext. 22 (Mega) (MV)	Installation of bulk sewer pipeline			Construction	Decpartment of Human
	Asset		and sewer pump station.				Settlement
21	New or Replaced Infrastructure	Clayville 45	Installation of bulk sewer pipeline			Construction	Decpartment of Human
	Asset		and sewer pump station.				Settlement
22	New or Replaced Infrastructure	Boipatong	Construction of houses				
	Asset						
23	New or Replaced Infrastructure	3 X Cosmo City - Phase 2	Bulk Infrastructure	-26.0218177	27.9307584	Construction	Decpartment of Human
	Asset	Malibongwe Ridge (CoJ)					Settlement
Total	for New or Replaced Infrasti	ructure Asset		•	•		
. Up	grading and Additions						

Total f	Total for New or Replaced Infrastructure Asset											
2. Upgrading and Additions												
424	Upgrading and Additions	Thokoza Hostel	Hostel Upgrading, Refurbishment	-26.34071	28.13916	Design	Decpartment of Human					
							Settlement					
425	Upgrading and Additions	Kwa Mazibuko Hostel	Hostel Upgrading, Refurbishment			Design	Decpartment of Human					
							Settlement					
426	Upgrading and Additions	Sotho Hostel	Hostel Upgrading, Refurbishment			Design	Decpartment of Human					
							Settlement					
427	Upgrading and Additions	Nguni Hostel	Hostel Upgrading, Refurbishment			Design	Decpartment of Human					
							Settlement					
428	Upgrading and Additions	Sethokga Hostel	Hostel Upgrading, Refurbishment			Construction	Decpartment of Human					
							Settlement					
429	Upgrading and Additions	Wattville Hostel	Hostel Upgrading, Refurbishment			Design	Decpartment of Human					
							Settlement					
430	Upgrading and Additions	Kwa Thema Hostel	Hostel Upgrading, Refurbishment			Design	Decpartment of Human					
							Settlement					
431	Upgrading and Additions	Evaton Renewal Programme	Urban Renewal Upgrading	-26.4052074	27.9021978	Construction	Decpartment of Human					
		(Evaton Mega)					Settlement					
432	Upgrading and Additions	Sebokeng Hostel (Eradicate)	Hostel Upgrading, Refurbishment	-26.5768466	27.8428651	Design	Decpartment of Human					
400	II b Lalbo	(7640)	we like to be to be			E date	Settlement					
433	Upgrading and Additions	Kwama-Siza (672) (Golden	Mixed Housing Development			Feasibility	Decpartment of Human					
40.4	II le LA Llee	Highway Mega)	u du le Milel de			D .	Settlement					
434	Upgrading and Additions	Kwama-Siza Hostel(672)	Hostel Upgrading, Refurbishment			Design	Decpartment of Human					
405	H P I A I Pr	D. J. J. 1107	Control Control	0/ 5504557	00 010004	E. eleb	Settlement					
435	Upgrading and Additions	Ratanda 1187	Servicing of stands, Construction of Houses	-26.5534557	28.319894	Feasibility	Decpartment of Human Settlement					
436	Unavading and Additions	Ratanda 2287/2261 (Shalimar	Bulk Infrastructure, Servicing of	-26.5534557	28.319894	 Feasibility	Decpartment of Human					
430	Upgrading and Additions	Ridge)	Stands	-20.3334337	20.317074	reusibility	Settlement					
437	Upgrading and Additions	Sebokeng Hostel (2360)	Hostel Upgrading, Refurbishment	-26.5768466	27.8428651	Design	Decpartment of Human					
707	opgrading and Additions	Senorelly Hoster (2000)	nosiei opgidality, ketoloisiililetii	20.3700400	27.0420031	Design	Settlement					
438	Upgrading and Additions	Sebokeng Hostel (Eradicate)	Hostel Upgrading, Refurbishment	-26.5768466	27.8428651	Design	Decpartment of Human					
100	opgituing and Additions	(7640)	nosior opgrading, Koronsishinom	20.37 00 100	27.0120031	Dosign	Settlement					
439	Upgrading and Additions	Sharpville Hostel (Not part of	Hostel Upgrading, Refurbishment	-26.6864257	27.8750976	Feasibility	Decpartment of Human					
,	opgraming and riddinons	the Mega)	Trouble opproaning, troubles into in	201000 1207	2710730770	, casisiii,	Settlement					
440	Upgrading and Additions	Sicelo Shiceka Ext. 5 (Erf 78)	Planning of Houses			Design	Decpartment of Human					
	10 0		· ·				Settlement					
441	Upgrading and Additions	Vereeniging Old Hospital	Construction of Units	-26.5969312	27.9014654	Pre-Feasibility	Decpartment of Human					
							Settlement					
442	Upgrading and Additions	Vereeniging	FLISP	-26.5969312	27.9014654	Construction	Decpartment of Human					
							Settlement					
443	Upgrading and Additions	5 A Bertrams Social Housing	Planning of services	-26.1932105	28.0661762	Construction	Decpartment of Human					
		Project					Settlement					
444	Upgrading and Additions	5 AD Diepkloof Hostel Housing	Hostel Upgrading, Refurbishment	-26.2445833	27.9541894	Feasibility	Decpartment of Human					
		Project					Settlement					
445	Upgrading and Additions	5 AD Dube Hostel Housing Project	Hostel Upgrading, Refurbishment	-26.2385439	27.8926765	Feasibility	Decpartment of Human					
							Settlement					
446	Upgrading and Additions	5 AD Jabulani Hostel Housing	Hostel Upgrading, Refurbishment	-26.2459192	27.857517	Feasibility	Decpartment of Human					
		Project Phase 1					Settlement					
447	Upgrading and Additions	5 AD Jeppe Hostel Housing	Hostel Upgrading, Refurbishment	-26.200355	28.0828218	Construction	Decpartment of Human					
		Project					Settlement					

Total Project Sta		Projected Completion date	Development	Funding Source	Programme		nancial Year
Project Cost	date		Corridor			Main Appropriation	Adjusted Appropriation
			Eastern	Equitable Share	Housing Development	- Appropriation	14,700
			Eastern	Equitable Share	Housing Development	-	18,567
	To be indicated		Southern	Human Settlement Development	Housing Development		619
				Grant			
	To be indicated	To be indicated	Central	Equitable Share	Housing Development	-	60,000
	I			ı		4,452,259	4,294,795
	19 April 2004	Tuesday, March 31, 20	Eastern	Human Settlement Development	Housing Development	54,198	19,730
	01 April 2013	Tuesday, March 31, 20	Eastern	Human Settlement Development Grant	Housing Development	27,874	-
134,489	25 March 2004	Tuesday, March 31, 20	Eastern	Human Settlement Development Grant	Housing Development	-	-
179,270	01 April 2013	Tuesday, March 31, 20	Eastern	Human Settlement Development Grant	Housing Development	26,400	27,067
-	22 December	Tuesday, March 31, 20	Eastern	Human Settlement Development Grant	Housing Development	57,000	15,000
-	17 June 1994	Friday, March 31, 17	Eastern	Human Settlement Development	Housing Development	22,000	9,000
-	22 December	Tuesday, March 31, 20	Eastern	Grant Human Settlement Development	Housing Development	3,000	3,000
62,779	22 July 2008	Tuesday, March 31, 15	Southern	Grant Human Settlement Development	Housing Development	40,000	40,000
-	02 December 2005	Tuesday, March 31, 15	Southern	Grant Human Settlement Development	Housing Development	30,000	5,216
46,631	01 April 2014	Saturday, March 31, 18	Southern	Grant Human Settlement Development	Housing Development	46,640	32,414
-	01 June 1994	Monday, March 31, 14	Southern	Grant Human Settlement Development Grant	Housing Development	-	12,140
93,642	26 July 2004	Thursday, March 31, 16	Southern	Human Settlement Development Grant	Housing Development	5,576	2,000
87,861	26 July 2004	Thursday, March 31, 16	Southern	Human Settlement Development Grant	Housing Development	3,506	14,674
745,917	01 April 2014	Saturday, March 31, 18	Southern	Human Settlement Development Grant	Housing Development	-	
	01 April 2014	Saturday, March 31, 18	Southern	Human Settlement Development Grant	Housing Development	2,000	-
41,103	01 April 2014	Saturday, March 31, 18	Southern	Human Settlement Development Grant	Housing Development	2,000	2,000
	01 June 1994	Monday, March 31, 14	Southern	Human Settlement Development Grant	Housing Development	18,726	18,726
	01 April 2014	Saturday, March 31, 18	Southern	Human Settlement Development Grant	Housing Development	2,500	2,500
	01 January 2005	Friday, March 31, 17	Southern	Equitable Share	Housing Development	-	-
-	30 September	Friday, March 31, 17	Central	Human Settlement Development Grant	Housing Development	2,000	49,628
_	07 February 2008	Monday, March 31, 14	Central	Human Settlement Development Grant	Housing Development	10,000	14,233
43,053	07 February 2008	Monday, March 31, 14	Central	Human Settlement Development Grant	Housing Development	5,900	9,022
	04 February 1999	Monday, March 31, 14	Central	Human Settlement Development Grant	Housing Development	10,225	30,844
662,400	15 July 2009	Friday, March 31, 17	Central	Human Settlement Development Grant	Housing Development	-	

No.	Project Classification	Project name	Project description/ type of structure	GIS Co- ordinates (Latitude)	GS Co- ordinates (Longitude)	Project status	Implementing Department / Agent
448	Upgrading and Additions	5 AD Mapetla Hostel Housing Project	Hostel Upgrading, Refurbishment	-26.2677866	27.8501912	Construction	Decpartment of Human Settlement
449	Upgrading and Additions	5 AD Meadowlands Hostel Housing Project)	Hostel Upgrading, Refurbishment	-26.2302307	27.9000006	Construction	Decpartment of Human Settlement
450	Upgrading and Additions	5 AD Orlando West Hostel Housing Project)	Hostel Upgrading, Refurbishment	-26.2348533	27.9102538	Construction	Decpartment of Human Settlement
451	Upgrading and Additions	5 AD Rethabile LTA Hostel Housing Project (PF)	Hostel Upgrading, Refurbishment			Construction	Decpartment of Human Settlement
452	Upgrading and Additions	5 AD Sepiwe - Dobsonville Hostel Housing Project	Hostel Upgrading, Refurbishment	-26.2233613	27.848726	Construction	Decpartment of Human Settlement
453	Upgrading and Additions	M2 Hostel Re-development (Reatha (U))	Hostel Upgrading, Refurbishment			Feasibility	Decpartment of Human Settlement
454	Upgrading and Additions	Lombardy West	Planning of Units	-26.1148932	28.1100733	Feasibility	Decpartment of Human Settlement
455	Upgrading and Additions	River Park	Rectification of Units	-26.120839	28.126464	Construction	Decpartment of Human Settlement
456	Upgrading and Additions	Jabulani CBD Parcel K	Planning and Construction of units	-26.2459192	27.857517	Construction	Decpartment of Human Settlement
457	Upgrading and Additions	M1 Hostel Re-development	Hostel Upgrading, Refurbishment			Feasibility	Decpartment of Human Settlement
458	Upgrading and Additions	Kibler Park Social Housing Project	Planning of houses	-26.3222248	28.0098257	Feasibility	Decpartment of Human Settlement
459	Upgrading and Additions	3 H Zola Backyard Rental Upgrading BVI and Reandel	Backyard Rental Upgrading	-26.2387589	27.8399346	Construction	Decpartment of Human Settlement
460	Upgrading and Additions	4 D Orlando East Backyard	Backyard Rental Upgrading	-26.2419998	27.9278293	Identification	Decpartment of Human Settlement
461	Upgrading and Additions	3 D Kliptown	Construction of houses	-26.2726	27.88771	Handover	Decpartment of Human Settlement
462	Upgrading and Additions	3 H Zola Backyard Rental Upgrading (Faranani Housing Projects (U))	Backyard Rental Upgrading	-26.2387589	27.8399346	Construction	Decpartment of Human Settlement
463	Upgrading and Additions	3 H Zola Backyard Rental Upgrading (Gochi Trading (U))	Backyard Rental Upgrading	-26.2387589	27.8399346	Construction	Decpartment of Human Settlement
464	Upgrading and Additions	Kudube Hostel-ADI Holdings	Hostel Upgrading, Refurbishment	-25.3702062	28.2468148	Construction	Decpartment of Human Settlement
465	Upgrading and Additions	Zithobeni Hostel / Zithobeni Hoste-SCIP Engeneering	Hostel Upgrading, Refurbishment	-25.782674	28.7212582	Construction	Decpartment of Human Settlement
466	Upgrading and Additions	Mamelodi Hostel(Extended Remedial)	Hostel Upgrading, Refurbishment	-25.7234441	28.4221519	Construction	Decpartment of Human Settlement
467	Upgrading and Additions	Sausville Hostel	Hostel Upgrading, Refurbishment	-25.778672	28.06705	Construction	Decpartment of Human Settlement
468	Upgrading and Additions	Refilwe Hostel / Refilwe Hostel -MIH Holdings	Hostel Upgrading, Refurbishment			Construction	Decpartment of Human Settlement
469	Upgrading and Additions	Atteridgeville Backyard Rental	Backyard Rental Upgrading	-25.7730891	28.0830047	Tender	Decpartment of Human Settlement
470	Upgrading and Additions	Mamelodi Backyard Rental	Backyard Rental Upgrading	-25.7234441	28.4221519	Construction	Decpartment of Human Settlement
471	Upgrading and Additions	Kagiso Old Hostel (2245) (Umzingwane) (48)	Hostel Upgrading, Refurbishment	-26.1629979	27.7871774	Feasibility	Decpartment of Human Settlement
472	Upgrading and Additions	Mohlakeng Two Roomed Hostels (600)	Hostel Upgrading, Refurbishment	-26.2226329	27.6962824	Construction	Decpartment of Human Settlement
473	Upgrading and Additions	Mohlakeng Hostel (350)	Hostel Upgrading, Refurbishment	-26.2226329	27.6962824	Construction	Decpartment of Human Settlement
474	Upgrading and Additions	Mohlakeng Old Hostel	Hostel Upgrading, Refurbishment	-26.2226329	27.6962824	Construction	Decpartment of Human Settlement

Total for Upgrading and Additions

Total	Project Start	Projected Completion date	Development	Funding Source	Programme		nancial Year
Project Cost	date		Corridor			Main	Adjusted
	20 November	Monday, March 31, 14	Central	Human Settlement Development	Housing Development	Appropriation 2,700	Appropriation 2,700
	2000	monady, march 61, 11	Comu	Grant	Troosing Dovolopmon	2,700	2,700
9,874	11 August 2007	Monday, March 31, 14	Central	Human Settlement Development Grant	Housing Development	5,000	5,125
17,638	19 December 2002	Tuesday, March 31, 15	Central	Human Settlement Development Grant	Housing Development	14,900	16,825
-	11 September 2009	Friday, March 31, 17	Central	Human Settlement Development Grant	Housing Development	14,800	43,825
-	31 March 2003	Friday, March 31, 17	Central	Human Settlement Development Grant	Housing Development	2,000	2,000
33,933	19 November 2002	Tuesday, March 31, 15	Central	Human Settlement Development Grant	Housing Development	10,970	16,420
-	01 April 2014	Thursday, March 31, 16	Central	Human Settlement Development Grant	Housing Development	2,000	-
-	01 April 2014	Tuesday, March 31, 15	Central	Human Settlement Development Grant	Housing Development	18,514	30,000
8,700	04 February	Monday, March 31, 14	Central	Human Settlement Development Grant	Housing Development	7,000	-
6,500	19 December 2002	Saturday, March 31, 18	Central	Human Settlement Development Grant	Housing Development	2,966	2,966
-	01 April 2014	Tuesday, March 31, 20	Central	Human Settlement Development Grant	Housing Development	3,076	2,500
-	04 July 2008	Monday, March 31, 14	Central	Human Settlement Development Grant	Housing Development	1,800	2,067
	10 October 2005	Friday, March 31, 17	Central	Human Settlement Development Grant	Housing Development	6,800	-
	01 January 2015	Thursday, March 31, 16	Central	Human Settlement Development Grant	Housing Development	7,000	941
87,740	01 June 2008	Monday, March 31, 14	Central	Human Settlement Development Grant	Housing Development	12,759	11,845
30,111	01 June 2008	Monday, March 31, 14	Central	Human Settlement Development	Housing Development	150	-
1,080	31 March 2003	Friday, March 31, 17	Northern	Human Settlement Development Grant	Housing Development	2,000	-
		Friday, March 31, 17	Northern	Human Settlement Development Grant	Housing Development	10,375	-
		Friday, March 31, 17	Northern	Human Settlement Development Grant	Housing Development	7,500	6,404
		Friday, March 31, 17	Northern	Human Settlement Development Grant	Housing Development	-	-
	08 August 2008	Friday, March 31, 17	Northern	Human Settlement Development Grant	Housing Development	10,125	-
	01 June 2014	Tuesday, May 31, 16	Northern	Human Settlement Development Grant	Housing Development	13,868	29,432
			Northern	Human Settlement Development Grant	Housing Development	11,095	4,558
23,934	06 November 2013		Western	Human Settlement Development Grant	Housing Development	24,150	
	2010		Western	Human Settlement Development Grant	Housing Development	7,000	2,914
			Western	Human Settlement Development Grant	Housing Development		
			Western	Human Settlement Development Grant	Housing Development	11,500	25,000
	I	I	1	1	1	579,593	512,716

No.	Project Classification	Project name	Project description/ type of structure	GIS Co- ordinates (Latitude)	GS Co- ordinates	Project status	Implementing Department / Agent
3. Ref	 urbishment and Rehabilitatio	n		(Latituae)	(Longitude)		
475	Refurbishment and Rehabilitation	Minor Rectification	Rectification of houses			Construction	Decpartment of Human
							Settlement
476	Refurbishment and Rehabilitation	3 D Nomzamo Retaining Walls	Construction of Houses			Construction	Decpartment of Human
							Settlement
477	Refurbishment and Rehabilitation	5 N Tsutsumani Village Social Housing Project	Contruction of units			Design	Decpartment of Human Settlement
478	Refurbishment and Rehabilitation	3 D Jhb Hailstorm Damage - ASEDA PRT (PF) Ph1	Rehabilitation & Refurbishment	-26.2041028	28.0473051	Construction	Decpartment of Human Settlement
479	Refurbishment and Rehabilitation	3 D Kliptown (COJ (H))	Construction of units	-26.2726	27.88771	Construction	Decpartment of Human Settlement
480	Refurbishment and Rehabilitation	5 N Kliptown Golf Course	Rehabilitation & Refurbishment	-26.280617	27.901098	Feasibility	Decpartment of Human Settlement
481	Refurbishment and Rehabilitation	Housing Rectification	Mixed Housing Developments			Construction	Decpartment of Human Settlement
482	Refurbishment and Rehabilitation	Mamelodi Ext 22 (Remedial)	Informal Settlement Upgrading	-25.7234441	28.4221519	Construction	Decpartment of Human
102	Notorial and Notabilitation	(Mega -Tshwane East)	anomal Somomon Sparading	25.7201111	20.1221317	Constitution	Settlement
483	Refurbishment and Rehabilitation	3 D Soshanguve Ext. 8 & 9 (Remedial work)	Informal Settlement Upgrading	-25.4887759	28.085182	Construction	Decpartment of Human Settlement
484	Refurbishment and Rehabilitation	3 D Soshanguve Ext 10	Informal Settlement Upgrading	-25.4887759	28.085182	Construction	Decpartment of Human
		(Remedial work)					Settlement
485	Refurbishment and Rehabilitation	Soshanguve Ext HH,JJ R & S (Remedial Work)	Informal Settlement Upgrading	-25.5226464	28.1005726	Construction	Decpartment of Human Settlement
486	Refurbishment and Rehabilitation	Slovoville Remedial	Informal Settlement Upgrading			Construction	Decpartment of Human Settlement
487	Refurbishment and Rehabilitation	Slovoville	Accruals/ Informal Settlements Upgrading			Construction	Decpartment of Human Settlement
488	Refurbishment and Rehabilitation	Hailstorm Damage	Rehabilitation & Refurbishment			Construction	Decpartment of Human Settlement
489	Refurbishment and Rehabilitation	Sewer Rehabilitation Project - Bekkersdal (Mining Town)	Sewer Rehabilitation	-26.2821607	27.7036143	Construction	Decpartment of Human Settlement
490	Refurbishment and Rehabilitation	Emergency Housing Assistance	Rehabilitation & Refurbishment	-26.1777025	28.3461948	Construction	Decpartment of Human
491	Refurbishment and Rehabilitation	(Ekuhruleni) Hail Damage 3 D Jhb Hailstorm Damage	Rehabilitation & Refurbishment	-26.2363219	27.8062304	Construction	Settlement Decpartment of Human
771	Reforms and Rendminuted	Doornkop - Contractor to be appointed (H) (JHB)	Kondollindion & Kololoishindii	20.2000217	27.0002304	Constituction	Settlement
492	Refurbishment and Rehabilitation	3 D Jhb Hailstorm Damage	Rehabilitation & Refurbishment	-26.236252	27.800203	Construction	Decpartment of Human
		Lufhereng - Contractor to be					Settlement
		appointed (H)(JHB)					
493	Refurbishment and Rehabilitation	3 D Jhb Hailstorm Damage Naledi - Contractor to be	Rehabilitation & Refurbishment	-26.2574817	27.8282121	Construction	Decpartment of Human Settlement
		appointed (H)(JHB)					
494	Refurbishment and Rehabilitation	3 D Jhb Hailstorm Damage Thubelisha - Contractor to be	Rehabilitation & Refurbishment			Construction	Decpartment of Human Settlement
		appointed (H)(JHB)					
495	Refurbishment and Rehabilitation	Disaster Fund	Construction of Houses			Construction	Decpartment of Human
496	Refurbishment and Rehabilitation	Hailstorm Hamanskraal	Rehabilitation & Refurbishment	-25.4120326	28.2672801	Construction	Settlement Decpartment of Human
		(Rectification of 1662 X3 Houses)					Settlement
497	Refurbishment and Rehabilitation	Hailstorm Soshanguve (Rectification of 1662 X3	Rehabilitation & Refurbishment	-25.5226464	28.1005726	Construction	Decpartment of Human Settlement
		Houses)					
498	Refurbishment and Rehabilitation	Hailstorm Mamelodi (Rectification of 1662 X3	Rehabilitation & Refurbishment	-25.7234441	28.4221519	Construction	Decpartment of Human Settlement

Total	Project Start	Projected Completion date	Development	Funding Source	Programme		nancial Year
Project Cost	date		Corridor			Main Appropriation	Adjusted Appropriation
-	02 April 2016	Thursday, April 1, 21	Eastern	Human Settlement Development	Housing Development	-	-
-	01 September	Tuesday, March 31, 15	Central	Human Settlement Development Grant	Housing Development	15,915	-
20,576	06 December 2004	Thursday, March 13, 14	Central	Human Settlement Development Grant	Housing Development	900	900
261,079	01 April 2014	Tuesday, March 31, 15	Central	Human Settlement Development Grant	Housing Development	1,500	1,587
-	01 February 2013	Friday, March 31, 17	Central	Human Settlement Development Grant	Housing Development	10,000	12,000
	01 July 2007	Monday, March 31, 14	Central	Human Settlement Development Grant	Housing Development	11,500	941
	08 December 1998	Friday, March 31, 17	Northern	Human Settlement Development Grant	Housing Development	-	-
43,364	14 November 2000	Friday, March 31, 17	Northern	Human Settlement Development Grant	Housing Development	13,868	14,293
97,202	29 November 2011	Monday, September 30, 13	Northern	Human Settlement Development Grant	Housing Development	-	771
	01 December 2012	Monday, September 30, 13	Northern	Human Settlement Development Grant	Housing Development	-	4,325
38,466	09 February 2004	Monday, March 31, 14	Northern	Human Settlement Development Grant	Housing Development	6,934	6,314
275,959	28 October 2005	Friday, March 31, 17	Northern	Human Settlement Development Grant	Housing Development	10,000	-
-	29 October 2005	Saturday, April 1, 17	Northern	Human Settlement Development Grant	Housing Development	13,868	-
109,647			Western	Human Settlement Development Grant	Housing Development	85,000	40,487
			Western	Human Settlement Development Grant	Housing Development	31,197	35,342
	01 April 2015	Thursday, March 31, 16	Eastern	Human Settlement Development Grant	Housing Development	12,000	12,000
	01 April 2014	Tuesday, March 31, 15	Central	Human Settlement Development Grant	Housing Development	12,000	12,000
	01 April 2014	Tuesday, March 31, 15	Central	Human Settlement Development Grant	Housing Development	6,000	6,000
	01 April 2014	Tuesday, March 31, 15	Central	Human Settlement Development Grant	Housing Development	5,000	5,000
	01 April 2014	Tuesday, March 31, 15	Central	Human Settlement Development Grant	Housing Development	2,500	2,500
			Various	Human Settlement Development	Housing Development	2,500	2,500
			Northern	Grant Human Settlement Development Grant	Housing Development		-
			Northern	Human Settlement Development Grant	Housing Development		-
			Northern	Human Settlement Development Grant	Housing Development	-	78,745

No.	Project Classification	Project name	Project description/ type	GIS Co-	GS Co-	Project	Implementing
			of structure	ordinates	ordinates	status	Department / Agent
				(Latitude)	(Longitude)		
499	Refurbishment and Rehabilitation	Hailstorm Hammanskraal	Rehabilitation & Refurbishment	-25.4120326	28.2672801	Construction	Decpartment of Human
		(Rectification of 1662 X3					Settlement
		Houses)					
500	Refurbishment and Rehabilitation	Hailstorm Soshanguve	Rehabilitation & Refurbishment	-25.5226464	28.1005726	Construction	Decpartment of Human
		(Rectification of 1662 X3					Settlement
		Houses)					
501	Refurbishment and Rehabilitation	3 D Hailsstorm Damage -	Rehabilitation & Refurbishment			Construction	Decpartment of Human
		Lufhereng (Mabkol Projects)					Settlement
		Phase 1					
502	Refurbishment and Rehabilitation	3 D Hailstorm Damage -	Rehabilitation & Refurbishment			Construction	Decpartment of Human
		Doornkop - Phase 2 (SJL					Settlement
		BUILDING CONSTRUCTION (FI))					
503	Refurbishment and Rehabilitation	3 D Hailstorm Damage -	Rehabilitation & Refurbishment			Construction	Decpartment of Human
		Doornkop - Phase 3 (JR Sekwele					Settlement
		& Associates Distributors) FI					
504	Refurbishment and Rehabilitation	3 D Hailstorm Damage Lufhereng	Rehabilitation & Refurbishment			Construction	Decpartment of Human
		-Aseda PRT (PF					Settlement

total for keturbishment and kenabilitat

					-	
4.	Μc	unt	enance	and	Ke	pairs

	michanico una ricpuns						
505	Maintenance and Repairs	State Asset Maintenance	Maintenance and Repairs of State			Maintance	Decpartment of Human
		(Ekurhuleni)	Property				Settlement
506	Maintenance and Repairs	Ekurhuleni Extended Discvount	Transfer of Housing Properties	-26.1777025	28.3461948	Construction	Decpartment of Human
		Benefit Scheme (EEDBS)					Settlement
		(Ekurhuleni)					
507	Maintenance and Repairs	Regulisation Adardi (Tshwane)	Bulk Services			Construction	Decpartment of Human
							Settlement
508	Maintenance and Repairs	Asset/Property Maintenance	Maintenance and Repairs of State	-25.6975497	28.1590786	Maintance	Decpartment of Human
		(Tshwane)	Property				Settlement
509	Maintenance and Repairs	Sedibeng ADARDI	Rectification of Houses	-26.6833196	28.2058768	Construction	Decpartment of Human
							Settlement
510	Maintenance and Repairs	Joburg Region Enhanced	Transfer of Housing Properties	-26.2041028	28.0473051	Construction	Decpartment of Human
		Extended Discount Benefit					Settlement
		Scheme (EEDBS)					
511	Maintenance and Repairs	Assest Maintenance (JHB)	Maintenance and Repairs of State	-26.2041028	28.0473051	Maintance	Decpartment of Human
			Property				Settlement

Total for Maintenance and Repairs

Total for New or Replaced Infrastructure Asset

Total for Upgrading and Additions

Total for Refurbishment and Rehabilitation

Total for Maintenance and Repairs

Total for Human Settlements Budget

Total	Project Start	Projected Completion date	Development	Funding Source	Programme	2015/16 Fir	nancial Year
Project Cost	date		Corridor			Main	Adjusted
						Appropriation	Appropriation
			Northern	Human Settlement Development Grant	Housing Development	-	56,156
			Northern	Human Settlement Development Grant	Housing Development	-	29,576
			Central	Human Settlement Development Grant	Housing Development	-	4,735
			Central	Human Settlement Development Grant	Housing Development	-	5,928
			Central	Human Settlement Development Grant	Housing Development	-	16,672
			Central	Human Settlement Development Grant	Housing Development		2,042
						240,682	350,814
	•						•
	01 April 2015	Thursday, March 31, 16	Eastern	Human Settlement Development	Housing Assets and	5,000	7,084
				Grant	Property Maintenance		
	01 April 2015	Thursday, March 31, 16	Eastern	Human Settlement Development Grant	Housing Assets and Property Maintenance	15,000	15,000
12,498		Friday, March 31, 17	Northern	Human Settlement Development Grant	Housing Assets and Property Maintenance	10,000	10,000
12,498	31 March 2003	Friday, March 31, 17	Northern	Human Settlement Development Grant	Housing Assets and Property Maintenance	1,500	22,167
	21 February 1997	Tuesday, March 31, 15	Southern	Human Settlement Development Grant	Housing Assets and Property Maintenance	5,000	255
			Central	Human Settlement Development Grant	Housing Assets and Property Maintenance	21,000	112,470
			Central	Human Settlement Development Grant	Housing Assets and Property Maintenance	40,000	40,000
						97,500	206,976
						4,452,259	4,294,795
						579,593	512,716
						240,682 97,500	350,814 206,976
						5,370,034	5,365,301
						3,370,034	3,303,301

Adjusted Estimates of Capital Expenditure

VOTE 9

DEPARTMENT OF ROADS AND TRANSPORT

Infrastructure to be appropriated by Vote

Responsible MEC

Administering department

Accounting officer

R2 028 675 000

MEC for Roads and Transport

Department of Roads and Transport

Head of Department

Table 1: Summary of Infrastructure Allocation

Categories		2015/16 Financial year					
	Main Appropriation	Adjusted Appropriation	Decrease	Increase			
	R′000	R′000	R′000	R′000			
New or Replaced Infrastructure Asset	121,316	127,513	(21,783)	27,980			
Upgrading and Additions	564,948	409,742	(205,207)	50,001			
Refurbishment and rehabilitation	674,299	736,607	(94,121)	156,429			
Maintenance and Repairs	668,112	754,813	(116,087)	202,788			
Total	2,028,675	2,028,675	(437,198)	437,198			

STRATEGIC OVERVIEW OF INFRASTRUCTURE PROGRAMME

Strategic overview

The infrastructure programme of the department is guided by the following departmental strategic priorities:

- To provide a balanced and equitable road network; and
- To plan, regulate and facilitate the provision of public and freight transport services.

Legislative mandate

Core legislation that regulates the department's activities include the following:

- Skills Development Act, 97 of 1998;
- · Occupational Health and Safety Act, 181 of 1993;
- Standards Act, 29 of 1993 and in particular the associated National Building Regulations;
- Architectural Profession Act, 44 of 2000;
- · Construction Industry Development Board, 38 of 2000;
- Engineering Profession Act, 46 of 2000;
- Landscape Architectural Profession Act, 45 of 2000;
- Project and Construction Management Professions Act, 48 of 2000;
- Property Valuers Profession Act, 47 of 2000; and
- Quantity Surveyors Profession Act, 49 of 2000.

2. REVIEW OF THE 2015/16 FINANCIAL YEAR

In 2015/16 financial year, a budget of R2 billion was allocated towards addressing the Road and Transport infrastructure needs. Of the R2 billion allocated, R121 million was allocated for the construction on new roads and transport facilities, R564 million for the upgrading of the existing road and transport facilities to cater for the new or increasing demands, R674 million for the rehabilitation and refurbishment of existing roads and R668 million for the maintenance of existing roads. Section below provides details on each infrastructure category.

In 2015/16 financial year, a budget of R674 million was allocated for the rehaibilitation of existing roads. The budget has been adjusted upwards to R736 million to accommodate the projects that have progressed more than planned.

- P3-6: Rehabilitation of road P3-6 (N12) between Gauteng North-West boarder (57.56km) and road P186 (90.78km). This road provides a major route from Johannesburg towards North West Province including Potchefstroom and Klerksdorp in the central corridor. The project is located between road P186/1 and N12 at the border of North West and Gauteng Provinces. It also serves as a collector/distributor for the rural areas and towns along the route. The project entails the rehabilitation of the single carriageway road between the border, P111/1 and the dual carriageway road from P111/1 to P186/1. The contractor is busy with layer works and overall construction work is at 86percent. The project duration is 24 months as per contract. However, the project is ahead of schedule and will be completed 5 months before the actual contract completion date. In addition the project will be completed within project cost, during the adjustment period more funds are required to boost the contractors cash flow. The project employed and empowered local subcontractors
- Rehabilitation of road P6/1 (R25) Kempton Park to Bronkhorstspruit. The project is located between Bronkhorstspruit and road P6/1 (R25) within the Northern Corridor. The road is a single carriageway provincial road linking Gauteng Province and Limpopo Province. Traffic volumes on the road are relatively high and include a high volume of heavy vehicles. Project is complete with 296 000.00m2 (40km) of road surfaced. The project employed and empowered 10 local subcontractors.
- The Rehabilitation of road P186/1 (9,54km). The project is located in Johannesburg, between road P186/1 and the N12 at the border of North West Province. P3/6 provides a major route from Johannesburg towards North West Province including Potchefstroom and Klerksdorp. It is located in the Central Corridor. The project entails the rehabilitation of the single carriageway road between the border and road P111/1 and the dual carriageway road from P111/1 to P186/1. It also serves as a collector/distributor for the rural areas and towns along the route. The project has been practically completed with 141 192.00m2 (19.08km) of road surfaced. The fence on the median which formed part of the scope was vandalised by the community. The contractor will have to redo the fence with a different specification that will minimise the risk of vandalism before a completion certificate can be issued.
- P158/2 (N14) and P39/1- Rehabilitation of road P158/1 (N14) from Diepsloot (20.7km) to Hendrik Potgieter intersection (41.49km) Phase 1. The project cuts through City of Johannesburg Metropolitan and Mogale City Local Municipalities within the Central Corridor. The route is an inter-urban freeway that serves as a transport corridor between Gauteng and North West Provinces The project involves the rehabilitation of road P158/2 (N14) from Diepsloot (20.7km) to Hendrik Potgieter Intersection (41.49km). The contractor is busy with layerworks and overall construction work is at 25percent progress.
- P39/1 Rehabilitation of road P39/1 (Erasmia to Krugersdorp). The project involves the rehabilitation of 23,6km in road P39-1 (Route M26 and sections of routes R511 and R114) which is situated in the Westrand Municipality. It is located in the Northern Corridor. The construction commences at the R55 (7,5km), proceeds to R511 to the intersection in R114 (24,0km). Further, the road spans from Pretoria to Krugersdorp. The contractor has commenced with layer works and overall construction work is at 90percent. The contractor is behind schedule because of the abnormal rainfall, relocation of Telkom and Eskom services, redesigning of intersections and building of new accesses for businesses and farm owners and the inferior material on site hence the need to import commercial material. Extension of time claimed and approval of increase in contract amount was warranted to mitigate the above challenges. The new completion date has been extended to 09 December 2015.

In 2015/16 finanial year, a budget of R469 million was allocated for the upgrading of existing roads to reduce the congestion. The budget for the upgrading of existing roads and facilities has been adjusted downwards to R360 million. The downwards adjustment is because of the delays in the relocation of Telkom services and community protests resulting from subcontractors appointments and labour issues.

D1027-The Upgrading and Rehabilitation of Cedar road (D1027) from 2.95km Valley road to 5.93km Runnymead road – Phase 1. The project is located in Sunninghill, Sandton and entails upgrading of Cedar road to a dual carriageway within the Central Corridor. The proposed construction forms part of access to Steyn City Development. The road construction will consist of storm water drainage and services provision of approximately 2,4km. The contractor has commenced with layerworks and overall construction work is at

45percent. Delays were experienced due to community protests regarding territorial fights over the appointment of subcontractors

- K133 (P4-1): Upgrading from single to dual carriageway of road K133 (P4-1) Nederveen rd (R103) from Leondale(fordsdick Rd)(R554) to Barry Marias Rd. This project involves the construction of road P4-1 (Nederveen road) between Van Dyk road (P58-1) and Diana road (P140 -1) in Ekurhuleni. The project is aimed at improving accessibility for future developments in the Vosloorus; Leondale and Southern Ekurhuleni areas. The route also forms part of a Strategic Public Transport Network providing access from areas South/East of the city of Johannesburg. It also provides an alternative link between Johannesburg and Heidelberg. The total scope involves the dualising of 8.2km of an existing single carriageway. The contractor has surfaced 16.4kms of road of which is estimated at 98percent complete. The project is however behind schedule because of the delay in the relocation of Telkom services.
- K57: Upgrading from single to dual carriageway of Road K57 (R82 (P1/1)) from Walkerville to De Deur-Phase 1B. This project involves the construction of a dual carriageway of road R82/K57 (P1/1) from road D77 Eikenhof to D1073 in walkerville. The project will provide an alternative link between Johannesburg and Vereeniging including access to existing and future developments around Walkerville; Eikenhoff and De Deur. It also forms part of the maize belt. The total scope involves the dualising of 4.58km of an existing single carriageway. The project is located in the Sedibeng Municipality. The contractor is busy with layerworks, progress to date is at 78percent. The Contractor (Protech Khutele) was liquidated. The department has signed the agreement with the Liquidators to cede the contract to a new contractor. The completion date was granted until the 29th of October 2015 to cover the 4 months that was lost due to liquidation. However, the Contractor has further delayed due to the relocation of Eskom services. The Contractor has submitted an extension of time claim until March 2016 to accommodate Eskom's programme to relocate services.
- K46: Upgrading from single to dual carriageway of Road K46 (P79/1) William Nicol from Fourways to PWV 5 Phase 1. The project involves the upgrading of Road K46 (William Nicol) into a dual carriageway road starting in the vicinity of Fourways and ending at PWV5 north of the Jukskei River. The project is currently on construction stage and is being implemented by Steyn City Developments, under an agreement with the Department of Roads and Transport. The project is complete.
- K46 (P79-1): Upgrading from single to dual carriageway of Road K46 (P79-1)William Nicol from PWV5 to Diepsloot/N14 - Phase 2.The road will provide a link between Diepsloot and Johannesburg. It will also act as access for existing and future developments along its corridor. It forms part of the Central corridor. The project involves the dualisation of an existing 7.2km single carriageway between PWV5 and Diepsloot. The contractor has just been appointed to commence with the upgrading.
- K54: Mamelodi (Tsamaya Rd) to R104 Pretoria Bronkhorstspruit Rd.The project involves the construction
 of a single carriage way for K54 (from K22 to K69). K54 is located in Mamelodi, Tshwane Metropolitan
 Municipality. The road forms part of the Northern corridor. Tsamaya road is between R21 and West Rand.
 A memorandum of agreement has been entered into between the DRT and the Developer. The project is in
 progress.
- Non Motorised Transport infrastructure is also being developed to support the ongoing Shovakalula project
 wherein as part of the learner transport programme, the department is distributing bicycles to learners who
 walk more than 3km to school. The procurement of 3000 bicycles is in progress.
- The construction of walkways and bicycle lanes in Winterveldt's were subjected to a number of community upheavals. Of the 7 projects, 4 are complete, 2 still in progress and 1 contractor was terminated due to non-performance.
- Temba Driver Licence Testing centre (DLTC) is situated in within the City of Tshwane and was closed for
 construction purposes. The upgrading of the testing track was completed and the construction of the building
 is 98 percent complete. It is anticipated that the project will be completed by end of November 2015. A total
 of 34 temporary jobs were created. Implementation of the project delayed due to local labour unrest and
 additional works (as a result of the water ingress).
- Mabopane Driver Licence Testing centre is situated within the City of Tshwane and centre is currently
 operational. The upgrading of the testing track was completed. The upgrading of the building entailed

construction of a new DLTC section and refurbishment of the existing Motor Vehicle Registering Authority (MVRA). The DLTC section is complete; overall progress for both these sections is 97 percent complete. The MVRA section is still incomplete as a result of the court case between National Department of Transport and TASIMA on the deployment of the eNatis system. The implication of this is that, the contractor cannot be given full access to the MVRA section as the facility is still operational and the staff is unable to relocate to the new DLTC section due to unavailability of eNatis. A total of 32 temporary jobs were created. It is anticipated that a sectional handover will be done (DLTC & part MVRA) end of November 2015 whilst the Department continues to engage with NDoT and RTMC to resolve the eNatis matter.

In 2015/16 financial year, a budget of R121 million was allocated for the construction of new facilities and roads. The budget has been adjusted upwards to R127 million. the addional budget is mainly to complete the construction of the Vereeniging Intermodal Facility this fianancial year.

- The Kagiso Driver Licence Testing Centre is situated in Mogale City. The project entails construction of a new DLTC. The project is 75percent complete. The Project also experienced local labour unrest as well as the slow pace by contractor in completing some works. It is anticipated that construction will be completed by December 2015. The project has thus far created 13 temporary jobs.
- Sebokeng Driver Licence Testing centre is situated in Sedibeng District Municipality. It will serve as a prototype
 model for all new DLTCs that will be established in the future. The contractor has been appointed and site
 establishment completed. The project will be completed in the 2016/17 financial year.
- Vereeniging Intermodal Facility is situated in Sedibeng District Municipality and is planned for completion
 this financial year. Operations have migrated to the completed temporary facility on the northern side of the
 station. Though marred with construction challenges the project is being fast tracked for partial operation
 before rainy seasons.
- Transport Operating Licence Administrative Bodies (TOLAB) projects (Tshwane, Germiston and Sedibeng). The
 department effected shifts during the first quarter of the financial year in order to accommodate the anticipated
 invoices for the Tshwane and Sedibeng facilities. Furthermore, an additional amount was allocated Germiston
 TOLAB to settle the retention payment that is due in November 2015.

In 2015/16 financial year, a budget of R668 million was allocated for the maintenance and repairs of existing roads. The budget has been adjusted upwards to R754 million to re-gravel the existing roads.

All the sub-programmes within the maintenance category which include Road Infrastructure Strategy for South
Africa (RISFA), supply of materials as well as the construction fleet have been progressing well. The only
delay was experienced within the regravelling programme as a result of insufficient resourses, and this was
addressed by shifting resources within the infrastructure programme to address all the issues. The regravelling
is palnned to commence within the third quarter in all the regions.

In 2015/16 financial year, a budget of R13 million was allocated for planning systems which include the route determination and Gauteng Transport Modelling Centre (GTMC). The route determinations that were planned for the current financial year have been finallised. The budget has been adjusted upwards from R13 million to R18 million to complete route determinations before the end of the year.

2.1 Success Highlights

- The piloting of the open tender system (Cedar Road and K46 Phase 2) which aims to promote transparency
 of the procurement process to award bids through fair competition in GPG while ensuring compliance with
 Supply Chain Management rules and regulations.
- Completion of the rehabilitation of road P6/1 (R25) Kempton Park to Bronkhorstspruit
- P3-6: Rehabilitation of road P3-6 (N12) between Gauteng North-West boarder (57.56km) and road P186 (90.78km) which is planned for completion 5 months earlier than planned.

2.2 Mid-Year performance of the portfolio

In 2015/16 financial year, a budget of R2 billion was allocated towards addressing the Road and Transport infrastructure needs. Some projects within the programme experienced delays. The delays experienced includes the inclement weather condition, poor performance of contractors, relocation of services and community protest as a result of sub-contracting and labour issues. However other projects have performed well to an extent that construction duration have been brought forward. The department then had to reprioritise the resources to the projects that are performing more than planned.

The department is in the process of developing a social facilitation strategy that would be uniform across all municipalities that will go a long way in assisting with some of the subcontracting and local labour issues that have had detrimental effect to the projects.

Overview per Development Corridor

In 2015/16 financial year, the budget per development corridor was split in line with the table 2 below: The budget for the central, northern and western corridors has been adjusted upwards whilst the budget for the eastern, sourthen and projects that are cutting across various corridors adjusted downwards. The details of the upwards and downwards adjustment is discussed in the section 2.3 below.

Table 2: Budget per Development Corridor

Development Corridor		2015/16 Financial year						
	Main Appropriation	Adjusted Appropriation	Decrease	Increase				
	R′000	R′000	R′000	R′000				
Central Corridor	469,590	508,226	(127,474)	166,110				
Cutting Across	655,288	641,130	(121,195)	107,037				
Eastern Corridor	141,684	115,181	(48,582)	22,079				
Northern Corridor	419,221	429,406	(58,239)	68,424				
Southern corridor	287,794	272,139	(59,025)	43,370				
Western Corridor	55,098	62,593	(22,683)	30,178				
Total	2,028,675	2,028,675	(437,198)	437,198				

2.3 Performance per corridor

Central Development Corridor:

In 2015/16 financial year, a budget of R470 million was allocated towards the central development corridor, this has been adjusted upwards to R508 million. The upwards adjustment is mainly because of the rehabilitation of road P3-6 (N12) between Gauteng North-West boarder and road P186 which is now planned for completion 5 months ealier.

Table 3: Central Development Corridor

Development Corridor	2015/16 Financial year						
	Main Appropriation	Adjusted Appropriation	Decrease	Increase			
	R′000	R′000	R′000	R′000			
New or Replaced Infrastructure Asset	11,800	16,208	(5,000)	9,408			
Upgrading and Additions	136,101	98,280	(62,040)	24,219			
Refurbishment and rehabilitation	321,689	393,738	(60,434)	132,483			
Total	469,590	508,226	(127,474)	166,110			

Eastern Development Corridor:

In 2015/16 financial year, a budget of R142 million is allocated towards the eastern development corridor, this has been adjusted downwards to R115 million. The downwards adjustment is because of the delay in the relocation of Telkom services which affected the upgrading from single to dual carriageway of road K133 (P4-1) Nederveen rd (R103) from Leondale(fordsdick Rd)(R554) to Barry Marias Rd.

Table 4: Eastern Development Corridor

Development Corridor		2015/16 Fi	nancial year	
	Main Appropriation	Adjusted Appropriation	Decrease	Increase
	R′000	R′000	R′000	R′000
Upgrading and Additions	123,184	75,752	(48,582)	1,150
Refurbishment and rehabilitation	10,500	11,000		500
Maintenance and Repairs	8,000	28,429		20,429
Total	141,684	115,181	(48,582)	22,079

Northern Development Corridor:

In 2015/16 financial year, a budget of R419 million is allocated towards the northern development corridor, this has been adjusted upwards to R429 million. The upwards adjustment is mainly for the regravelling of existing roads.

Table 5: Northern Development Corridor

Development Corridor		2015/16 Fi	nancial year	
	Main Appropriation	Adjusted Appropriation	Decrease	Increase
	R′000	R′000	R′000	R′000
New or Replaced Infrastructure Asset	29,170	21,400	(12,100)	4,330
Upgrading and Additions	37,760	35,190	(13,052)	10,482
Refurbishment and rehabilitation	336,291	316,650	(33,087)	13,446
Maintenance and Repairs	16,000	56,166		40,166
Total	419,221	429,406	(58,239)	68,424

Projects Spanning Across Various Corridor:

In 2015/16 financial year, a budget of R655 million is allocated towards the projects that are cutting across various development corridors, this has been adjusted downwards to R641 million.

Table 6: Projects Spanning Across Various Development Corridor

Development Corridor		2015/16 Fi	nancial year	
	Main Appropriation	Adjusted Appropriation	Decrease	Increase
	R′000	R'000	R′000	R′000
New or Replaced Infrastructure Asset	4,562	4,562		
Upgrading and Additions	18,555	19,047	(4,508)	5,000
Refurbishment and rehabilitation	3,119	2,519	(600)	
Maintenance and Repairs	629,052	615,002	(116,087)	102,037
Total	655,288	641,130	(121,195)	107,037

Western Development Corridor:

In 2015/16 financial year, a budget of R55 million is allocated towards the western development corridor, this has been adjusted upwards to R63 million. The upwards adjustment is mainly for the regravelling of existing roads.

Table 7: Western Development Corridor

		2015/16 Financial year							
Development Corridor	Main Appropriation	Adjusted Appropriation	Decrease	Increase					
	R′000	R′000	R′000	R′000					
New or Replaced Infrastructure Asset	19,198	17,415	(1,783)						
Upgrading and Additions	25,200	4,300	(20,900)						
Refurbishment and rehabilitation	2,700	12,700		10,000					
Maintenance and Repairs	8,000	28,178		20,178					
Total	55,098	62,593	(22,683)	30,178					

Southern Development Corridor:

In 2015/16 financial year, a budget of R288 million is allocated towards the sourthern development corridor, this has been adjusted downwards to R272 million. The downwards adjustment is mainly because of the relocation of Eskom services that delayed the upgrading of R82 phase 2-Old Vereeniging road between Walkerville and Vereeniging (De Deur).

Table 8: Southern Development Corridor

Development Corridor		2015/16 Fi	nancial year	
	Main Appropriation	Adjusted Appropriation	Decrease	Increase
	R′000	R′000	R′000	R′000
New or Replaced Infrastructure Asset	56,586	67,928	(2,900)	14,242
Upgrading and Additions	224,148	177,173	(56,125)	9,150
Maintenance and Repairs	7,060	27,038		19,978
Total	287,794	272,139	(59,025)	43,370


Cedar Road (Stormwater pipe)



P 186/1 – N12 towards soweto



R25 (Road between Kempton Park and Bronkhospruit)





No.	Project Classification	Project name	Project description/ type of structure	GIS Co-ordinates (Latitude)	GS Co-ordinates (Longitude)	Project status	Implementing Department / Agent
1	Upgrading and Additions	K46 William Nicol (Phase 1) Proclamation of road	Road reserve proclamation and			Design	Roads & Transport
2	New or Replaced	reserve: Fourways to PWV 5 K77: Gauteng Highlands: Elizabeth Rd to K154	Detail Design Road reserve proclamation and	-26.17735	28.334928	Design	Roads & Transport
3	New or Replaced	(Phase 1). Detail design & Land Proclamation K54 Tsamaya Ave to P154-1(K22), (SPTN). Detail	Detail Design Road reserve proclamation and	-25.701205	28.419009	Design	Roads & Transport
4	Infrastructure Asset Upgrading and Additions	design & Land proclamation K69: Lynwood road to Mamelodi (SPTN). Detail	Detail Design Detail Design	-25.77281	28.352161	Design	Roads & Transport
5	Upgrading and Additions	design & Land proclamation BMS (IMPL of bridge Mana	BMS - Designs for repairs and maintenance of bridges	-	-	Tender	Roads & Transport
6	Upgrading and Additions	K57 (P1-1) (R82) from De Deur	Road reserve proclamation and Detail Design	Duplicate with project no 85	Duplicate with project no 85	Design	Roads & Transport
7	New or Replaced	K11 between Golden Highway to P1-1 (R82): EIA, detail design, tend doc & Land Proclamation	Road reserve proclamation and Detail Design	-26.567342	27.906922	Design	Roads & Transport
8	Upgrading and Additions	P4-1 Nederveen rd (R103) from Leondale, fordsdick Rd (R554 to Barry Marias Rd). Access amendments and Land Proclamation	Road reserve proclamation	-26.145786	28.39575	Design	Roads & Transport
9	Upgrading and Additions	K46 William Nicol Phase 2) from PWV5 to Diepsloot/N14: EIA, Detail, tend doc & Land proclamation	Implementation of Roller compacted concrete as trial test	-26.17714	28.313035	Design	Roads & Transport
10	Upgrading and Additions	K154: Gauteng Highlands: Detail design of K154 and upgrade of D1313 (Phase 1)	Road reserve proclamation and Detail Design	-26.406176	27.967667	Design	Roads & Transport
11	Upgrading and Additions	D1814 between (P2-5) K14 and D483 (Rayton) : Testing of Roller compacted concrete & Ultra Thin Concrete material	Road reserve proclamation and Detail Design	-26.561005	27.873231	Design	Roads & Transport
12	Upgrading and Additions	K148: Intersection with N3. Detail Design & Tender documentation & Land proclamation	Detail Design	-26.393105	28.255014	Design	Roads & Transport
13	Upgrading and Additions	K97 (P1-3)Pretoria N4/-Bonaccord to Winterveld	Road reserve proclamation and Detail Design	-25.66675	28.198342	Design	Roads & Transport
14	Upgrading and Additions	K101 From Rooihuiskraal off ramp to New road	Road reserve proclamation and Detail Design	-26562872	27.934073	Design	Roads & Transport
15	New or Replaced Infrastructure Asset	K16 new road between Watloo and Mamelodi	Road reserve proclamation and Detail Design	-25.718216	28.340088	Tender	Roads & Transport
16	Upgrading and Additions	K101: Upgrading of intersection K101 and K58	Road reserve proclamation and Detail Design	-26.673522	28.106001	Design	Roads & Transport
17	New or Replaced Infrastructure Asset	K198: New road from Leratong to Corlett Drive (Witpoortjie)	Road reserve proclamation and Detail Design	-26.170503	27.8235889	Tender	Roads & Transport
18	Upgrading and Additions	K170: Interchange at N1-19 and Golden Highway: Access to Evaton and Sebokeng	Detail design for rehabilitation	-26.420897	27.876844	Tender	Roads & Transport
19	Upgrading and Additions	D1511 and D51 - rehab of access roads to Tembisa	Detail design for rehabilitation	-25.943378	27.974717	Design	Roads & Transport
20	Maintenance and Repairs	P158/2 (N14) Light Rehabilitation Phase 2	Detail design for rehabilitation			Design	Roads & Transport
21	Upgrading and Additions	K33 Realingment. Land compensation	Realingment and Land compensation			Design	Roads & Transport
22	Refurbishment and rehabilitation	P41/1 (R42 Nigel to Springs 20.97km)	Detail design for rehabilitation	-26.452441	28.14152	Design	Roads & Transport
23	New or Replaced Infrastructure Asset	K6: K207 to N1 to K139 Preliminary Design	Preliminary Design	-25.6047556	28.264998	Design	Roads & Transport
24	New or Replaced Infrastructure Asset	K86 (NWRD) K169/K169-PWV3	Preliminary Design	-26.145786	28.39575	Tender	Roads & Transport
25	Upgrading and Additions	K94: N12 to K109 Preliminary Design	Preliminary Design	-26.17714	28.313035	Tender	Roads & Transport
26	New or Replaced Infrastructure Asset	PWV17: K54 to PWV 6 Preliminary Design	Preliminary Design	-25.858244	28.411676	Design	Roads & Transport
27	New or Replaced Infrastructure Asset	K11: K47 to K77 Preliminary Design	Preliminary Design	-26.561005	27.873231	Tender	Roads & Transport

Total Project Cost	Project Start date	Projected Completion	Development Corridor	Funding Source	Corridors	Programme	2015/16 Fi	inancial Year
		date					Main Appropriation	Adjusted Appropriation
			Central	Equitable Share	Central Corridor	Transport Infrastructure	-	1,000
3,000	30-Jul-12	31-Mar-14	Western	Equitable Share	Western Corridor	Transport Infrastructure	2,098	2,098
11,500	9-Jul-13	31-Mar-15	Northern	Equitable Share	Northern Corridor	Transport Infrastructure	11,500	12,200
3,253	6-Sep-12	31-Mar-14	Northern	Equitable Share	Northern Corridor	Transport Infrastructure	1,000	4,800
-	-		Southern	Equitable Share	Southern corridor	Transport Infrastructure	3,000	500
-	-	-	Southern	Equitable Share	Southern corridor	Transport Infrastructure	2,000	
5,125	28-Sep-11	30-Jun-15	Southern	Equitable Share	Southern corridor	Transport Infrastructure	3,000	100
			Eastern	Equitable Share	Eastern Corridor	Transport Infrastructure	-	850
			Central	Equitable Share	Central Corridor	Transport Infrastructure	16,000	16,000
1,772	30-Jul-12	31-Mar-14	Northern	Equitable Share	Northern Corridor	Transport Infrastructure	800	800
			Western	Equitable Share	Western Corridor	Transport Infrastructure	2,000	2,000
5,491	11-Aug-14	11-Feb-16	Northern	Equitable Share	Northern Corridor	Transport Infrastructure	3,000	4,500
2,000	9-Jul-13	30-Jun-15	Northern	Equitable Share	Northern Corridor	Transport Infrastructure	1,000	1,000
			Central	Equitable Share	Central Corridor	Transport Infrastructure	2,000	8,700
-	-	-	Northern	Equitable Share	Northern Corridor	Transport Infrastructure	3,500	1,500
			Central	Equitable Share	Central Corridor	Transport Infrastructure	2,500	2,500
-	-	-	Central	Equitable Share	Central Corridor	Transport Infrastructure	2,000	-
-	-	-	Central	Equitable Share	Central Corridor	Transport Infrastructure	1,000	100
			Eastern	Equitable Share	Eastern Corridor	Transport Infrastructure	1,000	1,000
			Northern	Equitable Share	Northern Corridor	Transport Infrastructure	-	210
			Eastern	Equitable Share	Eastern Corridor	Transport Infrastructure	1,200	1,200
1,998	31-0ct-14	31-Jul-15	Eastern	Equitable Share	Eastern Corridor	Transport Infrastructure	3,000	3,000
3,090	6-Feb-15	30-Nov-15	Northern	Equitable Share	Northern Corridor	Transport Infrastructure	2,970	3,200
-	-	-	Northern	Equitable Share	Northern Corridor	Transport Infrastructure	3,000	500
-	-	-	Central	Equitable Share	Central Corridor	Transport Infrastructure	3,000	500
7,283	10-Ѕер-14	31-Mar-16	Central	Equitable Share	Central Corridor	Transport Infrastructure	3,000	4,000
-	-	-	Northern	Equitable Share	Northern Corridor	Transport Infrastructure	3,200	500

No.	Project Classification	Project name	Project description/ type of structure	GIS Co-ordinates (Latitude)	GS Co-ordinates (Longitude)	Project status	Implementing Department / Agent
28	New or Replaced	K109 (New RD) Dale to K27 (NEW)	Road reserve proclamation and			Tender	Roads & Transport
	Infrastructure Asset		Detail Design				·
29	New or Replaced Infrastructure Asset	K97 (P1-3) R101: Phase 2: Upgrading of K97 from N4 southwards to Wonderboom (K14) (Pyramid Freight hub)	Road reserve proclamation and Detail Design	-25.682797	28.19342	Tender	Roads & Transport
30	Upgrading and Additions	K60: K58 - K105 Detail Design	Road reserve proclamation and Detail Design	-25.809993	28.328216	Tender	Roads & Transport
31	Upgrading and Additions	K50 (D321) between K69 and Pretoria East hospital: Upgrading: review preliminary design, detail design and draft tender documents	Road reserve proclamation and Detail Design			Design	Roads & Transport
32	Upgrading and Additions	K54: Amendment of preliminary design for construction of expressway from PwV17 to N4 to R21	Road reserve proclamation and Detail Design	-25.809993	28.328216	Tender	Roads & Transport
33	Upgrading and Additions	P1-1 from De Deur to Vereeniging: Upgrading of road to a dual carriageway	Road reserve proclamation and Detail Design	-26562872	27.934073	Tender	Roads & Transport
34	Upgrading and Additions	K105: Upgrading to dual from K60 (Tembisa access) to Kempton Park Civic	Road reserve proclamation and Detail Design	-26.053635	28.247302	Tender	Roads & Transport
35	Upgrading and Additions	K11: Construction of Randfontein bypass Mogale City to Western Area from K198 to Mohlakeng	Road reserve proclamation and Detail Design	-26.149275	27.71436	Tender	Roads & Transport
36	Upgrading and Additions	K122: new road south of Naturena from road K45 (golden highway) Nance field to P1/2 - R82 (Vereeniging road) one carriageway	Road reserve proclamation and Detail Design	-26.303211	27.965213	Tender	Roads & Transport
37	Refurbishment and rehabilitation	P103-1 (Cosmos City) North West of Johannesburg between N14 and N1	Detail design for rehabilitation	-26.014209	27.938839	Design	Roads & Transport
38	Refurbishment and rehabilitation	P73-1 N12 to R558 (Witkoppen)	Detail design for rehabilitation			Design	Roads & Transport
39	Refurbishment and rehabilitation	D1884 reseal of road Heidelberg west between D478 and P243-1	Detail design for rehabilitation	-26.673522	28.106001	Design	Roads & Transport
40	Refurbishment and rehabilitation	P126-1 Ruimsig between Ontdekkers road and P16-1 Tarlton	Detail design for rehabilitation	-26.062778	27.696422	Design	Roads & Transport
41	Refurbishment and rehabilitation	D483 R515 Between Bapsfontein and Cullinan from P6-1 to D713	Detail design for rehabilitation	-25.829324	28.517742	Design	Roads & Transport
42	Refurbishment and rehabilitation	K111 reseal of road (Tembisa)	Detail design for rehabilitation	-25.989616	28.190569	Design	Roads & Transport
43	Refurbishment and rehabilitation	K29 between K31 and North west Border	Detail design for rehabilitation			Design	Roads & Transport
44	Upgrading and Additions	Upgrade of facilities (roads lab and Plan room	Detail design			Design	Roads & Transport
45	Refurbishment and rehabilitation	P241 / D405 (R554) Lenasia to Swartkoppies ave Alberton	Detail design for rehabilitation	-26.332692	27.883393	Design	Roads & Transport
46	Upgrading and Additions	Gauteng Road Atlas	Detail design for rehabilitation	-	-	Design	Roads & Transport
47	Refurbishment and rehabilitation	P122/1 Phase 2 (Tembisa) (K105)	Detail design for rehabilitation	-25.9009	28.247251	Design	Roads & Transport
48	Refurbishment and rehabilitation	P249/1 Phase 2 (between D420 and P39-1)	Maintenance, Upgrade and Installation of Provincial Traffic Signals	-25.866557	28.011624	Design	Roads & Transport
49	Refurbishment and rehabilitation	P39/1 Phase 3 Rehabilitation	Counting systems and HSWIM devices	-25.943378	27.974717	Design	Roads & Transport
50	Maintenance and Repairs	Traffic Signals Maintenance	Maitenance of Weighing facilities	N/A	N/A	Construction	Roads & Transport
51	Maintenance and Repairs	Specialized Traffic Surveying Services	Road Safety Inspections and intersection Capacity Improvement	N/A	N/A	Construction	Roads & Transport

Total Project Cost	Project Start date	Projected Completion	Development Corridor	Funding Source	Corridors	Programme	2015/16 Fi	nancial Year
·		date					Main Appropriation	Adjusted Appropriation
			Central	Equitable Share	Central Corridor	Transport	3,050	3,050
-	-	-	Northern	Equitable Share	Northern Corridor	Infrastructure Transport Infrastructure	2,500	100
-	-	-	Northern	Equitable Share	Northern Corridor	Transport Infrastructure	1,000	100
			Western	Equitable Share	Western Corridor	Transport Infrastructure	1,500	1,500
-	-	-	Central	Equitable Share	Central Corridor	Transport Infrastructure	2,000	500
-	-	-	Central	Equitable Share	Central Corridor	Transport Infrastructure	-	-
-	-	-	Central	Equitable Share	Central Corridor	Transport Infrastructure	2,000	100
-	-	-	Western	Equitable Share	Western Corridor	Transport Infrastructure	3,000	100
-	-	-	Southern	Equitable Share	Southern corridor	Transport Infrastructure	3,000	100
1,611	9-Dec-14	30-Nov-15	Northern	Equitable Share	Northern Corridor	Transport Infrastructure	-	2,000
			Northern	Equitable Share	Northern Corridor	Transport Infrastructure	3,000	3,000
2,692	9-Dec-14	30-Nov-15	Eastern	Equitable Share	Eastern Corridor	Transport Infrastructure	2,000	2,500
1,661	9-Dec-14	30-Nov-15	Central	Equitable Share	Central Corridor	Transport Infrastructure	260	1,460
3,165	9-Dec-14	30-Nov-15	Northern	Equitable Share	Northern Corridor	Transport Infrastructure	2,500	4,000
1,392	9-Dec-14	30-Nov-15	Eastern	Equitable Share	Eastern Corridor	Transport Infrastructure	3,500	3,500
			Northern	Equitable Share	Northern Corridor	Transport Infrastructure	750	750
			Central	Equitable Share	Central Corridor	Transport Infrastructure	9,800	-
2,538	9-Dec-14	30-Nov-15	Central	Equitable Share	Central Corridor	Transport Infrastructure	3,500	3,500
465	1-Jun-15	30-Sep-15	Northern	Equitable Share	Northern Corridor	Transport Infrastructure	800	800
2,235	9-Dec-14	30-Nov-15	Eastern	Equitable Share	Eastern Corridor	Transport Infrastructure	2,000	2,000
4,441	9-Dec-14	30-Nov-15	Northern	Equitable Share	Northern Corridor	Transport Infrastructure	3,500	3,500
2,255	12-Dec-14	31/10/2015	Northern	Equitable Share	Northern Corridor	Transport Infrastructure	3,500	3,500
13,424	1-Apr-15	31-Mar-16	Various	Equitable Share	Cutting Across	Transport Infrastructure	13,424	13,424
19,093	1-Feb-13	1-Feb-16	Various	Equitable Share	Cutting Across	Transport Infrastructure	7,027	7,027

No.	Project	Project name	Project description/ type	GIS	GS	Project	Implementing
	Classification		of structure	Co-ordinates	Co-ordinates	status	Department /
				(Latitude)	(Longitude)		Agent
52	Maintenance and	Maintenance of provincial weigh bridges	Road Safety Inspections Service	26 03′09.97″S	27 48′ 51.16″E	Construction	Roads & Transport
	Repairs		Capacity Improvement	26 00′ 43.79″S	28 26′ 01.52″E		
				26 33′ 56.93″S	27 59′ 43.53″E		
				25 42′ 41.39″S	28 04′.58″E		
53	Upgrading and Additions	K154 phase 1-Spine Road to the Gauteng Highlands Developments	Upgrade from single to dual carriageway	26,44068	28,02737	Complete	Roads & Transport
54	Upgrading and Additions	K46 Phase 1- William Nicole between Witkoppen	Upgrade from single to dual	-26.06399	28.02432	Complete	Roads & Transport
J4	opyruality and Additions	and PWV5 (Jukskei River)	carriageway	-20.00077	20.02432	Complete	Kodus & Italispori
55	Upgrading and Additions	K46 Phase 2- William Nicole between PWV5	Upgrade from single to dual	25,973215	28,014692	Tender	Roads & Transport
	3	(Jukskei River) and Diepsloot	carriageway		.,.		
56	Upgrading and Additions	R82 (P1/1) Old Vereeniging road phase	Upgrade from single to dual	-26.42001	27.95712	Complete	Roads & Transport
		1- Old Vereeniging Road between Eikenhoff and	carriageway				
		Walkerville					
57	Upgrading and Additions	P4-1-Nederveen Rd (R103) from Leondale Forsdick	Widening of existing road	-26.2909	28.27852	Construction	Roads & Transport
Γ0	Harris Para and A Utype	Rd (R554) to Barry Marias Rd (R21)	House to form on all to a fine	07.40001	07.05710	Contraction	D. I. O. T.
58	Upgrading and Additions	R82 phase 2-Old Vereeniging road between Walkerville and Vereeniging (De Deur)	Upgrade from gravel to surface	-26.42001	27.95712	Construction	Roads & Transport
59	Upgrading and Additions	K54 From Mamelodi(Tsamaya Rd) to R104 Pta	Upgrade from single to dual	25,697433	28,412725	Design	Roads & Transport
		Bronkhrt rd: (See also GRAVEL RDS PROGRAMME	carriageway				
/0	Harris Para and A Utype	Gravel part 3,8km) one carriageway	D. Burgara for the control of	05 010440	00 005111	D. t.	D. I. O. T.
60	Upgrading and Additions	K50 (Garsfontein Road)	Dualization of existing carriageway including bridge construction	25,818449	28,305111	Design	Roads & Transport
61	Upgrading and Additions	Rehabilitation and upgrading of Witkoppen road	Upgrade from gravel to surface	-26.03239	28.03537	Complete	Roads & Transport
		(P70/1) between Megawatt park and Sunninghill					
62	Refurbishment and	hospital R25 (26km) Phase 2 Kempton Park to	Rehabilitating of existing road	-25.80959	28.7505	Complete	Roads & Transport
02	rehabilitation	Bronkhorspriut	Kenabilialing of existing road	-23.00737	20.7 303	Complete	Konas & Italishoti
63	Refurbishment and	P39/1(15km) (Erasmia to Krugersdorp)	Rehabilitating of existing road	-25.8255	28.0641	Construction	Roads & Transport
	rehabilitation	Total territorial and territor					
64	Refurbishment and	P39/1(25km) (Laudium to Dieps)	Rehabilitating of existing road			Design	Roads & Transport
	rehabilitation						
65	Refurbishment and	D1027 (Cedar Rd)	Rehabilitating of existing road	-26.00865	27.99175	Construction	Roads & Transport
	rehabilitation						
66	Refurbishment and	ROAD D1511 BETWEEN INTERSECTION WITH DALE	Rehabilitating of existing road	-25.98746	28.15531	Complete	Roads & Transport
/7	rehabilitation	AND ALLEN ROADS D51 (8.96km)	Tinks Bulletiisseiner of enimine and	2/ 10102/	27 [01071	Cl-t-	D1- 0 T
67	Refurbishment and rehabilitation	ROAD P186/1 BETWEEN ROADS P3/6 AND N1 (9.54km)	Light Rehabilitation of existing road	26,181036	27,501971	Complete	Roads & Transport
68	Refurbishment and	Rehabilitation of Road P39/1 (R55) between	Rehabilitating of existing road	25,873072	28,029028	Complete	Roads & Transport
00	rehabilitation	Laudium and Atteridgeville	Nonabilitating of oxising road	23,070072	20,027020	Complete	Rodds & Hallsport
69	Refurbishment and	P158/2 (N14) and P39/1: Light Rehabilitation	Rehabilitating of existing road	-25.92083	28.01238	Construction	Roads & Transport
	rehabilitation	of Road P158/2 (N14) and P39/1 between					
		P158/2 (km 20.7) to Pinehaven Interchange					
		(Muldersdrift) Phase 1					
70	Refurbishment and	P3-6: Rehabilitation of Road P3-6 (N12) from	Rehabilitating of existing road	-26.30417	27.88392	Construction	Roads & Transport
71	rehabilitation	P111-1 (R50) to North West border	District of the second	07.00170	07 / 401	Constant	D. I. O. T.
71	Upgrading and Additions	D1726: Ugrading of Road D1726 (Tarlton Road)	Rehabilitating of existing road	-26.08173	27.6421	Complete	Roads & Transport
		between Road P16-1 and Randfontein Municipality Boundary					
72	Refurbishment and	D1726: Ugrading of Road D1726 (Tarlton Road)	Rehabilitating of existing road	-26.08173	27.6421	Design	Roads & Transport
	rehabilitation	between Road P16-1 and Randfontein Municipality	g or onlying rout			200.911	saas a manopon
		Boundary					
73	Refurbishment and	BRIDGE NO: 1728 (NEW ECE PROJECT)	Repairs to Damaged Bridge	26,302805	27,903818	Tender	Roads & Transport
	rehabilitation						
74	Refurbishment and	The Rehabilitation and Addressing of Road	Rehabilitating sinkhole	-26.245402	27.410714	Tender	Roads & Transport
	rehabilitation	R500(Sinkhole) (NEW ECE PROJECT)					

Total Project Cost	Project Start date	Projected Completion	Development Corridor	Funding Source	Corridors	Programme	2015/16 Fi	inancial Year
• • • • • • • • • • • • • • • • • • • •		date					Main Appropriation	Adjusted Appropriation
2,200	1-Apr-13	11-Jun-16	Various	Equitable Share	Cutting Across	Transport Infrastructure	1,420	1,420
25,200	27-Jun-12	28-Aug-15	Southern	Equitable share	Southern corridor	Transport Infrastructure	-	550
320,000	11-Sep-11	31-Mar-15	Central	Equitable share	Central Corridor	Transport Infrastructure	10,751	20,270
585,000	1-Nov-15	1-Jan-18	Central	Equitable share	Central Corridor	Transport Infrastructure	48,790	33,910
193,000	17-Jan-12	16-Jul-13	Southern	Equitable share	Southern corridor	Transport Infrastructure	-	5,000
261,000	1-Jun-13	1-0ct-15	Eastern	Equitable share	Eastern Corridor	Transport Infrastructure	112,984	72,402
307,000	30-Sep-13	1-Nov-15	Southern	Equitable share	Southern corridor	Transport Infrastructure	199,898	151,173
186,150	1-Jan-16	30-Mar-19	Southern	Equitable share	Southern corridor	Transport Infrastructure	16,000	16,000
38,300	1-Dec-13	30-Nov-16	Northern	Equitable share	Northern Corridor	Transport Infrastructure	10,000	100
56,700	16-May-14	12-Dec-14	Central	Equitable share	Central Corridor	Transport Infrastructure	6,700	13,700
216,000	21-Nov-13	20-Sep-15	Northern	Equitable share	Northern Corridor	Transport Infrastructure	51,314	42,542
373,000	8-Jul-13	7-Jul-15	Northern	Equitable share	Northern Corridor	Transport Infrastructure	143,000	152,946
			Northern	Equitable share	Northern Corridor	Transport Infrastructure	-	-
96,149	8-Jul-13	7-Jul-15	Central	Equitable share	Central Corridor	Transport Infrastructure	97,500	78,358
44,800	7-May-15	18-Mar-16	Central	Equitable share	Central Corridor	Transport Infrastructure	3,120	2,467
120,000	5-Jul-14	30-Jul-15	Central	Equitable share	Central Corridor	Transport Infrastructure	60,809	20,170
51,500	9-Jul-14	25-Feb-15	Northern	Equitable share	Northern Corridor	Transport Infrastructure	6,227	2,397
295,076	5-May-15	8-Dec-16	Northern	Equitable share	Northern Corridor	Transport Infrastructure	119,500	100,015
386,000	4-Jul-14	30-Mar-16	Central	Equitable share	Central Corridor	Transport	156,500	277,783
56,651	12-Jun-13	26-Aug-14	Western	Equitable share	Western Corridor	Infrastructure Transport Infrastructure	2,700	-
			Western	Provincial Roads Maintenance Grant	Western Corridor	Transport Infrastructure	2,700	2,700
10,000	1-Jan-16	26-Mar-16	Central	Equitable share	Central Corridor	Transport Infrastructure	-	10,000
10,000	1-Jan-16	26-Mar-16	Western	Equitable share	Western Corridor	Transport Infrastructure	-	10,000

No.	Project Classification	Project name	Project description/ type of structure	GIS Co-ordinates (Latitude)	GS Co-ordinates (Longitude)	Project status	Implementing Department / Agent
75	Maintenance and	STREET LIGHTS MAINT&UPGRAD(EOMR)	Street lights	N/A	N/A	On-going	Roads & Transport
76	Repairs Maintenance and	STORMWATER(BRIDGE&CULVERT(EOMR)	Culvets/Bridges	N/A	N/A	On-going	Roads & Transport
77	Repairs Maintenance and	STORMWATER(BRIDGE&CULVERT(EOMR)	Culvets/Bridges	N/A	N/A	On-going	Roads & Transport
78	Repairs Maintenance and	OUTS ROURDMAINTCLAS 1 & 2 (EOMR)	Road - Tarred	N/A	N/A	On-going	Roads & Transport
79	Repairs Maintenance and	OUTS ROURDMAINTCLAS 1 & 2 (EOMR)	Road - Tarred	N/A	N/A	On-going	Roads & Transport
80	Repairs Maintenance and	OUTS ROUT RDMAINTCLAS 3 (EOMR)	Road - Tarred	N/A	N/A	On-going	Roads & Transport
81	Repairs Maintenance and	OUTS ROUT RDMAINTCLAS 3 (EOMR)	Road - Tarred	N/A	N/A	On-going	Roads & Transport
82	Repairs Maintenance and	OUTS ROURDMAINTCLAS 5 & 6 (EOMR)	Road - Tarred	N/A	N/A	On-going	Roads & Transport
83	Repairs Maintenance and	PROF ENGIN SERVCLASS 1 & 2RDS (EOMR)	Road - Tarred	N/A	N/A	On-going	Roads & Transport
84	Repairs Maintenance and	PROF ENGIN SERV CLASS 3 (EOMR)	Road - Tarred	N/A	N/A	On-going	Roads & Transport
85	Repairs Maintenance and	PROF ENGINSERVCLASS 5 & 6 (EOMR)	Road - Tarred	N/A	N/A	On-going	Roads & Transport
86	Repairs Maintenance and	RIFSA ROUTINE RDS CLASS 4 (EIMR)	Road - Tarred	N/A	N/A	On-going	Roads & Transport
87	Repairs Maintenance and	RAMS(EOMR)	Road - Tarred	N/A	N/A	On-going	Roads & Transport
88	Repairs Maintenance and Repairs	BENONI REGION REGRAVELLING OF GRAVEL ROADS	Road - Gravel	N/A	N/A	On-going	Roads & Transport
89	Maintenance and Repairs	BENONI REGION REGRAVELLING OF GRAVEL ROADS	Road - Gravel	N/A	N/A	On-going	Roads & Transport
90	Maintenance and Repairs	BRONKHORSTSPRUIT REGION REGRAVELLING OF GRAVEL ROADS	Road - Gravel	N/A	N/A	On-going	Roads & Transport
91	Maintenance and Repairs	BRONKHORSTSPRUIT REGION REGRAVELLING OF GRAVEL ROADS	Road - Gravel	N/A	N/A	On-going	Roads & Transport
92	Maintenance and Repairs	TSHWANE REGION REGRAVELLING OF GRAVEL ROADS	Road - Gravel	N/A	N/A	On-going	Roads & Transport
93	Maintenance and Repairs	TSHWANE REGION REGRAVELLING OF GRAVEL ROADS	Road - Gravel	N/A	N/A	On-going	Roads & Transport
94	Maintenance and Repairs	VEREENIGING REGION REGRAVELLING OF GRAVEL ROADS	Road - Gravel	N/A	N/A	On-going	Roads & Transport
95	Maintenance and Repairs	VEREENIGING REGION REGRAVELLING OF GRAVEL ROADS	Road - Gravel	N/A	N/A	On-going	Roads & Transport
96	Maintenance and Repairs	KRUGERSDORP REGION REGRAVELLING OF GRAVEL ROADS	Road - Gravel	N/A	N/A	On-going	Roads & Transport
97	Maintenance and Repairs	KRUGERSDORP REGION REGRAVELLING OF GRAVEL ROADS	Road - Gravel	N/A	N/A	On-going	Roads & Transport
98	Maintenance and Repairs	CONTR FLT PLANT-EQUIP SUP(EOMR)	Plant and Machinery.	N/A	N/A	On-going	Roads & Transport
99	Maintenance and Repairs	FUEL FOR PLANT(EIMR)	Plant and Machinery.	N/A	N/A	On-going	Roads & Transport
100	Maintenance and Repairs	LICENSING OF PLANT(EIMR)	Plant and Machinery.	N/A	N/A	On-going	Roads & Transport
101	Maintenance and Repairs	PLANT HIRE	Plant and Machinery.	N/A	N/A	On-going	Roads & Transport
102	Maintenance and Repairs	PURCHASING OF NEW PLANT(EOMR)	Plant and Machinery.	N/A	N/A	On-going	Roads & Transport

Total Project Cost	Project Start date	Projected Completion	Development Corridor	Funding Source	Corridors	Programme	2015/16 Fi	nancial Year
·		date					Main Appropriation	Adjusted Appropriation
20,000	1-Apr-15	31-Mar-16	Various	Equitable share	Cutting Across	Transport Infrastructure	2,000	2,000
7,838	1-Apr-15	31-Mar-16	Various	Equitable share	Cutting Across	Transport Infrastructure	10,120	3,841
4,162	1-Apr-15	31-Mar-16	Various	Provincial Roads Maintenance Grant	Cutting Across	Transport Infrastructure	4,162	-
388,620	1-0ct-13	30-Sep-17	Various	Provincial Roads Maintenance Grant	Cutting Across	Transport Infrastructure	70,000	114,706
10,130	1-0ct-13	30-Sep-17	Various	Equitable share	Cutting Across	Transport Infrastructure	-	10,130
245,853	1-0ct-13	30-Sep-17	Various	Provincial Roads Maintenance Grant	Cutting Across	Transport Infrastructure	87,399	87,399
47,201	1-0ct-13	30-Sep-17	Various	Equitable Share	Cutting Across	Transport Infrastructure	-	47,201
450,000	1-0ct-13	30-Sep-17	Various	Provincial Roads Maintenance Grant	Cutting Across	Transport Infrastructure	150,000	130,000
37,602	1-0ct-13	30-Sep-17	Various	Provincial Roads Maintenance Grant	Cutting Across	Transport Infrastructure	16,500	14,528
39,416	1-0ct-13	30-Sep-17	Various	Provincial Roads Maintenance Grant	Cutting Across	Transport Infrastructure	15,000	11,740
36,527	1-0ct-13	30-Sep-17	Various	Provincial Roads Maintenance Grant	Cutting Across	Transport Infrastructure	14,800	8,738
12,500	1-Apr-15	31-Mar-16	Various	Provincial Roads Maintenance Grant	Cutting Across	Transport Infrastructure	12,500	6,500
28,654	1-Sep-14	30-Sep-17	Various	Provincial Roads Maintenance Grant	Cutting Across	Transport Infrastructure	18,000	14,500
18,000	1-Dec-15	30-May-16	Eastern	Provincial Roads Maintenance Grant	Eastern Corridor	Transport Infrastructure	8,000	11,450
14,086	1-Dec-15	30-May-16	Eastern	Equitable share	Eastern Corridor	Transport Infrastructure	-	16,979
11,000	1-Dec-15	30-May-16	Northern	Provincial Roads Maintenance Grant	Northern Corridor	Transport Infrastructure	8,000	11,000
14,085	1-Dec-15	30-May-16	Northern	Equitable share	Northern Corridor	Transport Infrastructure	-	16,978
11,000	1-Dec-15	30-May-16	Northern	Provincial Roads Maintenance Grant	Northern Corridor	Transport Infrastructure	8,000	11,000
14,085	1-Dec-15	30-May-16	Northern	Equitable share	Northern Corridor	Transport Infrastructure	-	16,978
12,200	1-Dec-15	30-May-16	Southern	Provincial Roads Maintenance Grant	Southern corridor	Transport Infrastructure	7,060	10,060
14,085	1-Dec-15	30-May-16	Southern	Equitable share	Southern corridor	Transport Infrastructure	-	16,978
12,000	1-Dec-15	30-May-16	Western	Provincial Roads Maintenance Grant	Western Corridor	Transport Infrastructure	8,000	11,200
14,085	1-Dec-15	30-May-16	Western	Equitable share	Western Corridor	Transport Infrastructure	-	16,978
35,000	1-Apr-15	31-Mar-16	Various	Equitable share	Cutting Across	Transport Infrastructure	29,000	29,000
20,000	1-Apr-15	31-Mar-16	Various	Equitable share	Cutting Across	Transport Infrastructure	20,000	17,000
2,500	1-Apr-15	31-Mar-16	Various	Equitable share	Cutting Across	Transport Infrastructure	2,200	1,606
6,000	1-Apr-15	31-Mar-16	Various	Equitable share	Cutting Across	Transport Infrastructure	5,000	5,000
40,000	1-Apr-15	31-Mar-16	Various	Equitable share	Cutting Across	Transport Infrastructure	40,000	24,611

No.	Project Classification	Project name	Project description/ type of structure	GIS Co-ordinates (Latitude)	GS Co-ordinates (Longitude)	Project status	Implementing Department / Agent
103	Refurbishment and	P249/1(10K(FRM HARTES2DIEPS(EORR	Plant and Machinery.	-25.886736	28.026665	Retention	Roads & Transport
104	rehabilitation Maintenance and	MANIFACT & SUPLY ROAD SIGN(EIMR)	Road - Tarred	N/A	N/A	On-going	Roads & Transport
105	Repairs Maintenance and	MANIFACT & SUPPLY ROAD SIGN(EIMR)	Road - Tarred	N/A	N/A	On-going	Roads & Transport
106	Repairs Maintenance and	SUPPLY SAFETY CLOTH & EQUIP(EIMR)	Road - Tarred	N/A	N/A	On-going	Roads & Transport
107	Repairs Maintenance and	SUPPLY & ERECT GUARDRAILS (EIMR)	Road - Tarred	N/A	N/A	On-going	Roads & Transport
108	Repairs Maintenance and	SUPPLY BRIDGE RAILS (EIMR)	Road - Tarred	N/A	N/A	On-going	Roads & Transport
109	Repairs Maintenance and	SUPPLY FENCING MAT(EIMR)	Road - Tarred	N/A	N/A	On-going	Roads & Transport
110	Repairs Maintenance and	SUPPLY G1 G5&G7 MAT(EOMR)	Road - Tarred	N/A	N/A	On-going	Roads & Transport
111	Repairs Maintenance and	SUPPLY HERBISID PESTIS(EIMR)	Road - Tarred	N/A	N/A	On-going	Roads & Transport
112	Repairs Maintenance and	SUPPLY MAINT PLANT EQUIP(EOMR)	Road - Tarred	N/A	N/A	On-going	Roads & Transport
113	Repairs Maintenance and	SUPPLY MANHOLE GRFTS(EIMR)	Road - Tarred	N/A	N/A	On-going	Roads & Transport
114	Repairs Maintenance and	TRM CONTRCT ROADS MAKING(EOMR)	Road - Tarred	N/A	N/A	On-going	Roads & Transport
115	Repairs Maintenance and	TRM CONTRCT ROADS MAKING(EOMR)	Road - Tarred	N/A	N/A	On-going	Roads & Transport
116	Repairs Maintenance and	SUPPLY OF CONCRETE(EIMR)	Road - Tarred	N/A	N/A	On-going	Roads & Transport
117	Repairs Maintenance and	TRM CONTRCT DILUTED EMULSI(EOMR)	Road - Tarred	N/A	N/A	On-going	Roads & Transport
118	Repairs Maintenance and Repairs	SUPPLY OF BITUMEN RELATED PRODUCTS	Road - Gravel	N/A	N/A	On-going	Roads & Transport
119	Maintenance and Repairs	SUPPLY ERECT KM MARKERS (EIMR)	Road - Tarred	N/A	N/A	On-going	Roads & Transport
120	Maintenance and Repairs	SUPPLY MAINT CRACK SEAL(EIMR)	Road - Gravel	N/A	N/A	On-going	Roads & Transport
121	Refurbishment and rehabilitation	NOOITGEDACHT PHASE 2(EOUA)	Road - Tarred			Design	Roads & Transport
122	Refurbishment and rehabilitation	EPWP	Road - Tarred	N/A	N/A	On-going	Roads & Transport
123	Upgrading and Additions	Route Determination for Strategic Road network	Planning of infrastructure	N/A	N/A	Tender	Roads & Transport
124	Upgrading and Additions	Gauteng Transport Modelling Centre (GTMC)	Prioritising infrastructure	N/A	N/A	On-going	Roads & Transport
125	Upgrading and Additions	Gauteng Freight Databank	Planning of Infrastructure	N/A	N/A	Construction	Roads & Transport
126	New or Replaced Infrastructure Asset	Construction of a new DLTC at Kagiso	Planning of Infrastructure	26°9′6.95″S	27°47′14.44″E	Construction	Infrastructure Development
127	New or Replaced	Construction of a new DLTC Sebokeng	Planning of Infrastructure	26°33′40.38″S	27°51′37.33″E	Construction	Infrastructure Development
128	New or Replaced	Construction of a new DLTC Lesedi	Construction of new building	N/A	N/A	Cancelled	Infrastructure
129	New or Replaced	Construction of a new DLTC Soweto	Construction of new building	N/A	N/A	Feasibility	Development Infrastructure
130	Infrastructure Asset Upgrading and Additions	Upgrade of Temba DLTC	Construction of new building	25°23′29.12″S	28°15′07.74″E	Construction	Development Infrastructure Development

Total Project Cost	Project Start date	Projected Completion	Development Corridor	Funding Source	Corridors	Programme	2015/16 Fi	nancial Year
		date					Main Appropriation	Adjusted Appropriation
57,000	1-Jul-12	1-Feb-15	Northern	Equitable share	Northern Corridor	Transport	3,000	2,000
42,476	1-Apr-13	31-Mar-16	Various	Equitable share	Cutting Across	Infrastructure Transport Infrastructure	7,233	4,500
4,767	1-Apr-13	31-Mar-16	Various	Provincial Roads Maintenance Grant	Cutting Across	Transport Infrastructure	4,767	-
7,158	1-Apr-13	31-Mar-16	Various	Equitable share	Cutting Across	Transport Infrastructure	3,500	3,500
76,713	1-Apr-13	31-Mar-16	Various	Equitable share	Cutting Across	Transport Infrastructure	15,000	7,500
4,500	1-Apr-15	31-Mar-16	Various	Equitable share	Cutting Across	Transport Infrastructure	4,500	1,000
13,402	1-Apr-14	31-Mar-17	Various	Equitable share	Cutting Across	Transport Infrastructure	2,500	2,500
5,000	1-Dec-15	31-Mar-18	Various	Equitable share	Cutting Across	Transport Infrastructure	5,100	3,000
16,529	1-Apr-14	31-Mar-17	Various	Equitable share	Cutting Across	Transport Infrastructure	12,000	6,000
14,000	1-Apr-15	31-Mar-16	Various	Equitable share	Cutting Across	Transport Infrastructure	14,000	6,500
15,839	1-Mar-13	31-Mar-16	Various	Equitable share	Cutting Across	Transport Infrastructure	3,000	3,000
68,393	1-Mar-13	31-Mar-16	Various	Provincial Roads Maintenance Grant	Cutting Across	Transport Infrastructure	17,933	10,000
2,087	1-Mar-13	31-Mar-16	Various	Equitable share	Cutting Across	Transport	2,067	-
23,584	1-Mar-13	31-Mar-16	Various	Equitable share	Cutting Across	Infrastructure Transport	3,000	3,000
70,000	1-Mar-13	31-Mar-16	Various	Provincial Roads	Cutting Across	Infrastructure Transport	3,000	3,000
6,399	1-Mar-13	31-Mar-16	Various	Maintenance Grant Equitable share	Cutting Across	Infrastructure Transport	2,400	631
3,000	1-Apr-15	31-Mar-16	Various	Equitable share	Cutting Across	Infrastructure Transport	3,000	3,000
7,500	1-Apr-15	31-Mar-16	Various	Equitable share	Cutting Across	Infrastructure Transport	7,500	7,500
			Various	Equitable share	Cutting Across	Infrastructure Transport	600	-
2,519	1-Apr-15	31-Mar-16	Various	EPWP Grant	Cutting Across	Infrastructure Transport	2,519	2,519
11,875	13-Dec-13	8-Jan-17	Various	Equitable Share	Cutting Across	Infrastructure Transport	6,875	11,875
5,382	9-Sep-15	31-Mar-18	Various	Equitable Share	Cutting Across	Infrastructure Transport	3,195	3,195
4,994	6-Feb-15	30-May-19	Various	Equitable Share	Cutting Across	Infrastructure Transport	2,485	2,485
28,000	4-Jan-11	30/12/2015	Western	Equitable Share	Western Corridor	Infrastructure Transport Regulation	14,500	14,500
87,000	4-Jan-13	31/03/2017	Southern	Equitable Share	Southern corridor	Transport Regulation	20,000	20,000
28,000	4-Jan-15	31/03/2019	Northern	Equitable Share	Northern Corridor	Transport Regulation	1,500	-
39,800	4-Jan-17	31/03/2019	Central	Equitable share	Central Corridor	Transport Regulation	3,000	-
32,139	4-Jan-12	30/10/2015	Northern	Equitable Share	Northern Corridor	Transport Regulation	9,700	12,700

	Project Classification	Project name	Project description/ type of structure	GIS Co-ordinates (Latitude)	GS Co-ordinates (Longitude)	Project status	Implementing Department / Agent
131	Upgrading and Additions	Upgrade of Mabopane DLTC	Construction of new building	25°29′45.66″S	28°02′48.12″E	Construction	Infrastructure
132	New or Replaced	Construction of Transport (Operating License Bodies) Tshwane	Construction of new building			Complete	Development Roads & Transport
133	Upgrading and Additions	Upgrade of Transport (Operating License Bodies) Sedibeng	Construction of new building			Design	Infrastructure Development
134	Upgrading and Additions	Upgrade of Transport (Operating License Bodies) Germiston	Demolition and construction of Tshwane TOLAB			Complete	Roads & Transport
135	Upgrading and Additions	Upgrade of Transport License Bodies) West Rand	Construction of Southern TOLAB			Identification	Roads & Transport
136	Upgrading and Additions	Upgrade of Transport (Operating License Bodies) Derek Masoek	Refurbishment of Germiston TOLAB			Pre- Feasibility	Roads & Transport
	New or Replaced Infrastructure Asset	Roodepoort Intermodal Public Transport facility	Refurbishment of Western TOLAB	26° 9′32.98″S	27°52′11.78″E	Construction	Roads & Transport
	New or Replaced Infrastructure Asset	Leratong Regional Intermodal Public Transport Facility	Refurbishment of Derek Masoek			Construction	Roads & Transport
139	New or Replaced	Vereeniging Station Intermodal Public Transport	Public Transport Facility	26°40′30.02″S	27°56′6.33″E	Design	Roads & Transport
	Infrastructure Asset	Facility	, ,				'
140	New or Replaced	Pienaarspoort Station Intermodal Public Transport	Public Transport Facility			Design	Roads & Transport
	Infrastructure Asset	Facility	,				
141	Upgrading and Additions	Construction of 7km of bicycle lanes along Phatudi and Ledwaba streets in Mamelodi , City of Tshwane	Public Transport Facility	N/A	N/A	Retention	Roads & Transport
142	Upgrading and Additions	Construction of walkways and Cycle lanes along Lillian Ngoyi, Dube streets and Currie Boulevard in SDM	Public Transport Facility	N/A	N/A	Retention	Roads & Transport
143	Upgrading and Additions	Construction of 19km of bicycle lanes and walkways in Winterveldt , City of Tshwane Metropolitan Municipality	Non Motorised transport	N/A	N/A	Construction	Roads & Transport
144	Upgrading and Additions	Construction of walkways/ cycle lanes at Vosloorus in eKurhuleni Metropolitan Municipality	Non Motorised transport	N/A	N/A	Deferred	Roads & Transport
145	Upgrading and Additions	Construction of 10km walkways/ cycle lanes at Westonaria in West Rand District Municipality	Non Motorised transport	N/A	N/A	Deferred	Roads & Transport
146	Upgrading and Additions	Construction of 10km walkways/ cycle lanes in COJMM (Kaalfontein walkways)	Non Motorised transport	N/A	N/A	Deferred	Roads & Transport
147	Upgrading and Additions	Identification and Planning for walkways/ cycle lanes in Gauteng - GTIP5 including Master Plan	Non Motorised transport	N/A	N/A	Design	Roads & Transport
148	Upgrading and Additions	Construction of 50km walk ways and bicycle lanes in Gauteng	Non Motorised transport	N/A	N/A	Design	Roads & Transport
	New or Replaced Infrastructure Asset	Shovakalula Programme	Non Motorised transport	N/A	N/A	Design	Roads & Transport
	Upgrading and Additions	Construction of walways/ Cyclelanes in West Rand	Non Motorised transport	N/A	N/A	Design	Roads & Transport

Total for New Construction

Total for Upgrading and Additions

Total for Renovation and Rehabilitation

Total for Maintenance

Total for Roads & Transport Budget

Total Project Cost	Project Start date	Projected Completion	Development Corridor	Funding Source	Corridors	Programme	2015/16 Fi	nancial Year
Troject cost	uuic	date	Comuon				Main Appropriation	Adjusted Appropriation
30,934	4-Jan-12	30/10/2015	Northern	Equitable Share	Northern Corridor	Transport Regulation	8,500	6,248
3,600	15-Apr-15	9-0ct-15	Northern	Equitable Share	Northern Corridor	Transport Regulation	-	3,400
62,000	1-Apr-15	31-Mar-18	Southern	Equitable Share	Southern corridor	Transport Regulation	-	3,600
12,400	31-Jul-13	1-Dec-14	Eastern	Equitable Share	Eastern Corridor	Transport Regulation	-	300
30,000	1-Apr-15	31-Mar-18	Western	Equitable Share	Western Corridor	Transport Regulation	1,000	700
50,000	1-Apr-15	31-Mar-18	Central	Equitable Share	Central Corridor	Transport Regulation	1,000	1,000
19,040	Jan-14	30-Mar-16	Central	Equitable Share	Central Corridor	Transport Operations	750	9,158
75,783	May-14	30-Mar-18	Western	Equitable Share	Western Corridor	Transport Operations	2,600	817
85,053	Jan-14	30-Mar-16	Southern	Equitable Share	Southern corridor	Transport Operations	33,586	47,828
19,185	TBA	ТВА	Northern	Equitable Share	Northern Corridor	Transport Operations	1,000	-
9,061	TBA	30-Mar-15	Northern	Equitable Share	Northern Corridor	Transport Operations	460	460
4,955	Nov-13	30-Mar-15	Southern	Equitable Share	Southern corridor	Transport Operations	250	250
26,860	TBA	30-Mar-16	Northern	Equitable Share	Northern Corridor	Transport Operations	1,500	3,682
9,000	TBA	30-Mar-17	Eastern	Equitable Share	Eastern Corridor	Transport Operations	8,000	-
16,000	ТВА	30-Mar-17	Western	Equitable Share	Western Corridor	Transport Operations	15,000	-
31,460	TBA	30-Mar-17	Central	Equitable Share	Central Corridor	Transport Operations	30,560	-
2,000	TBA	30-Mar-16	Various	Equitable Share	Cutting Across	Transport Operations	3,000	1,492
614,166	ТВА	ТВА	Various	Equitable Share	Cutting Across	Transport Operations	3,000	-
68,900	TBA	ТВА	Various	Equitable Share	Cutting Across	Transport Operations	4,562	4,562
ТВА	TBA	TBA	Western	Equitable Share	Western Corridor	Transport Operations		
							121,316	127,513
							564,948	409,742
							674,299	736,607
							668,112	754,813
							2,028,675	2,028,675

Adjusted Estimates of Capital Expenditure

VOTE 11

DEPARTMENT OF AGRICULTURE AND RURAL DEVELOPMENT

Infrastructure to be appropriated by Vote

Responsible MEC

Administering department

Accounting officer

R18 512 000

MEC for Agriculture and Rural Development

Agriculture and Rural Development

Head of Department

Table 1: Summary of Infrastructure Allocation

Category	2015/16 Financial year					
	Main Appropriation	Adjusted Appropriation	Decrease	Increase		
	R′000	R′000	R′000	R′000		
Maintenance and Repairs	7,562	9,706		2,144		
New or Replaced Infrastructure Asset	400	0				
Renovations & Rehabilitation	4,000	4,471		471		
Upgrade and Additions	6,550	4,335	(2,215)			
Total	18,512	18,512	(2,215)	2,615		

1. STRATEGIC OVERVIEW OF INFRASTRUCTURE PROGRAMME

Strategic overview

Purpose of the programme

To promote equitable and sustainable use of ecosystem goods and services to contribute to economic development by managing biodiversity, its components, processes, habitats and functions.

Effectively mitigate threats to biodiversity.

Legislative mandate

Core Legislation that regulates the Department's activities include the following:

- Skills Development Act, 97 of 1998;
- Occupational Health and Safety Act, 181 of 1993;
- Fertilisers, Farm Feed, Agricultural and Stock Remedies Act, 1947, (Act 36 of 1947)
- Agricultural Products Standards Act, 1990 (Act 199 of 1990)
- Disaster Management Act, 2002 (Act 57 of 2002)
- Conservation of Agricultural Resources Act, 1983 (Act 43 of 1983)
- Environment Conservation Act, 1989 (Act 73 of 1989), as amended
- Environmental Impact Assessment Regulations (Regulations 1182 and 1183), 1997 as amended;
- Environmental Impact Assessment Regulations 2010
- National Environment Management Act, 1998 (Act 107 of 1998), as amended
- National Environment Management: Biodiversity Act (Act 57 of 2003)
- National Environmental Management: Biodiversity Act (Act 10 of 2004)
- National Environment Management: Protected Areas Act (Act 10 of 2004)

- National Environmental Management: Waste Act, 2008 (Act 59 of 2008)
- National Environmental Management: Air Quality Act, 2004 (Act 39 of 2004)
- National Water Act, 1998 (Act 36 of 1998)
- World Heritage Convention Act, 1999 (Act 49 of 1999)
- National Veld and Forest Fire Act (Act 101 of 1998).
- Nature Conservation Ordinance, 1983
- Noise Control Regulations, 1999
- National and provincial policy and guidelines
- · Land Care guidelines
- Expanded Public Works Programme (EPWP) guidelines
- Community Based Natural Resource Management (CBNRM) guidelines
- The Gauteng Strategy for Sustainable Development (GSSD July 2007)
- The draft Gauteng rural Development Strategy
- The draft Gauteng Clean and Green Campaign Strategy
- The new Nature Conservation Bill

REVIEW OF THE 2015/16 FINANCIAL YEAR

2.1 Success Highlights

The 2015/16 Infrastructure allocation was intended to address new projects, upgradings and additions, rehabilitation and refurbishments and maintenance of existing infrastructure. The programmes are for the six Nature Reserves and implemention of the Southern Water line, the Refurbishment of the Oxidation tank at Suikerbosrand Nature Reserve, the Road between the reserve and mine at Marievale Nature Reserve and the New pipe Network at Roodeplaat Nature Reserve.

The Southern Water line project commenced in June 2015 and it is anticipated to be completed in April 2016. The contractor is on site and has done the site establishment and has commenced with the actual construction works. The Kareekloof Camp site-Refurbishment of the Oxidation tank is at EIA stage and the project is anticipated to be awarded before the end of the 3rd quarter of the current financial year. The Marievale Nature Reserve-Road between the Reserve and Mine has been advertised and will close on the 3rd of August 2015. The project is anticipated to be awarded before the end of the 3rd quarter. The Roodeplaat Nature Reserve New Pipe Network project will be advertised in August 2015 and is anticipated to be be awarded before the end of the 3rd quarter.

The following projects are from the previous financial year and have been completed in the current financial year:

- Signage- Roodeplaat Nature Reserve
- Lapa at picnic area- Roodeplaat Nature Reserve
- Rehabilitation and Refurbishment of exisiting amenities- Roodeplaat Training Centre
- Refurbishment to Supervisor house- Kareekloof

Projects under maintenance of the previous financial year and completed in the current financial year are the following:

- Suikerbosrand Nature Reserve- Replacement of burst water pipe at Dam A
- Suikerbosrand Nature Reserve- Repairs to minor Plumbing works Abe Bailey Nature Reserve- Repairs to minor Plumbing work

2.2 Mid-Year performance of the portfolio

The department had eight Capital projects in the current financial year.

Two projects are undergoing the EIA process. The construction of a new picnic area at Leeuwfontein and Kareekloof- Rehabilitation and Refurbishment of the Oxidation tank.

One project has commenced at Suikerbosrand Nature Reserve- Southern Water Line.

One project is out on tender Marievale Nature Reserve- Road between the Reserve and Mine.

One project is anticipated to go out on tender in August 2015 is the Roodeplaat Nature Reserve- New pipe network for the entire reserve.

The following projects are at planning stage and fall under scheduled maintnenace. The specifications have been drawn and they are all ancticipated to start before the end of the second quarter.

Vredehuis Satellite Office- Stripping of the ARC building, demolishing of the herbarium, replacement of all sewer and water line and replacement of existing car ports.

Themba Satellite office- Installation of electric fence at Themba Clinic and Ware house, Replacement of existin fence at Agricultural offices, Replacement of car ports at Agricultural Offices and Demolishing of cracked building at Themba.

Suikerbosrand Nature Reserve- Renovations of Kiepersol and Protea Camp Challeys.

Overview per Development Corridor

In 2015/16 financial year,

Table 2: Budget per Development Corridor

Development Corridor		2015/16 Financial year						
	Main Appropriation	Adjusted Appropriation	Decrease	Increase				
	R′000	R′000	R′000	R′000				
Central Development	-	-	-	-				
Eastern Development	1,050	2,102	-	1,052				
Northern Development	6,023	5 517	(506)	-				
Southern Development	8,946	77	(8,869)	-				
Western Development	50	188	-	138				
Across Various Corridors	2,443	10,628	-	8,185				
Total	18,512	18,512	(9,375)	9,375				

2.3 Performance per corridor

Eastern Development Corridor:

In 2015/16 financial year, a budget of R 1 million is allocated towards the central development corridor, this has been adjusted upwards to R2 million. The upwards adjustment is to accommodate the Road that is being constructed between the Marievale Nature Reserve and mine for easy access into the reserve.

Table 3: Eastern Development Corridor

		2015/16 Financial year						
Category	Main Appropriation	Adjusted Appropriation	Decrease	Increase				
	R′000	R′000	R′000	R′000				
Maintenance and Repairs	50	102	-	52				
New or Replaced Infrastructure Asset	-	-	-	-				
Renovations & Rehabilitation	1,000	2,000	-	1,000				
Upgrade and Additions	-	-	-	-				
Total	1,050	2,102	-	1,052				

Northern Development Corridor:

In 2015/16 financial year, a budget of R6 million was allocated towards the Northern Development Corridor, this has been adjusted downwards to R5 million. The department has adjusted downwards pririotisation of project ject from Rehabilitation and focus of ermegency Maintenance for Roodeplaat Nature Reserve.

Table 3: Northern Development Corridor

		2015/16 Financial year						
Category	Main Appropriation	Adjusted Appropriation	Decrease	Increase				
	R′000	R′000	R′000	R′000				
Maintenance and Repairs	2,123	3,519	-	1,396				
New or Replaced Infrastructure Asset	400	-	-	-				
Renovations & Rehabilitation	2,000	1,297	(703)	-				
Upgrade and Additions	1,500	701	(799)	-				
Total	6,023	9,261	(1,502)	1,396				

Projects Spaning Across Various Corridor:

In 2015/16 financial year, a budget of R2 443 million was allocated towards the central development corridor, this has not been adjusted upwards to R 10 628 million.

Table 3: Projects Spanning Across Various Development Corridor

		2015/16 Financial year					
Category	Main Appropriation	Adjusted Appropriation	Decrease	Increase			
	R′000	R′000	R′000	R′000			
Maintenance and Repairs	2,443	5,820	-	3,377			
New or Replaced Infrastructure Asset	-	-	-	-			
Renovations & Rehabilitation	-	1,174	-	1,174			
Upgrade and Additions	-	3,634	-	3,634			
Total	2,443	10,628	-	8,185			

Western Development Corridor:

In 2015/16 financial year, a budget of R50 thousand was allocated towards the central development corridor, this has been adjusted upwards to R188 thousand. The upwards adjustment was made to accommodate commitments for maintenance at Abe Bailey Nature Reserve.

Table 3: Western Development Corridor

		2015/16 Financial year						
Category	Main Appropriation	Adjusted Appropriation	Decrease	Increase				
	R′000	R′000	R′000	R′000				
Maintenance and Repairs	50	188	-	138				
New or Replaced Infrastructure Asset	-	-	-	-				
Renovations & Rehabilitation	-	-	-	-				
Upgrade and Additions	-	-	-	-				
Total	50	188	-	138				

Southern Development Corridor:

In 2015/16 financial year, a budget of R8.9 million was allocated towards the central development corridor, this has been adjusted downwards to R77 thousand.

Table 3: Southern Development Corridor

		2015/16 Financial year						
Category	Main Appropriation	Adjusted Appropriation	Decrease	Increase				
	R′000	R′000	R′000	R′000				
Maintenance and Repairs	2,896	77	(2,819)	-				
New or Replaced Infrastructure Asset	-	-	-	-				
Renovations & Rehabilitation	1,000	-	(1,000)	-				
Upgrade and Additions	5 ,050	-	(5,050)	-				
Total	8 ,946	77	(8,869)					

PICTURES

Oxidation Tank at Suikerbosrand Nature Reserve before construction







Construction of Lapa at the Picnic area in Roodeplaat Nature Reserve



Pallisade Fence at Kareekloof Managers house

Before construction









Construction of Animal Kraal at Hammanskraal Themba Offices



Renovations of Swimming pools at Kareekloof



Slide swimming pool under construction



No.	Project Classification	Project name	Project description/ type of	GIS	GS	Project	Implementing
			structure	Co-ordinates	Co-ordinates	status	Department /
				(Latitude)	(Longitude)		Agent
1	Upgrading and Additions	Leeuwfontein Nature Reserve	Construction of a basic picnic site for	25 °24′.038″	28 °37′.020″	Feasibility	GDARD
			daily visitors				
2	Upgrading and Additions	Roodeplaat Nature Reserve	Construction of a Lapa at picnic site	25° 38′09.1″	28° 20′53.9″	Complete	DID
3	Upgrading and Additions	Suikerbosrand Nature Reserve	Southern Water Line	28° 09′09.77″	26° 31′32.69″	Constructions	DID
	Upgrading and Additions	Suikerbosrand Nature Reserve	Northern Water Line	28° 09′09.77″	26° 31′32.69″		DID
5	Upgrading and Additions	Suikerbosrand Nature Reserve-Kareekloof	Refurbishment to Supervisor Camp	26° 31′8.06″	28° 11′17.70″	Complete	DID
		Camp	house				
6	Upgrading and Additions	Vredehuis Satellite Office	Upgrading of exisitng amenities	24° 44′32.57″	28° 12′31.06″	Cancelled	GDARD
7	Upgrading and Additions	Roodeplaat Nature Reserve	Signange	25° 38′09.1″	28° 20′53.9″	Complete	DID
Upgro	ıding and Additions						
8	Rehabilitation and refurbishment	Marievale Nature Reserve	Road between the reserve and mine	26° 22′46.1″	28° 30′27.2″	Tender	DID
9	Rehabilitation and refurbishment	Suikerbosrand Nature Reserve-Kareekloof	Renovation of Oxidation tank	26° 31′8.06″	28° 11′17.70″	Tender	DID
		Camp site					
10	Rehabilitation and refurbishment	Roodeplaat Training Centre	Restoration and refurbishment of	28° 21′36.29″	25° 38′30.68″	Complete	DID
			exisitng amenities				
	Rehabilitation and refurbishment	Suikerbosrand Nature Reserve- Schoongesight	General Renovations at Schoongesight				
11	Rehabilitation and refurbishment	Roodeplaat Nature Reserve	New pipe network	25° 38′09.1″	28° 20′53.9″	Tender	DID
Rehal	oiltation and Refurbishment						
12	Maintenance	Suikerbosrand Nature Reserve	Maintenance	26° 31′32.69″	28° 09′09.77″	Construction	GDARD
13	Maintenance	Marievale Nature Reserve	Maintenance	26° 22′46.1″	28° 30′27.2″	Construction	GDARD
14	Maintenance	Alice Glocner Nature Reserve	Maintenance	26° 34′00.26″	28° 22´25.86″	Construction	GDARD
15	Maintenance	Roodeplaat Nature Reserve	Maintenance	25° 38′09.1″	28° 20′53.9″	Construction	GDARD
16	Maintenance	Leeuwfontein Nature Reserve	Maintenance	25 °24′.038″	28 °37′.020″	Construction	GDARD
17	Maintenance	Roodeplaat Training Centre	Maintenance	25° 38′30.68″	25° 38′30.68″	Construction	GDARD
18	Maintenance	Abe Bailey Nature Reserve	Maintenance	26° 19′59.91″	27° 20′57.91″	Construction	GDARD
19	Maintenance	Themba	Maintenance	25° 24′08.89″	28° 16′03.05″	Construction	GDARD
20	Maintenance	Vredehuis	Maintenance	24° 44′32.57″	28° 12′31.06″	Construction	GDARD
21	Maintenance	EPWP incentive grants projects	Maintenance			Construction	GDARD
22	Maintenance	Kiepersol	Maintenance	26° 31′32.69″	28° 09′09.77″	Construction	
24	Maintenance	Protea Camp	Maintenance	26° 31′32.69″	28° 09′09.77″	Construction	GDARD
25	Maintenance	All sites air conditioning	Maintenance	26° 12′15.3″	28° 02′07.8″	Construction	GDARD
	for New or Replaced Infrast						
Total	for Upgrading and Additions						
Total	for Rehabilitiation and refur	bishment					
Total	for Maintenance						
Total	for Agriculture & Rural Deve	lopment Budget					

Total Project	Project Start date	Projected	Development	Funding Source	Programme	Sub-Programme	2015/16 Fina	ncial Year
Cost	_	Completion	Corridor				Main	Adjusted
		date					Appropriation	Appropriation
400	1/04/2015	31/03/2016	Northen	Equitable share	Programme3	Biodiversity Management	400	350
250	1/11/2014	14/01/2015	Northen	Equitable share	Programme3	Biodiversity Management	-	250
21,188	17/07/2015	17/04/2016	Various	Equitable share	Programme3	Biodiversity Management	5,000	2,750
			Variuos	Equitable share			-	160
581	23/11/2015	31/07/2016	Eastern	Equitable share	Programme3	Biodiversity Management	50	724
1500	1/04/2015	31/03/2015	Northen	Equitable share	Programme3	Biodiversity Management	1,500	_
101	1/11/2014	14/01/2015	Northen	Equitable share	Programme3	Biodiversity Management	-	101
							6,950	4,335
8,667	1/11/2015	30/06/2016	Eastern	Equitable share	Programme3	Biodiversity Management	1,000	2,000
14,296	23/11/2015	31/07/2016	Various	Equitable share	Programme3	Biodiversity Management	1,000	1,000
1,054	1/11/2014	15/03/2015	Northern	Equitable share	Programme3	Biodiversity Management	1,500	297
							_	174
8,717	23/11/2015	31/07/2016	Northern	Equitable share	Programme3	Biodiversity Management	500	1,000
							4,000	4,471
2,265	1/04/2015	31/03/2016	Eastern	Equitable share	Programme3	Biodiversity Management	1,200	2,577
102	1/04/2015	31/03/2016	Eastern	Equitable share	Programme3	Biodiversity Management	50	102
5	1/04/2015	31/03/2016	Various	Equitable share	Programme3	Biodiversity Management	50	77
10	1/04/2015	31/03/2016	Northern	Equitable share	Programme3	Biodiversity Management	50	5
5	1/04/2015	31/03/2016	Northern	Equitable share	Programme3	Biodiversity Management	30	248
480	1/04/2015	31/03/2016	Northern	Equitable share	Programme3	Biodiversity Management	45	250
5	1/04/2015	31/03/2016	Western	Equitable share	Programme3	Biodiversity Management	50	188
886	1/04/2015	31/03/2016	Northern	Equitable share	Programme3	Biodiversity Management	1,948	868
2,107	1/04/2015	31/03/2016	Northern	Equitable share	Programme3	Biodiversity Management	50	2,148
2,443	1/04/2015	31/03/2016		Equitable share	Programme3	Biodiversity Management	2,443	2,443
0	1/04/2016	31/03/2017	Various	Equitable share	Programme3	Biodiversity Management	1,210	
100	1/04/2015	31/03/2016	Various	Equitable share	Programme3	Biodiversity Management	436	-
800	1/04/2015	31/03/2016	Various	Equitable share	Programme3	Biodiversity Management	-	800
	•						400	-
							6,550	4,335
							4,000	4,471
							7,562	9,706
							18,512	18,512

Adjusted Estimates of Capital Expenditure

VOTE 12

DEPARTMENT OF SPORT, ARTS, CULTURE AND RECREATION

Infrastructure to be appropriated by Vote

Responsible MEC Administering department

Accounting officer

R224 883 000

MEC for Sport, Arts, Culture and Recreation Department of Sport, Arts, Culture and Recreation

Head of Department

Table 1: Summary of Infrastructure Allocation

	2015/16 Financial year						
Category	Main Appropriation	Adjusted Appropriation	Decrease	Increase			
	R′000	R′000	R′000	R′000			
Maintenance and Repairs							
New or Replaced Infrastructure Asset	241,754	222,383	(23,447)				
Renovations & Rehabilitation		2,500		2,500			
Upgrade and Additions	4076	-					
Total	245,830	224,883	(23,447)	2,500			

STRATEGIC OVERVIEW OF INFRASTRUCTURE PROGRAMME

Strategic overview

Vision

"An active, creative and modernised Gauteng City Region contributing to sustainable economic growth and social cohesion."

Mission

In pursuit of the above vision, the Department of Sport, Arts, Culture and Recreation (DSACR) is working in an integrated manner to create an enabling environment towards radical economic and accelerated social transformation for sporting, artistic, and cultural excellence through:

- Facilitating talent identification and development in partnership with key stakeholders;
- Positioning the business of sport and creative industries as catalysts for sustainable economic growth;
- Modernizing the economy through the hosting major sporting and cultural events;
- Providing universal access to sport, arts, cultural activities, library, archival services and facilities; and
- Identifying, promoting and preserving heritage.

Strategic goals

The DSACR's strategic goals are:

- Transformed and modernised sport and cultural landscape which contributes to socialcohesion and nation building.
- Gauteng economically transformed through creative industries and the business of sport.

• Develop, transform, promote, modernise sustainable library, information and archival services. • C a p a b l e and activist administration which contributes to a modern developmental state in order to promote good governance.

Core functions and responsibilities

The core mandate of DSACR is to give access, increased participation and transformation of the sport, arts, culture and recreation sectors through radical economic and accelerated social transformation that benefits all in the province, promoting nation building and social cohesion.

Libraries, Information and Archival services

The aim of the Library, Information and Archival Services Programme is to promote the culture of reading through effective and efficient functioning of library and information services and to provide archival services in the province. GSACR supports and assists municipal libraries to provide information resources, services to communities and access to information through information and communication technology via targeted fund transfers to municipalities. The aim of the archival services is to ensure systems, knowledge and skills are in place for the deposit of documentation and sound records management to facilitate seamless access to information.

The objectives of the Library, Information and Archival Services Programme are:

- i. To develop library infrastructure for communities;
- ii. To develop the legal and operational framework for community library and information services, and monitor libraries for compliance with library and information services transformation;
- iii. To recapitalize municipal libraries to enable Gauteng's citizens to gain access to the knowledge and information that will improve their socio-economic situation;
- iv. To facilitate and monitor library accessibility, programmes implemented and people participating in these programmes;
- v. To empower employees of the department by providing them with access and assistance with information and knowledge to increase efficiency in the workplace; and
- vi. To ensure compliance with the National Archive centre and Records Services of South Africa Act.

Heritage Projects

The Department in accordance with its mandate for the preservation of heritage has identified monuments and heritage routes within the five regions of Gauteng. The monuments will be established in remembrance of key historical events, while providing facilities to enable the development of local arts and culture.

Operation Mabaleng

Operation Mabaleng is a new flagship project which will be facilitated, coordinated and implemented through recreation programmes; and it aims to address the shortage of sporting facilities in communities and increasing participation in sports. Operation Mabaleng will reach out to as many inactive and deprived townships; informal settlements and rural areas through sporting codes such as football, netball, cricket, etc. Physical infrastructure development for sport and recreation will envetually enhance and promote a healthier lifestyle amongst communities will be prioritized.

Legislative mandate

The GSACR operates within a mandate that is drawn directly from Schedules 4 and 5 of the Constitution of the Republic of South Africa, 1996, which describe the functional areas of exclusive provincial legislative competence.

Part A of Schedule 5 lists the following as provincial GSACR competencies:

- i. Archive centres, other than national archive centres;
- ii. Libraries, other than national libraries;
- iii. Museums, other than national museums;
- iv. Provincial cultural matters;
- v. Provincial recreation and amenities; and
- vi. Provincial sport.

The Department will implement the infrastructure programme in terms of the Public Finance Management Act (PFMA), requirements of the Construction Industry Development Board (CIDB) standards, Government Immovable Asset Management Act and National Building Regulations, amongst other legislation relevant to the built environment to ensure that it meets its legislative mandate.

2. REVIEW OF THE 2015/16 FINANCIAL YEAR

2.1 Success Highlights

PROVINCIAL ARCHIVE CENTRE

The Gauteng Provincial Archive Centre construction is progressing well and the anticipated completion dateis July 2016.

LIBRARIES

In 2015/16 financial year, out of eight (8) libraries that went into construction in the previous years have been completed. Those are Kagiso X6, Leondale, Rietvallvei X2 and 3, Evaton North, Drieziek, Olievenhoutbosch and Naturena. Kingsway and Kagiso X6 remain under construction.

Two modular libraries that have been completed are Rooipoort and Stinkwater. However, Stinkwater is still waiting for bulk services from Tshwane municipality.

Three libraries which needed extra upgrade were Roodekoplaat for ablution and Rayton and Refilwe for roof repairs and an additional amount of R1.4 million was provided.

Operation Mabaleng

Operation Mabaleng in Westbury is at the design stage.

Heritage sites

Two of the following heritage sites are under construction and one has been completed and will be handed over to the relevant municipalities:.

- Boipatong Memorial and Youth Centre located within Emfuleni and will be opened in in November 2015.
- Women's Living Heritage Monument is located within the City of Tshwane will be completed in July 2016.
- Kagiso Memorial and Recreation Centre located within Mogale City will be completed in February 2016.

2.2 Mid-Year performance of the portfolio

In 2015/16 financial year, a budget of R245 million was allocated of which R79 million or 32 percent was spent at end of September. The department has an allocation of R188.4 million for the provincial archives centre that is progessing according to the planned programme and anticipated completion is in July 2016. There are Six Community libraries that are at the planning phase and an allocation of R33.4 million is to appoint the professional team and proceed with the planning to tendering and contruction will be in April 2016.

Table 2A below summarises the budget and expenditure to end of second quarter.

Table 2A: Budget and expenditure to end of Q2

Duciante	Main Budget	Expenditure	Variance
Projects	R'000	R′000	R′000
8 Libraries	18,000	(14,330)	3,670
Provincial Archives Centre	188,400	(65,609)	122,791
Six Libraries	33,354	-	33,354
Upgrades	4,076	-	4,076
Operation Mabaleng	2,000	-	2,000
Total	245,830	(79,939)	165,891

Overview per Development Corridor

In 2015/16 financial year, R245 million was allocated and this budget is adjusted downwards becasuse of the provincial archive centre that is now planned for completion in July 2016. The upwards and downwards adjustment of the budget in the corridors was to accommodate the unforeseen work and reprioritisation.

Table 2: Budget per Development Corridor

		2015/16 Financial year							
Development Corridor	Main Appropriation	Adjusted Appropriation	Decrease	Increase					
	R′000	R′000	R′000	R′000					
Central Development	7,277	27,639	-	20,362					
Eastern Development	12,754	14,063	-	1,309					
Northern Development	7,158	37,295	-	30,137					
Southern Development	13,260	2,191	(11,069)						
Western Development	205,381	143,695	(61,686)						
Total	245,830	224,883	(72,755)	51,808					

2.3 Performance per corridor

Central Development Corridor:

In 2015/16 financial year, a budget of R7 million is allocated towards the central development corridor, this has been adjusted upwards to R27 million. The increase is due to compensation event on the Drieziek and Naturena community Library. An additional funding of R16 million was allocated for the implementation of the Operation Mabaleng project and R500 thousand for Hubs (offices) renovations and rehabilitation.

Table 3: Central Development Corridor

	2015/16 Financial year							
Category	Main Appropriation	Adjusted Appropriation	Decrease	Increase				
	R′000	R′000	R′000	R'000				
Maintenance and Repairs								
New or Replaced Infrastructure Asset	7,277	27,139		19,862				
Renovations & Rehabilitation		500		500				
Upgrade and Additions								
Total	7,277	28,139	-	20,362				

Eastern Development Corridor:

In 2015/16 financial year, a budget of R12 million is allocated towards the eastern developmental corridor, this has been adjusted upwards to R14 million. The budget was adjusted upwards due to the compensation events for Leondale and Kingsway Community Library, however Palm Ridge community Library had an allocation of R4.5 million which will be moved to a project that is now being implemented in the northern Corridor.

Table 3: Eastern Development Corridor

		2015/16 Financial year						
Category	Main Appropriation	Adjusted Appropriation	Decrease	Increase				
	R′000	R'000 R'000 R'000		R'000				
Maintenance and Repairs								
New or Replaced Infrastructure Asset	12,754	14,063		1,309				
Renovations & Rehabilitation								
Upgrade and Additions								
Total	12,754	14,063	-	1,309				

Northern Development Corridor:

In 2015/16 financial year, a budget of R7 million is allocated towards the central development corridor, this has been adjusted upwards to R37 million due to the six new libraries which will be implemented in this corridor from the other corridors and the removal of the upgrade project to new infrastructure project. Additional R1 million for Hubs (offices) renovations and rehabilitation.

Table 3: Northern Development Corridor

		2015/16 Financial year						
Category	Main Appropriation	Adjusted Appropriation	Decrease	Increase				
	R′000	R′000	R′000	R′000				
Maintenance and Repairs								
New or Replaced Infrastructure Asset	7,158	36,295		29,137				
Renovations & Rehabilitation		1,000		1,000				
Upgrade and Additions	0	0						
Total	7,158	37,295	-	30,137				

Western Development Corridor:

In 2015/16 financial year, a budget of R205 million is allocated towards the central development corridor, this has been adjusted downwards to R143 million. The reason for the downwards adjustment was due to the surrendering of R55 million for the construction of the Provincial Archive Centre and the compensation events of Kagiso Extension 6 and Rietvallei extension 2 community libraries. Additional funding of R1 million for Hubs (offices) renovations and rehabilitation.

Table 3: Western Development Corridor

	2015/16 Financial year						
Category	Main Appropriation	Adjusted Appropriation	Decrease	Increase			
	R′000	R′000	R′000	R′000			
Maintenance and Repairs							
New or Replaced Infrastructure Asset	205,381	142,695	(62,686)				
Renovations & Rehabilitation		1,000		1,000			
Upgrade and Additions							
Total	205,381	143,695	(62,686)	1,000			

Southern Development Corridor:

In 2015/16 financial year, a budget of R13 million is allocated towards the central development corridor, this has been adjusted downwards to R2 million due to the increase in compensation event on the Evaton North community Library and the move of projects to the northren corridor.

Table 3: Southern Development Corridor

	2015/16 Financial year							
Category	Main Appropriation	Adjusted Appropriation	Decrease	Increase				
	R′000	R'000	R′000	R′000				
Maintenance and Repairs								
New or Replaced Infrastructure Asset	13,260	2,191	(11,069)					
Renovations & Rehabilitation								
Upgrade and Additions								
Total	13,260	2,191	(11,069)					

PICTURES

Evaton-North Community Library



Olivenhoutbosch Community Library



Provincial Archives Centre



Kingsway Community Library



No.	Project Classification			GIS Co- ordinates (Latitude)	GS Co- ordinates (Longitude)	Project status	Implementing Department / Agent
1	New or Replaced Infrastructure Asset	Leondale	Construction of Leondale Community Library	26°18°9.049″	28°10′35.836″	Construction	Sport, Arts, Culture & Recreation
2	New or Replaced Infrastructure Asset	Kingsway	Construction of Kingsway Community Library	26°1716°32	27°56°55,62″	Construction	Sport, Arts, Culture & Recreation
1	New or Replaced Infrastructure Asset	Kagiso x6	Construction of Kagiso x6 Community Library	26°8°3083640″	27°47′58.5″	Construction	Sport, Arts, Culture & Recreation
	New or Replaced Infrastructure Asset	Rietvallvei X2	Construction of Rietvallvei X2 and 3 Community	26°11′4.638″	27°45′4.544″	Construction	Sport, Arts, Culture & Recreation
	New or Replaced Infrastructure Asset	Evaton North	Construction of Evaton North Community Library	26 °30′44.05 S	27 51′17.93 E	Construction	Sport, Arts, Culture & Recreation
	New or Replaced Infrastructure Asset	Drieziek	Construction of Drieziek Community Library	26°27′24.7″	27°50′55.7″	Construction	Sport, Arts, Culture & Recreation
	New or Replaced	Olievenhoutbosch	Construction of Olievenhoutbosch Community Library	25°54′20.299″	28°05′12.49″	Construction	Sport, Arts, Culture & Recreation
	New or Replaced	Naturena	Construction of Naturena Community Library	26°17″16.32″	27°56′55.62″	Construction	Sport, Arts, Culture & Recreation
	New or Replaced	Soshanguve KK	Construction of Soshanguve KK Ext 1 Community	25°28′20″S	28°7′0″E	Feasibllity	Sport, Arts, Culture & Recreation
0	New or Replaced Infrastructure Asset	Haartebeeshoek Farm	Construction of Haartebeeshoek Farm Community Library	25°40′0″S	28°6′20″E	Feasibllity	Sport, Arts, Culture & Recreation
1	New or Replaced Infrastructure Asset	Soshanguve T	Construction of Soshanguve T Community Library	25°26′33.9″ S	28°06′36.8″ E	Feasibllity	Sport, Arts, Culture & Recreation
2	New or Replaced	Ekangala - D	Construction of Ekangala - D Community Library	25°41′50″S	28°44′50″E	Feasibllity	Sport, Arts, Culture & Recreation
3	New or Replaced Infrastructure Asset	Atteridgeville Ext 7	Construction of Atteridgeville Ext 7 Community Library	25°46′40″S	28°2′35″E	Feasibllity	Sport, Arts, Culture & Recreation
4	New or Replaced	Stinkwater Ext 1	Construction of Stinkwater Ext 1 Community Library	25°23′30″S	28°10′0″E	Feasibllity	Sport, Arts, Culture & Recreation
5	New or Replaced	Provincial Archive	Cosntruction of a new Provincial Archive Centre	-26.165038	27.7833	Construction	Sport, Arts, Culture & Recreation
6	New or Replaced	Operation Maleng	Construction of Operation Maleng Sport complex			Feasibllity	Sport, Arts, Culture & Recreation
7	New or Replaced Infrastructure Asset	Impumelelo	Impumelelo	N/A	N/A	Feasibllity	Sport, Arts, Culture & Recreation
8	New or Replaced Infrastructure Asset	Randfotain community Library	Randfotain community Library	N/A	N/A	Feasibllity	Sport, Arts, Culture & Recreation
9	New or Replaced Infrastructure Asset	Palm Ridge community Library	Palm Ridge community Library	N/A	N/A	Feasibllity	Sport, Arts, Culture & Recreation
)	New or Replaced Infrastructure Asset	Boipatong Community Library	Boipatong Community Library	N/A	N/A	Feasibllity	Sport, Arts, Culture & Recreation
1	New or Replaced Infrastructure Asset	Kokose	Kokose	N/A	N/A	Feasibllity	Sport, Arts, Culture & Recreation
2	New or Replaced Infrastructure Asset	Drie Riviere dual Library	Drie Riviere dual Library	N/A	N/A	Feasibllity	Sport, Arts, Culture & Recreation
3	Rehabilitation and Refurbishment	West cluster offices	Nenovation of West cluster offices			Feasibllity	Sport, Arts, Culture & Recreation
1	Rehabilitation and Refurbishment	North cluster	Revovation of North cluster offices			Feasibllity	Sport, Arts, Culture & Recreation
5	Rehabilitation and Refurbishment	Central Cluster Offices	Renovation of Central Cluster Offices			Feasibllity	Sport, Arts, Culture & Recreation

Total for New or Replaced Infrastructure Asset

Total for Upgrade and Addition

Total for Rehabilitation and Refurbishment

Total for Sport, Recreation, Arts and Culture Budget

Total Project Cost	Project	Projected/	Development	Funding Source	Programme		nancial Year
	Start date	Actual Date of	Corridor			Main	Adjusted
12,865	1/4/14	28/02/2016	Eastern	Community Library Service	Programme 3	Appropriation	Appropriation 2,865
				Grant			
21,198	1/4/14	28/02/2016	Eastern	Community Library Service Grant	Programme 3	8,254	11,198
15,372	1/4/14	28/02/2016	Western	Community Library Service Grant	Programme 3	3,561	5,372
13,510	1/4/14	28/02/2016	Western	Community Library Service Grant	Programme 3	-	3,510
12,191	1/4/14	28/02/2016	Southern	Community Library Service Grant	Programme 3	-	2,191
14,996	1/4/14	28/02/2016	Central	Community Library Service Grant	Programme 3	2,894	4,996
12,941	1/4/14	28/02/2016	Northern	Community Library Service Grant	Programme 3	908	2,941
14,143	1/4/14	28/02/2016	Central	Community Library Service Grant	Programme 3	2,383	4,143
TBC	11/1/15	10/30/16	Northern	Community Library Service Grant	Programme 3	-	5,000
TBC	11/1/15	10/30/16	Northern	Community Library Service Grant	Programme 3	-	6,677
TBC	11/1/15	10/30/16	Northern	Community Library Service Grant	Programme 3	-	5,000
TBC	11/1/15	10/30/16	Northern	Community Library Service Grant	Programme 3	-	5,000
TBC	11/1/15	10/30/16	Northern	Community Library Service	Programme 3	6,250	6,677
TBC	11/1/15	10/30/16	Northern	Grant Community Library Service Grant	Programme 3	-	5,000
312,000	30/06/2014	1/7/16	Western	Equitable share	Programme 3	188,400	133,813
TBC	1/4/15	30/03/2016	Central	Equitable share	Programme 4	2,000	18,000
N/A	1/11/16	30/11/2017	Northern	Community Library Service	Programme 3	4,076	-
N/A	1/11/16	30/11/2017	Western	Grant Community Library Service	Programme 3	6,250	-
N/A	1/11/16	30/11/2017	Eastern	Grant Community Library Service	Programme 3	4,500	-
N/A	1/11/16	30/11/2017	Southern	Grant Community Library Service	Programme 3	4,500	-
N/A	1/11/16	30/11/2017	Western	Grant Community Library Service	Programme 3	3,094	-
N/A	1/11/16	30/11/2017	Southern	Grant Community Library Service	Programme 3	8,760	-
			Western	Grant Equitable share	Programme 3	-	1,000
			Northern	Equitable share	Programme 3	-	1,000
			Central	Equitable share	Programme 3	-	500
						241,754	222,383
						4,076	-
						245,830	2,500 224,883

Adjusted Estimates of Capital Expenditure

VOTE 15

DEPARTMENT OF INFRASTRUCTURE DEVELOPMENT

Infrastructure to be appropriated by Vote

Responsible MEC

Administering department

Accounting officer

R264 407 000

MEC for Infrastructure Development
Department of Infrastructure Development

Head of Department

Table 1: Summary of Infrastructure Allocation

	2015/16 Financial year						
Category	Main Appropriation	Adjusted Appropriation	Decrease	Increase			
	R′000	R′000	R′000	R′000			
New or Replaced Infrastructure Asset	131,920	148,231	-	16,311			
Upgrade and Additions	-	-	-	-			
Renovations & Rehabilitation	93,366	68,937	(24,429)	-			
Maintenance and Repairs	18,800	38,034	-	19,234			
EPWP	9,205	9,205	-	-			
Total	253,291	264,407	(24,429)	35,545			

1. STRATEGIC OVERVIEW OF INFRASTRUCTURE PROGRAMME

Strategic overview

To manage the delivery of infrastructure , maintenance , property and job creation opportunities for Gauteng Province

Legislative mandate

Core legislation that regulates the department's activities includes the following:

- Skills Development Act, 97 of 1998;
- Occupational Health and Safety Act, 181 of 1993;
- Standards Act, 29 of 1993 and in particular the associated National Building Regulations;
- Architectural Profession Act, 44 of 2000;
- Construction Industry Development Board, 38 of 2000;
- Engineering Profession Act, 46 of 2000;
- Landscape Architectural Profession Act, 45 of 2000;
- Project and Construction Management Professions Act, 48 of 2000;
- Property Valuers Profession Act, 47 of 2000; and
- Quantity Surveyors Profession Act, 49 of 2000.

2. REVIEW OF THE 2015/16FINANCIAL YEAR

2.1 Success Highlights

In 2015/16 financial year, the department managed to carry out its numerous key priorities in its endeavour to align itself with the provincial Transformation Modernization and Industrialisation (TMR) Programme.

In its quest to implement the technology in the province, the Department invested on various Green methodologies in schools. The following green initiatives were incorporated on the Doorknob Primary School during the quarter.

Roof insulation, a single layer of 'Alucushion' was placed directly under the roof sheeting and a 100mm layer of insulation lay on top of the battens supporting the ceiling. Glazing, All glazing is 6,38mm laminated safety glass which has tripled the insulating value. It is also shatterproof and therefore much safer. Lighting, all lights were installed in accordance with Eskom's energy saving policy by installing T5 lights which uses about half the power of the old standard fluorescent lights. Perimeter night security lighting uses energy efficient light bulbs.

Light Switching, thelights are controlled with a movement sensitive proximity switches attached to the ceiling of all rooms and classrooms so that when people leave the room the lights switch off automatically. An over-ride switch was provided to be able to switch off the lights if required. Perimeter lighting is switched using day night sensors. Solar Water Heating, All hot water requirements for showers and basins are powered by solar direct geysers supplied by Kwikhot. Circulation pumps to these geysers are powered by Photo Voltaic (PV) solar panels mounted next to the geyser solar panels. The geysers are not connected to the Electrical system. All piping is lagged and pipe runs are limited.

Solar Photo Voltaic' On-Grid' tie power system, solar farm 55m x 15m was constructed alongside the sports field in a position central to all the school buildings. Eskom supplied a pole mounted 100KVA transformer near the main entrance of the school. A cable from this transformer will run to a kiosk adjacent to the solar farm. Both the PV Solar farm and Eskom Power are connected to this Kiosk. During the day the PV solar farm will power the school and when it is cloudy or dark the Eskom power will switch on automatically. There are no moving parts and the only maintenance required is the occasional washing down of the solar panels. The solar farm was be fenced off and gated for safety and to prevent vandalism. Picture below shows the solar farm.

Mechanical VentilationAll mechanical ventilation and HVAC have been eliminated from this contract. All rooms and roof spaces are naturally ventilated. Rainwater Harvesting System, rainwater harvesting system was installed. This system saves to reduce the usage of Council water by the Schools during irrigation of the lawn. They system harvest rainwater and stores it in a dam. There is also a borehole on site. And finally Planting Lawn and Trees, Lawn and tress have been planted on the school yard.

2.2 Mid-Year performance of the portfolio

Overview per Development Corridor

Central / Western developmental corridor

In 2015/16 financial year, the Department continues to radically transform the spaces people live in by connecting and integrating places of work and human settlements. Radical steps will be taken to transform the spatial configuration and landscape of Gauteng province through better and coordinated land use management and spatial development. The Gauteng Department of Infrastructure Development (GDID) work with municipalities and state-owned enterprises to ensure that a new built environment and inclusive spatial landscape emerges across the Gauteng city-region.

In the finalization of the kopanong precinct PPP agreement, feedback is still pending from National Treasury on the conditional TA approval. The transaction advisor appointment was finalized so as to upgrade the preliminary feasibility study for TA I endorsement and approval.

Across various Corridors

Government Immovable Asset Management Act (GIAMA)

The Immovable Asset Register is on track as there has been an identification of all GPG-owned and deemed-GPG properties verified and accounted for. The new Market-Related Rental standard lease templates has been drafted and finalized for residential leases. There has been over 50% budget on rates and taxes spent. Success has also been seen in the reduction of accruals for approximately R150 million.

In conformingto the mandatory requirements of National Treasury, the Department has a custodian for all Gauteng Provincial Government properties recorded 7 166 immovable assets in the asset register. Furthermore, 3 295 improvements were recorded and maintained in the asset register.

Expanded Public Works Programme (EPWP)

In terms of work opportunities created, the Department has created 3 590 jobs that are linked to NYS and Zivuseni Reloaded programmes. A total of 6500 participants were recruited and some are leaving programme for permanent positions. These are jobs directly within the control of the Department.

Table 2: Budget per Development Corridor

	2015/16 Financial year							
Development Corridor	Main Appropriation	Adjusted Appropriation	Decrease	Increase				
	R′000	R′000	R′000	R′000				
Central Development	117,366	99,740	(17,626)	-				
Eastern Development	15,500	49,361	-	33,861				
Northern Development	103,420	85,631	(17,789)	-				
Southern Development	300	2,339	-	2,039				
Western Development	6,000	12,750	-	6,750				
Across Various Corridors	10,705	14,586	-	3,881				
Total	253,291	264,407	(35,415)	46,531				

2.3 Performance per corridor

Central Development Corridor:

In 2015/16 financial year, a budget of R117 million is allocated towards the central development corridor, this has been adjusted downwards to R99.7 million. This is due to the reduction of the budget that was allocated to the Planning House. The project has delayed due to the department struggling to find land where the Planning House will be constructed.

This budget also includes an amount of R93.4 million that was allocated to the Precinct buildings rehabilitation, but was reduced to R73.4 million due to some of the projects being completed in the prior financial year and only the portion of the final account was adjusted for during the adjustment budget process. An amount of R13.5 million was allocated to Maintenance inclusive of the Precinct Maintenance. This amount was increased to R26 million due to the state of the buildings and the work that is still required to be performed to bring the buildings to the better state.

Table 3: Central Development Corridor

	2015/16 Financial year						
Category	Main Appropriation	Adjusted Appropriation	Decrease	Increase			
	R′000	R′000	R′000	R′000			
Maintenance and Repairs	13,500	26,753	-	13,253			
New or Replaced Infrastructure Asset	10,500	4,050	(6,450)	-			
Renovations & Rehabilitation	93,366	68,937	(24,429)	-			
Total	117,366	99,740	(30,879)	13,253			

Eastern Development Corridor:

In 2015/16 financial year, a budget of R15.5 million was allocated towards the Eastern development corridor, this has been adjusted upwards to R49.4 million to fund the demolition of the Old Natalspruit hospital and the fencing project. The fencing project was awarded in September 2015, and the demolition couldn't be awarded due to availability of cash.

Table 3: Eastern Development Corridor

	2015/16 Financial year						
Category	Main Appropriation	Adjusted Appropriation	Decrease	Increase R'000			
	R′000	R′000	R′000				
Maintenance and Repairs	500	500	-	-			
New or Replaced Infrastructure Asset	15,000	48,861	-	33,861			
Renovations & Rehabilitation	-	-	-	-			
Total	15,500	49,361	-	33,861			

Northern Development Corridor:

In 2015/16 financial year, a budget of R103.4 million was allocated towards the Northern development corridor; this has been adjusted downwards to R85.6 million. This is due to extension of time on the Women's Living Monument. The project was allocated R94 million which was inclusive of the phase 1 final account. The final account for phase 1 is still outstanding because the contract has 12 months until submission. The phase 2 of the project was reduced by R30 million due to the extension of time. The project will be completed during the 2016/17 financial year together with the Heritage assets.

Table 3: Northern Development Corridor

	2015/16 Financial year						
Category	Main Appropriation	Adjusted Appropriation	Decrease	Increase			
	R′000	R′000	R′000	R′000			
Maintenance and Repairs	3,000	3,061	-	61			
New or Replaced Infrastructure Asset	100,420	82,570	(17,850)	-			
Renovations & Rehabilitation	-	-	-	-			
Upgrade and Additions	-	-	-	-			
Total	103,420	85,631	(17,850)	61			

Projects Spanning Across Various Corridor:

In 2015/16 financial year, a budget of R10.7 million was allocated towards the various development corridors, this has been adjusted upwards to R14.6 million in order to fund the maintenance of other GPG buildings/heritage sites and state houses. The department is working together with communities to try and negotiate terms so that Market Related Rentals (MRR) could be implemented, to maximise on revenue collection. The state houses have dilapidated and it is hard to charge even the minimum rental. More funding should be allocated on this project to improve the state of the houses.

Table 3: Projects Spanning Across VariousDevelopment Corridor

	2015/16 Financial year						
Category	Main Adjusted Appropriation Appropriation		Decrease	Increase			
	R′000	R′000	R′000	R′000			
Maintenance and Repairs	10,705	14,586	-	3,881			
New or Replaced Infrastructure Asset	-	-	•	-			
Renovations & Rehabilitation	-	-	-	-			
Upgrade and Additions	-	-	-	-			
Total	10,705	14,586	-	3,881			

Western Development Corridor:

In 2015/16 financial year, a budget of R6 million is allocated towards the Western development corridor, this has been adjusted upwards to R12.7 million. The Kagiso project was constructed by Gautrain but has been transferred to DID for completion and the funding to the effect has been transferred to the department as well. During the month of October an amount of R9 million has been paid through DID for the construction part, and Gautrain has transferred to date an amount of R15 million to DID to fund construction.

Table 3: Western Development Corridor

	2015/16 Financial year						
Category	Main Adjusted Appropriation Appropriation		Decrease	Increase			
	R′000	R′000	R′000	R′000			
Maintenance and Repairs	-	-	-	-			
New or Replaced Infrastructure Asset	6,000	12,750	-	6,750			
Renovations & Rehabilitation	-	-	-	-			
Upgrade and Additions	-	-	-	-			
Total	6,000	12,750	-	6,750			

Southern Development Corridor:

In 2015/16 financial year, a budget of R300 000was allocated towards the southern development corridor; this has been adjusted upwards to R2.3 million to fund the Vaaldam. Fencing was installed in the prior years and was paid for in the current financial year and more work will be done in order to maximise the on revenue generation.

Table 3: Southern Development Corridor

	2015/16 Financial year						
Category	Main Appropriation	Adjusted Appropriation	Decrease	Increase			
	R′000	R′000	R′000	R'000			
Maintenance and Repairs	300	2,339	-	2,039			
New or Replaced Infrastructure Asset	-	-	-	-			
Renovations & Rehabilitation	-	-	-	-			
Upgrade and Additions	-	-	-	-			
Total	300	2,339	-	2,039			

PICTURES

Women's Living Monument



Kagiso Memorial



Energy Efficiency Retrofits

Gas Supply to Facilities



Roof-top Solar



Project Classification	Project name	Project description/ type	GIS	GS	Project status	Implementing
•	-	of structure	Co-ordinates	Co-ordinates	-	Department / Agent
			(Latitude)	(Longitude)		
New Construction	June'16 Heritage : New	Construction of a Heritage	-27.207	28.043	Construction	Infrastructure Development
New Construction	Boipatong Heritage: New	Construction of a Heritage	-27.207	28.043	Construction	Infrastructure Development
New Construction	Kagiso Heritage: New	Construction of a Heritage			Construction	Infrastructure Development
New Construction	Sokhulumi Multi -purpose centre	Completion contract			Construction	Infrastructure Development
New Construction	Women Living Heritage Monument	Construction of substructure			Construction	Infrastructure Development
	phase 1					
New Construction	Women Living Heritage Monument	Construction of a new facility			Construction	Infrastructure Development
	phase 2					
New Construction	Sinaba	Final account			Final Account	Infrastructure Development
New Construction	HM Pitjie	construction			Final Account	New infrastructure assets
New Construction	Old Natal Spruit - Fencing	Fencing of the facilities			Construction	Infrastructure Development
New Construction	Old Natal Spruit - Rehabilitation/	Demolution or Rehabilitation			Construction	Infrastructure Development
	Demolition					
New Construction	Planning House	Construction of a new facility	-27.207	28.043	Construction	Infrastructure Development
Total for New Construction						
Refurbishment and rehabilitation	78 Fox Street	Replace HVAC	-27.207	28.043	Construction	Infrastructure Development
Refurbishment and rehabilitation	78 Fox Street	Replace Smoke Detector	-27.207	28.043	Completed	Infrastructure Development
Refurbishment and rehabilitation	78 Fox Street	Electrical Compliance	-27.207	28.043	new project	Infrastructure Development
Refurbishment and rehabilitation	78 Fox Street	Plumbing	-27.207	28.043	Design	Infrastructure Development
Refurbishment and rehabilitation	75 Fox Street	Replacement of Lifts	-27.207	28.043	Final stage	Infrastructure Development
Refurbishment and rehabilitation	75 Fox Street	Replacement of chillers	-27.207	28.043	Tender	Infrastructure Development
Refurbishment and rehabilitation	Corner House	Replacement of 6 Lifts	-27.207	28.043	Construction	Infrastructure Development
Refurbishment and rehabilitation	Corner House	Replace Fire Panel and Detectors	-27.207	28.043	Construction	Infrastructure Development
Refurbishment and rehabilitation	Corner House (63 Fox Street)	Replace HVAC	-27.207	28.043	Construction	Infrastructure Development
Refurbishment and rehabilitation	Sage Life Building	Replace HVAC	-27.207	28.043	Tender	Infrastructure Development
Refurbishment and rehabilitation	Sage Life Building	Waterproofing Basement	-27.207	28.043	Tender	Infrastructure Development
Refurbishment and rehabilitation	Thusanong Building & Peoples bank	Replacement of 3 Lifts	-27.207	28.043	Construction	Infrastructure Development
Refurbishment and rehabilitation	Bank of Lisbon	HVAC/chillers Upgrade	-27.207	28.043	Awarded	Infrastructure Development
Refurbishment and rehabilitation	30 Simmonds Street	HVAC Upgrade	-27.207	28.043	Re-Tender	Infrastructure Development
Total for Rehabilitation and	Refurbishment					
Precinct Maintenance	30 Simmonds Street	Maintenance	-27.207	28.043	Construction	Infrastructure Development
Precinct Maintenance	78 Fox Street	Maintenance	-27.207	28.043	Construction	Infrastructure Development
Precinct Maintenance	ABSA Building	Maintenance	-27.207	28.043	Construction	Infrastructure Development
Precinct Maintenance	Bank of Lisbon	Maintenance	-27.207	28.043	Construction	Infrastructure Development
Precinct Maintenance	Corner House	Maintenance	-27.207	28.043	Construction	Infrastructure Development
Precinct Maintenance	Imbumba House	Maintenance	-27.207	28.043	Construction	Infrastructure Development
Precinct Maintenance	Motlotlo Extention	Maintenance	-27.207	28.043	Construction	Infrastructure Development
Precinct Maintenance	Peoples Bank	Maintenance	-27.207	28.043	Construction	Infrastructure Development
Precinct Maintenance	Sage Life Building	Maintenance	-27.207	28.043	Construction	Infrastructure Development
Precinct Maintenance	Thusanong Building	Maintenance	-27.207	28.043	Construction	Infrastructure Development
Precinct Maintenance	18 Rissik Street	Maintenance	-27.207	28.043	Construction	Infrastructure Development
Precinct Maintenance	11 Diagonal	Maintenance	-27.207	28.043	Construction	Infrastructure Development
DID Maintenance	Eccleston Dr Bryanston	Maintenance	-26.069	28.016	Construction	Infrastructure Development
DID Maintenance	Vaaldam	Maintenance	-26.671	27.960	Construction	Infrastructure Development
DID Maintenance	GPG Buildings and heritage sites in GPG	Maintenance	N/A	N/A	Construction	Infrastructure Development
DID Maintenance	Roodeplaat Dam	Maintenance	-25.633	28.354	Construction	Infrastructure Development
DID Maintenance	Cleaning of Vacant Stands	Maintenance	N/A	N/A	Construction	Infrastructure Development
DID Maintenance	State Houses	Maintenance	N/A	N/A	Construction	Infrastructure Development
DID Maintenance	Emoyeni	Maintenance	-26.178	28.042	Construction	Infrastructure Development
Regional Office Maintenance	Westhoven Regional Office	Maintenance	-27.207	28.043	Construction	Infrastructure Development
Regional Office Maintenance	Tulisa Park Regional Office	Maintenance	-26.251	28.178	Construction	Infrastructure Development
Regional Office Maintenance	Soweto Regional Office	Maintenance	-27.207	28.043	Construction	Infrastructure Development
Regional Office Maintenance	Pretoria Regional Office	Maintenance	-25.741	28.188	Construction	Infrastructure Development
			l			1
•	Garankuwa Reaional Office	Maintenance	1-25./41	28.188	Construction	Intrastructure Develonment
Regional Office Maintenance Regional Office Maintenance	Garankuwa Regional Office Springs Regional Office	Maintenance Maintenance	-25.741 -26.251	28.188	Construction Construction	Infrastructure Development Infrastructure Development

Total for Rehabilitation and Refurbishment

EPWP

Total for Maintenance

Total for Infrastructure Development Budget

Final Accounts Final Accounts 40,000 32,010	11 November 2010 05 November 2012	16 June, 2014	Corridor Central	Equitable Share	Dragramma 2	Main Appropriation	Budget Adjustment
Final Accounts 40,000 32,010			Central	Fauitable Share	Drogramma 2		1.750
40,000 32,010	05 November 2012			Lyonabic Share	Programme 2	- 1	1,750
32,010		04 October, 2014	Central	Equitable Share	Programme 2	-	2,300
32,010	05 March 2014	05 March, 2015	Westhern	Equitable Share	Programme 2	6,000	12,750
	11 June 2011	30 August, 2015	Northern	Equitable Share	Programme 2	6,420	21,420
57,000	01 April 2015	31 March, 2016	Northern	Equitable Share	Programme 2	4,000	-
180,000	15 April 2014	17 July, 2015	Northern	Equitable Share	Programme 2	90,000	60,000
0	15 April 2014	Other fixed structures	Eastern	Equitable Share	23 July, 2010	-	2,612
Incomplete	01 November 2011	Incomplete	Northern	Equitable Share	incomplete	-	1,150
6,043	01 April 2015	31 May, 2015	Eastern	Equitable Share	Programme 2	5,000	6,042
45,000	01 April 2015	2016/06/31	Eastern	Equitable Share	Programme 2	10,000	40,207
	01 April 2015	31 March, 2018	Central	Equitable Share	Programme 2	10,500	-
		•				131,920	148,231
53,533	01 September 2013	31 March, 2016	Central	Equitable Share	Programme 2	18,231	9,231
5,882	01 September 2013	01 September, 2016	Central	Equitable Share	Programme 2	500	
20,000	01 September 2013	30 September, 2016	Central	Equitable Share	Programme 2	2,000	500
6,954	01 April 2015	31 March, 2016	Central	Equitable Share	Programme 2	1,000	500
16,500	01 April 2014	30 June, 2015	Central	Equitable Share	Programme 2	7,000	2,000
33,450	01 April 2015	30 September, 2016	Central	Equitable Share	Programme 2	5,000	1,000
7,154	01 May 2014	30 June, 2015	Central	Equitable Share	Programme 2	4,367	9,417
2,200	01 October 2014	30 September, 2015	Central	Equitable Share	Programme 2	600	2,800
52,503	01 April 2014	31 March, 2016	Central	Equitable Share	Programme 2	43,018	31,250
23,000	01 April 2015	30 September, 2016	Central	Equitable Share	Programme 2	3,000	01,230
1,650	01 April 2015	30 September, 2015	Central	Equitable Share	Programme 2	1,650	_
7900	01 October 2014	31 March, 2016	Central	Equitable Share	Programme 2	1,030	7,200
52,000	01 October 2014 01 April 2015	30 June, 2017	Central	Equitable Share	Programme 2	3,000	1,000
25,000	01 April 2015	30 September, 2016	Central	Equitable Share	Programme 2	4,000	4,039
23,000	UT April 2013	30 September, 2016	Celliui	Equitable Stidle	1 Togramme 2	93,366	68,937
1,704	01 April 2015	04 April, 2016	Central	Equitable Share	Programme 2	1,000	1,198
618	01 April 2015	04 April, 2016	Central	Equitable Share	Programme 2	1,000	1,170
				· .	Programme 2	1,000	1 000
2,109	01 April 2015	04 April, 2016	Central	Equitable Share	Programme 2	1,000	1,000
3,710	01 April 2015	04 April, 2016	Central	Equitable Share		1,000	7,005
3,972	01 April 2015	04 April, 2016	Central	Equitable Share	Programme 2	1,000	5,292
374	01 April 2015	04 April, 2016	Central	Equitable Share	Programme 2	1,000	1,513
296	01 April 2015	04 April, 2016	Central	Equitable Share	Programme 2	1,000	3,020
3,030	01 April 2015	04 April, 2016	Central	Equitable Share	Programme 2	1,000	1,000
651	01 April 2015	04 April, 2016	Central	Equitable Share	Programme 2	1,000	1,225
300	01 April 2015	04 April, 2016	Central	Equitable Share	Programme 2	1,000	1,000
1,000	01 April 2015	04 April, 2016	Central	Equitable Share	Programme 2	1,000	1,000
	01 April 2015	04 April, 2016	Central	Equitable Share	Programme 2	1,000	1,000
1,719	01 April 2015	04 April, 2016	Central	Equitable Share	Programme 2	500	500
0	01 April 2015	04 April, 2016	Southern	Equitable Share	Programme 2	300	2,339
153	01 April 2015	04 April, 2016	Various	Equitable Share	Programme 2	500	2,300
384	01 April 2015	04 April, 2016	Northern	Equitable Share	Programme 2	1,000	1,000
95	01 April 2015	04 April, 2016	Northern	Equitable Share	Programme 2	1,000	1,000
714	01 April 2015	04 April, 2016	Various	Equitable Share	Programme 2	1,000	3,081
6	01 April 2015	04 April, 2016	Central	Equitable Share	Programme 2	500	500
141	01 April 2015	04 April, 2016	Central	Equitable Share	Programme 2	500	500
192	01 April 2015	04 April, 2016	Central	Equitable Share	Programme 2	500	500
84	01 April 2015	04 April, 2016	Central	Equitable Share	Programme 2	500	500
1,269	01 April 2015	04 April, 2016	Northern	Equitable Share	Programme 2	500	561
784	01 April 2015	04 April, 2016	Northern	Equitable Share	Programme 2	500	500
88	01 April 2015	04 April, 2016	Eastern	Equitable Share	Programme 2	500	500
00			1		<u> </u>	131,920	148,231
00						1	.,
						93.366	68,937
						93,366 9,205	68,937 9,205

Adjusted Estimates of Capital Expenditure

PR365/2015

ISBN: 978-0-621-44135-2

